

2015 Sun Devil Baseba



Five -Time NCAA Champions (1965, 1967, 1969, 1977, 1981)

ASU Media Relations (O) 480-965-6594 (C) 503-341-7677

Baseball Contact: Thomas Lenneberg E-Mail: Thomas.Lenneberg@asu.edu Website: www.TheSunDevils.com

2015 Record 33-19 **Home Record:** 25-11 Away/Neutral Record: 8-8 17-10 Pac-12: **Head Coach:** Tracy Smith (1st Season)

2015 Schedule & Results

DATE	ODDONENT	ECHIT/TIME
DATE Ed. 12	OPPONENT R	ESULT/TIME
Feb. 13	#5 Oklahoma State	W, 4-3 (10)
Feb. 14	#5 Oklahoma State	W, 5-3
Feb. 15	#5 Oklahoma State	L, 8-9
Feb. 18	Oklahoma	W, 7-4
Feb. 20	#1 TCU	L, 0-3
Feb. 21	#1 TCU	W, 7-6 L, 2-3
Feb. 22	#1 TCU	L, 2-3
Feb. 26	Cal State Bakersfield^	W, 5-4
Feb. 27	Cal State Bakersfield^ (1)	L, 4-7
Feb. 27	Purdue^ (2)	W, 15-5
Feb. 28	Gonzaga^	W, 5-2
March 3	at Arizona Diamondbacks	
	Salt River Fields at Talking	
March 6	Long Beach State	W, 6-4
March 7	Long Beach State	L, 2-4
March 8	Long Beach State	W, 9-3
March 11	UNĽV	W, 5-4
March 13	#24 Oregon State*	L, 0-1
March 14	#24 Oregon State*+	W, 4-3
March 15	#24 Oregon State*+	W, 7-4
March 18	New Mexico	W, 4-3
March 20	at #15 Oregon*	W, 7-6 (10)
March 21	at #15 Oregon*	W, 2-1
March. 22	at #15 Oregon*	L, 1-5
March 27	Stanford*	W, 7-6
March 28	Stanford*	W, 6-3
March 29	Stanford*	W, 14-6
March 31	New Mexico State	W, 7-3
April 2	at Utah*+	W, 5-3 (12)
April 3	at Utah*+	L, 5-6
April 4	at Utah*+	W, 6-5 (10)
April 7	at UNLV	L, 6-7
April 11	#24 Arizona*#	W, 5-4
April 12	#24 Arizona*+	W, 13-7
April 13	Arizona*+	L, 2-7
April 17	at Washington*+	L, 7-9
April 18	at Washington*+	W, 4-3
April 19	at Washington*+	W, 6-5 (10)
April 22	at Arizona+	W, 6-5
April 24	Tennessee Tech	W, 6-3
April 25	Tennessee Tech	L, 4-7
April 26	Tennessee Tech	W, 16-4
April 28	at Arizona+	L, 6-17
May 1	at #13 Cal*	W, 5-3
May 2	at #13 Cal*	L, 4-5
May 3	at #13 Cal*	L, 6-8
May 8	#2 UCLA*	L, 0-9
May 9	#2 UCLA*	L, 0-9 L 5 11 (17)
May 10	#2 UCLA*	L, 5-11 (17) W, 2-1
May 12	at New Mexico	L, 6-9
May 14	Washington State*+	W, 5-0
May 15	Washington State*+	L, 0-1 (10)
		W 65 (11)
May 16	Washington State*+	W, 6-5 (11)
May 19 May 22	Abilene Christian at USC*+	W, 4-1 7 PM
Mov 22		
May 23	at USC*+	4 PM
May 24	at USC*+	3 PM

*Pac-12 Game; ^ - 2015 Phoenix Muni Classic

+ - Televised on Pac-12 Networks; # - Televised on ESPNU

In The Polls

RPI: 32 Collegiate Baseball: 12 Baseball America: 16 D1Baseball.com: 17 USA Today/Coaches: 19 NCBWA: 22

May 22-24

Friday, May 22 - 7 p.m. (PT)

No. 12 ASU at No. 17 USC, Dedeaux Field

Saturday, May 23 - 4 p.m. (PT) No. 12 ASU at No. 17 USC. Dedeaux Field

Sunday, May 24 - 3 p.m. (PT)

No. 12 ASU at No. 17 USC, Dedeaux Field

Interact

Watch:

Pac-12 Networks

NBC Sports Radio AM 1060

Stats:

www.usctrojans.com

No. 12 Arizona State (33-19, 17-10) at No. 17 USC (35-18, 16-11)

Against The Troians

ASU leads the all-time series against the Trojans, 104-98, and is 11-4 in series' against USC with three sweeps since 2000. The Devils have won the past three meetings between the two teams, including 2-1 series win in LA April 12-14, 2013.

Rotational Changes

The team's weekend pitching rotation has been altered for the third time this season:

It was first changed prior to Long Beach State series March 6-8 - junior LHP Brett Lilek, the team's Friday night starter for 12 games in 2014 and through the first three weekends of 2015, was moved to the back of the rotation as the team's Sunday starter, a role he held for three weeks in 2014 before replacing RHP Ryan Burr as the team's Friday night starter prior to Tennessee series March 7-9, 2014. Sophomore RHP Seth Martinez, who made seven midweek starts in 2014 and two in 2015, was moved to the Friday night starter role.

It was changed for the second time prior to Washington State series May 14-16. junior LHP Ryan Kellogg, the team's Saturday starter for the past three seasons (44 starts), made his first start at the front-end of the rotation. Lilek moved to the Saturday role for the first time in his career, and Martinez moved back to Sunday,

It was changed for the third time prior to USC series May 22-24 - the team moved back to its original rotation, with Lilek on Friday, Kellogg on Saturday and Martinez on Sunday.

ASU used four pitchers in the Friday night role in six seasons between 2008 and 2013 with Mike Leake ('08, '09), Seth Blair ('10), Brady Rodgers ('11, '12) and Trevor Williams ('13). In the past two seasons the Devils have used four different pitchers (Burr, Lilek, Martinez and Kellogg) and have switched midseason in both '14 and '15.

Righting A Defensive Wrong

The Sun Devils are on pace to have their best defensive numbers since 2010 as they are currently fifth in the Pac-12 in both fielding percentage at .973 and errors with 56. ASU has ranked at or near the bottom of the conference in both errors and fielding percentage in each of the past four seasons:

Ranked 11th in the Pac-12 in both errors and fielding percentage in 2014 (76 errors)

Ranked 9th in fielding percentage and 10th in errors and in 2013 (80 errors)

Ranked 9th in Pac-12 in fielding percentage and 8th in errors in 2012 (74 errors)

Ranked 8th in Pac-12 in fielding percentage and 10th in errors in 2011 (70 errors)

Projected Pitchers

FRI	Pitcher	W-L	APF	o GS	ERA	IP	so	BB
	ASU - LHP Brett Lilek	4-2	14	14	3.10	72.2	62	33
	USC - RHP Kyle Davis	3-1	18	3	3.72	38.2	37	13
C								
SAT	<u>Pitcher</u>	<u>W-L</u>	<u>APF</u>	<u> </u>	<u>ERA</u>	<u> </u>	<u> SO</u>	<u>BB</u>
	ASU - LHP Ryan Kellogg	8-1	14	14	3.45	101.2	78	17
	USC - LHP Kyle Twomey	7-2	14	14	2.77	81.1	63	31
SUN	<u>Pitcher</u>	W-L	_APF	<u>'GS</u>	<u>ERA</u>	<u> </u>	<u>SO</u>	<u>BB</u>
SUL	ASU - RHP Seth Martinez	2-1	14	13	3.79	71.1	54	23
	USC - RHP Mitch Hart	7-3	14	13	3.58	78.0	48	36

Join the conversation all season #PHXMuni

Twitter: @ASU Baseball | Facebook: Sun Devil Baseball | Instagram: ASU Baseball

Five -Time NCAA Champions (1965, 1967, 1969, 1977, 1981) 🖞 22 College World Series Appearances 🖞 21 Conference Championships

14 National Players of the Year 🖞 8 College Baseball Hall of Fame Members

400 Major League Baseball Draft Picks 🔰 102 Major Leaguers 🖞 49 Major League Baseball First-Round Draft Picks

Head Coach Tracy <u>Smith</u>

Tracy Smith was hired as the fifth head baseball coach in program history on June 24, 2014.

Smith earned National Coach of the Year honors and was a unanimous choice for Big Ten Coach of the Year after he led IU to the school's only College World Series appearance in 2013. The following season in 2014, Smith led the Hoosiers to the No. 4 national seed in the NCAA Tournament, the first national seed in Big Ten baseball

He tallied more than 40 wins in each of the past two seasons at IU and led the Hoosiers to consecutive Big Ten Conference Championships for the first time in school history. IU won the Big Ten regular season and B1G Tournament title in 2013, marking the school's first regular season conference championship since 1949 and the first outright crown since 1932, and advanced to the 2013 College World Series, which ended the Big Ten's 29-year CWS absence.

Smith has established a reputation of evaluating and developing talent as more than 40 student-athletes since 2000 improved their stock in the Major League Baseball Draft under Smith's tutelage, including four who became first-round draft picks after going undrafted

out of high school.

In 18 total years as a head coach, Smith has seen 54 of his players selected in the MLB Draft, including 22 in the first 10 rounds. He has mentored 24 Major League the second of Baseball draft picks over the past six seasons, including the fourth overall pick in the 2014 Major League Baseball June Amateur Draft (Kyle Schwarber) and three first-round selections in the 2009 MLB June Draft (Eric Arnett, Josh Phegley, Matt Bashore).

In nine years at the helm of Miami (Ohio) baseball program, Smith compiled eight straight 30-win seasons, two NCAA Regional appearances and advanced to the Mid-American Conference Tournament finals six times.

He began his coaching career as head coach at Miami University-Middletown in 1990, served as an assistant coach at Miami (Ohio) from 1993-94 and was the pitching coach at IU from 1995-96.

A four-year letterwinner at Miami (Ohio), Smith was a pitcher and an infielder for the RedHawks, and played three minor league seasons in the Chicago Cubs organization.

Smith's Numbers

Div. I Record (years)	637-476-1 (19)
Record at ASU (years)	33-19 (1)

ASU Coaching Staff

Asst. Coach/Recruiting Coord	Ben Greenspan
Asst. Coach/Pitching Coach	Brandon Higelin
Asst. Coach	Fred Nori

2015 Pac-12 Standings							
Pac-12 Overall							
School	W-L	W-L					
UCLA	21-6	41-12					
Oregon St.	17-9-1	36-15-1					
Arizona St.	17-10	33-19					
California	17-10	33-17					
USC	16-11	35-18					
Oregon	14-13	35-22					
Washington	11-16	26-25					
Arizona	12-18	28-23					
Washington St.	10-17	28-25					
Utah	7-19-1	16-33-1					
Stanford	7-20	22-31					

NCAA Rankings

- ASU's pitching staff ranks 32nd in strikeouts per nine innings at 8.3
- Ryan Burr ranks 13th in saves with 13 and 29th in appearances with 29

Pac-12 Rankings

- Ryan Burr is T1st in saves with 13, tied for 2nd in wins with eight, tied for 7th in appearances with 29 and 7th in strikeouts with 68
- Trever Allen is T6th in doubles with 15 and 9th in batting average at .332
- Colby Woodmansee is T4th in doubles with 16, 9th in RBI with 38 and 9th in hits with 66
- Johnny Sewald is 1st in stolen bases with 20, 3rd in on-base percentage at .441, 7th in runs scored with 43, T5th in walks with 30
- Ryan Kellogg is 3rd in innings pitched with 101.2, tied for 2nd in wins with eight, and 4th in strikeouts with 78
- Brian Serven is 4th in runners caught stealing with 16

Comeback Devils

ASU has six wins this season when trailing after six innings, including a pair of wins over Oregon State, one over Oklahoma State, one over Oklahoma, one over Stanford and one over Utah. ASU has also overcome early deficits of at least three runs (within first three innings) six times (vs Oklahoma, vs TCU, vs Purdue, vs Oregon State, at Oregon, at Arizona.) Conversely, ASU is 25-6 when leading after six innings, including 24-2 when leading through eight innings.

Free (And Close) Baseball

The Sun Devils are 6-2 in extra-innings games and have six walk-off wins this season, and have gone 16-7 in one-run games this season, including 10-4 in Pac-12 play. In addition, they have driven in the gamewinning run in the 8th inning or later 14 times, and all but 14 of ASU's games have been decided by three runs or less. ASU went 4-3 in seven extra-innings games and 7-9 in 16 one-run games in 2014.

Two-Out Rally Towels

In seven games this season the Devils have used a two-out rally in an inning to either break a tie or overcome a deficit. In addition, they have driven the game-winning run with two outs seven times Vs Oklahoma, 2/18 - Scored four runs with two outs in the seventh inning to overcome a 4-2 deficit Vs Purdue, 2/28 - Scored five runs with two outs in the fifth inning to break open a 5-5 tie Vs UNLV, 3/11 - Scored four runs with two outs in the fifth inning to overcome a 3-1 deficit At Oregon, 3/20 - Scored three runs with two outs in the fifth inning to overcome a 4-1 deficit Vs Stanford, 3/27 - Scored two runs with two outs in the ninth inning to overcome a 6-5 deficit At Utah, 4/4 - Scored two runs with two outs in the ninth inning to erase a 5-3 deficit, won in 10 innings At Washington, 4/18 - Scored one run with two outs in the seventh inning to break a 3-3 tie

May Offensive Surges

Center fielder Johnny Sewald and right fielder Trever Allen have paced the Devils offense during the month of May. Sewald is hitting .432 (19-for-44), the only Sun Devil hitting above .333, and has a teambest four extra-base hits (four doubles). He is tied with Allen for the team lead with eight RBI during the month and has scored eight runs. Allen is hitting .333 (14-for-42) with three extra-base hits, including two home runs, and leads the team with 10 runs scored.

Hitting Trends

Through the first 10 games of the season, the Devils hit over .300 just twice. In their second 10-game set of the season, they hit over .300 in all 10 games. In their third 10-game set, they hit over .300 just twice. In their fourth 10-game set, they hit .300 nine times. They hit .300 in the next six games, but are under .300 the past six.

#OccupyPHXMuni

ASU ranks 13th in total attendance and is the only school west of Texas to draw more than 100,000 fans this season. The Devils rank 18th in average attendance with 3.082 fans per game. ASU's 107,010 fans are the program's most since 2010 and ranks as the fourth-highest regular-season attendance since 1988.

Ranked Wins

The Sun Devils have 11 wins over ranked opponents this season. They went 2-1 against then-No. 5 Oklahoma State on opening weekend and followed that up with a 1-2 record against then-No. 1 TCU, a 2-1 record against then-No. 24 Oregon State, a 2-1 at then-No. 15 Oregon, two wins against then-No. 24 Arizona, and 1-2 at No. 13 Cal, and one win over No. 2 UCLA.

Center fielder Johnny Sewald's 26-game streak of reaching base safely, the Devils' longest streak this season, was broken on May 8. Second baseman Andrew Snow (20) and right fielder Trever Allen (21) each have also reached in 20 consecutive games at one point this season. Allen's 18-game hitting streak was broken on March 29. It marked the longest streak at ASU since Riccio Torrez put together a 26-game streak in 2010. Snow (13-game), third baseman David Greer (13-game) and catcher Brian Serven (10game) have each put together double-digit hitting streaks this season.



Projected Lineup:

C- Serven

1B- Bielek

2B-Snow

SS- Woodmansee

3B- Greer

LF- Peevyhouse

CF- Sewald

RF- Allen

DH - Committee

Stacking up with the Pac-12

- Batting Avg. 2nd at .294 Slugging Pct. 5th at .406
- On-Base Pct. 6th at .362 Runs Scored - 7th at 283
- Hits 3rd with 533 RBI - 6th with 259
- HR 7th with 25
- Total bases 4th with 737 ERA 8th at 3.95
- Opposing Bat. Avg. 8th at .262
- Batters Struck Out -3rd w/ 444
- Hits Allowed 9th with 477
- Fielding percentage 5th at .973 Errors - T5th with 56

ASU In The Polls:						
Week	BA	CB	WA	D1	USA	
PRE	18	19	21	24	21	
1	18	9	17	17	21	
2	18	9	20	17	21	
3	18	13	21	17	22	
4	16	14	20	12	19	
5	16	11	19	7	17	
6	11	9	16	6	13	
7	11	9	12	6	10	
8	9	8	9	5	9	
9	7	5	5	4	8	
10	7	5	11	5	12	
11	7	6	10	6	10	
12	9	10	16	11	13	
13	16	12	20	17	18	
14	16	12	22	17	19	

BA- Dascoult America CB- Collegiate Baseball WA- National Collegiate Baseball Writers Assoc. DI - DI Baseball.com USA- USA Today Coaches Poll

BA- Baseball America

120 All-Americans

Greer Comes Into His Own...

Sophomore David Greer, who became a regular fixture in the lineup when then-starting third baseman Dalton **DiNatale** was injured March 3, has started the past 41 games, including 37 at third base. He has a hit in 33 of them, and has gone 52-for-157 (.331), including 10 doubles, two triples and a home run, with 24 RBI and 21 runs scored to go along with a .382 on-base percentage and a .439 slugging percentage. He has two game-winning RBI in that span (3/8 vs Long Beach State and 3/15 vs Oregon State), set a career high with three RBI vs LBSU March 8 and vs Arizona April 12, and has set his career high with three hits in five games.

Snow's Impressive Freshman Campaign

Freshman second baseman Andrew Snow is on pace to become the 10th Sun Devil freshman in the past 10 years to finish the season with a .300 or higher batting average (min. 100 at-bats). He would join current teammates RJ Ybarra and Dalton DiNatale, and former greats such as Ike Davis, Brett Wallace and Deven Marrero.

#Woody

Sophomore shortstop Colby Woodmansee leads the team with 21 multi-hit games and 11 multi-RBI games, as well as hits, extra-base hits, RBI and total bases. He has a hit in 43 of ASU's 52 games this season and has reached base in 47 games, and has reached base in 57 of his past 66 games dating back to March 28, 2014, at UCLA. Woodmansee hit a walk-off home run in the 10th inning of the season opener for ASU's first walk-off home run since Joey DeMichele on June 3, 2011 vs. New Mexico (3-run homer in Tempe Regional) and became the first Devil in the past three seasons to hit multiple home runs on opening weekend (Abe Ruiz vs Western Michigan in 2012).

Burr's Box Score Presence

Right-hander Ryan Burr is the only player in the nation with double-digit saves and eight wins, and he is tied for first in the Pac-12 in saves with 13 and tied for second in the conference with eight victories. He has surpassed his career win total this season as he went 3-3 in 2014 and 4-2 in 2013. He is seventh in the conference with 68 strikeouts, and is the only full-time reliever to rank among the top eight in the Pac-12 in strikeouts.

More Burr - A Record Breaking Career

Junior RHP Ryan Burr recorded his 26th career save Feb. 18 in a win over Oklahoma to set the school's career saves record and currently has 37 in his career. Burr also currently ranks fifth in school history with 89 career appearances and is 10 away from the fourth spot, held by Ryan Bradley (1995-97). Burr, who collected 12 saves in each of his past two seasons, has 13 in 2015 and is one away from tying the single-season record. He broke Doug Nurnberg's record, which was set in 1965-67 and was the longest-standing individual career record in school history. Burr also set the freshmen record for single-season saves with 12 in 2013. Burr ranks fourth in both saves and strikeouts per nine innings (12.8) among active NCAA career leaders.

#KelloggShow

Junior LHP Ryan Kellogg is the first Sun Devil to lead the team in wins in consecutive seasons since Ken Jones in 1978-79. Sterling Slaughter (1962-63), Craig Swan (1970-72) and Floyd Bannister (1975-76) also accomplished the feat and Kellogg could join Swan as the only Devils to lead the team in wins in three consecutive seasons. In addition, Kellogg has 11 wins over ranked opponents, including four in 2015, three in 2013 and four in 2014. He has a career record of 27-5, including 19-2 in 27 career Pac-12 starts, and 26 of his 45 career starts have been quality starts. He is just the 12th Sun Devil, and only fourth left-hander, with at least 27 career wins. Kellogg is one of five Sun Devils in the past five seasons to earn repeat First Team All-Conference honors, joining Joey DeMichele (2011-12), Deven Marrero (2011-12), Riccio Torrez (2010-11) and Mitchell Lambson (2009-10). He has not issued a walk in four of his starts this season and 17 career starts. Kellogg tossed his fourth career complete game in a win over Washington State on May 14, 2015, tied for the third most among ASU pitchers since 2008. Kellogg ranks fifth in victories among active NCAA career leaders.

Career innings pitched Craig Swan – 457.2 Kendall Carter – 427.1 Jim Crawford – 399.2 Floyd Bannister – 396.2 Ken Hansen – 391.1 Mike Leake – 390.1	Eddie Bane – 379.1 Jeff Pentland – 356.2 Linty Ingram – 324.1 Ken Jones – 312 Sean Rees – 310.2 Ryan Kellogg – 307.2 Jon Switzer – 303.1	Career starts Kendall Carter – 53 Jim Crawford – 49 Floyd Bannister – 49 Ken Hansen – 49 Mike Leake – 47 Sean Rees – 47	Jeff Roberts - 45 <i>Ryan Kellogg – 44</i>
---	--	---	---

Allen's ASII Career

Redshirt senior outfielder Trever Allen, who had nine home runs in 2013 and five in 2014, was the first Sun Devil to lead the team in home runs in consecutive seasons since Brett Wallace in 2007-08, and just the seventh in program history to do so.

200-hit, 100-RBI,	20-HR Club
Trever Allen	Ken Landr

Jim Austin Oddibe McDowell Alan Bannister Dan McKinley Barry Bonds MIkel Moreno Alvin Davis Dan Rumsey Ike Davis Riccio Torrez Stan Holmes Brett Wallace Bob Horner Clay Westlake Mike Kelly

200 games played

Clay Westlake, 264 (73-76) Dan Rumsey, 240 (86-89) Andrew Beinbrink, 231 (96-99) Jeff Larish, 223, (02-05) Matt Newman, 223 (08-11) Gary Atwell, 220 (70-73) Casey Myers, 219, (98-01) Rick Peters, 215, (74-77)

Alvin Davis, 215 (79-82) John Finn, 212 (86-89) Raoul Torrez, 209, (07-10) Jeff Phelps, 207 (98-01) Mikel Moreno, 205 (95-98) Rocky Laguna, 204 (05-08) Trever Allen – 199



2015 Sun Devil Leaders

*Min. 30 AB, 5 app

Batting Average:

Allen, .332

Slugging Percentage:

Ybarra, .504

Total Bases:

Woodmansee, 96

Hits:

Woodmansee, 66

RBI:

Woodmansee, 38

HR:

Ybarra/Serven, 5

Runs Scored:

Sewald, 43

X-Base Hits:

Woodmansee, 21

Stolen Bases:

Sewald, 20

Walks:

Sewald, 30

Kellogg, 101.2

Strikeouts:

Kellogg, 78

Wins:

Kellogg/Burr, 8

ERA:

Burr, 2.90

Saves:

Burr. 13

Appearances:

Burr, 29

Games Started:

Kellogg/Lilek, 14

K's & ERA & Opposing Batting Average

Junior LHP Brett Lilek is the first Sun Devil to lead the team in both ERA and strikeouts since Mike Leake in 2008 and 2009, and is the 11th player in school history to accomplish the feat. In addition, Lilek was one of just three pitchers in the Pac-12 in 2014, and one of just two returning pitchers in 2015, to finish in the top eight in the conference in the regular season in ERA, opposing batting average and strikeouts.

I'll Take That

Junior center fielder Johnny Sewald has stolen a team-high 20 bases this season and 37 in his career - both marks rank as the most by any Sun Devil in the past three seasons.

Young, Seasoned Catcher

Sophomore catcher Brian Serven, who was named to the Johnny Bench Award Watch List, has caught 16 runners stealing base in 2015 and his career total of 31 is more than any Sun Devil since 2009. He became just the third true freshmen catcher in the past 20 years at ASU to start the majority of the season, joining Petey Paramore in 2006 and Trent Pratt in 1999. He also caught 15 runners stealing base in 2014, which was the most since Carlos Ramirez caught 15 in 2009 and is tied for the most by a Sun Devil since

Legacy Devils

There are five Legacy Devils on the 2015 team: Trever Allen (father, Jaime), Joey Bielek (uncle, Brett Wallerstedt (football)), Coltin Gerhart (brother, Garth (football)), David Graybill (father, Dave Graybill), and Andrew Snow (cousin, Dustin Pedoria; uncle, Phil Snow (football assistant coach)).

Academic Success

Twenty-one Arizona State University baseball student-athletes have been recognized during the 2014-15 school year as Scholar Ballers®, which honors those who achieve a 3.0 GPA or higher, including 14 in Fall 2014 and 19 in Spring 2015. A total of 24 current baseball student-athletes have earned Scholar Baller® recognition in at least one of the past five semesters. Junior preseason All-America pitchers Ryan Burr and Ryan Kellogg each earned a 4.0 GPA in the Fall, while freshmen Ryan Hingst and Eli Lingos each began their respective college careers with a 3.9 GPA in their first semesters.

Feeling The Draft

There are eight members of the 2015 Sun Devils who have had their name called during the annual Major League Baseball draft, including junior David Graybill, who has been drafted twice as a pitcher.

Player	Round	Team	Year
Ryan Kellogg	12th	Blue Jays	2012
Hever Bueno	17th	Yankees	2013
Ryan Lillard	30th	Royals	2014
David Graybill	31st	Dodgers	2012
,	32nd	Yankees	2014
Ryan Burr	33rd	Rangers	2012
Johnny Sewald	34th	Orioles	2012
Brett Ľilek	37th	Mariners	2012
Tucker Baca	32nd	Braves	2014

ASU awaits postseason announcements, including the unveiling of the 16 regional hosts on Sunday, May 24, at 5:30 p.m. PT, and the 2015 NCAA Division I Baseball Championship Selection Show on Monday, May 25, 9 a.m. PT on ESPNU. The regional hosts will be announced via the NCAA Baseball social channels, including @NCAACWS and NCAA CWS on Facebook.

Success Against The Pac Since 2000

ASU is 14-2 in series' against Washington State with 5 sweeps (losing series in '10 and '13)

ASU is 11-5 in series' against UCLA with 3 sweeps

ASU is 11-4 in series' against USC with 3 sweeps ASU is 11-5 in series' against Cal with 5 sweeps

ASU is 11-5 in series' against Washington with 5 sweeps ASU is 11-5 in series' (with 2 sweeps) against UA

ASU is 10-6 in series' (with 4 sweeps) against Oregon State

ASU is 6-1 in series' (with 2 sweeps) against Oregon ASU is 4-0 in series' (three sweeps) against Utah

The only school in the league with an advantage over ASU since 2000 is Stanford. The Devils are 7-9 in series vs. the Cardinal in that span (ASU: 4 sweeps / Stanford: 1)

ASU has played 138 Pac-10/12 conference series since 2000 and has won or swept 96 of those series (including 36 sweeps), which equates to a .696 percentage. Conversely, ASU has only been swept 3 times in that span (by Oregon State in '11, and by Stanford and Oregon in '12).

2015 Preseason Honors

Ryan Burr (RHP)

-Louisville Slugger (Third Team)

-No. 6 2015 prospect in Pac-12 (Perfect Game)

-NCBWA Preseason Stopper of the Year Watch

Ryan Kellogg (LHP) -Louisville Slugger (Third Team)

-No. 10 2015 prospect in Pac-12 (Perfect Game)

Brett Lilek (LHP)

-Golden Spikes Award Preseason Watch List

-Baseball America (Third Team)

-Louisville Slugger (Third Team)
-No. 2 2015 prospect in Pac-12 (Perfect Game)

Pac-12 Picks:

Arizona State was picked to finish third in the 2015 Preseason Pac-12 Coaches' Poll with 82 points, including two first-place votes. UCLA was picked to finish first, receiving 96 points, with Oregon in second at 84 points. ASU was also picked to finish third in the conference by Perfect Game and D1Baseball.com.

Five -Time NCAA Champions (1965, 1967, 1969, 1977, 1981) 🍟 22 College World Series Appearances 🍟 21 Conference Championships 120 All-Americans 🍟 14 National Players of the Year 🖞 8 College Baseball Hall of Fame Members 400 Major League Baseball Draft Picks 102 Major Leaguers 49 Major League Baseball First-Round Draft Picks

Join the conversation all season #PHXMuni

Twitter: @ASU Baseball | Facebook: Sun Devil Baseball | Instagram: ASU Baseball | www.thesundevils.com

2015 Sun Devil Baseball • May 22-24 • at USC

PRIDE POINTS

Today's Devils Are Tomorrow's Major Leaguers

- Most players taken in the MLB Draft since 2010 (41) five more than the next closet team, Florida.
- ASU's 102 Major Leaguers since 1959 is the most in the nation.
- The first-ever player drafted by the MLB was Sun Devil alum Rick Monday
- ASU is the only school at any level to have multiple No. 1 overall picks in June MLB Draft history
- Most unique first round players taken in the June MLB Draft with 20 (excludes compensation picks and redraftees)
- Most players drafted in a single year (15 in 2008)
- Most players ever drafted (400)

Regular Season Success

- ASU has the highest winning percentage among all Pac-12 schools since 1979 and has the fifth-highest winning percentage among all NCAA schools (2,742-1,335-8, .672)
- Has finished the season nationally ranked in 45 seasons, including 27 times in the top 10, 22 in the top 5 and five No. 1
- Have notched 53 consecutive 30-win seasons, which is the most in the NCAA, and have won at least 30 games in 55 of the program's 57-year history in the modern era. The streak started with the 1963 season when ASU went 34-13. Florida State is second with 51 consecutive.
- Has 30 40-win seasons, 18 50-win seasons and four 60-win seasons

Postseason Success

- 37 NCAA postseason appearances, tied for fifth most in NCAA history, 31 NCAA Regional appearances and 19 Regional titles
- 22 CWS appearances are the third most in NCAA history and 61 CWS wins are third most in NCAA history
- 10 CWS final appearances, which is third most in NCAA history (five National Championships, five runner-ups)

Pacing The Pac At The Plate...

The Sun Devils finished the regular season ranked first in the Pac-12 in batting average (.286), slugging percentage (.389), hits (546) and total bases (741), and were second in on-base percentage (.374) and runs scored (325). ASU has led the conference in slugging percentage, hits and total bases the past two seasons.

...And In All-Conference Selections

ASU leads the Pac-12 with 24 First Team All-Conference selections since 2010, three more than UCLA, four more than Arizona, and five more than Oregon State.

A Tradition Of USA Collegiate Baseball

Junior RHP Ryan Burr earned a spot on the USA Baseball Collegiate National Team for the second consecutive summer in 2014 and joined former Sun Devil Dustin Pedroia as the only two student-athletes in school history to be selected to the team in consecutive seasons. At least one Sun Devil has played on the Collegiate National Team in seven consecutive seasons, which is the longest streak in the NCAA. ASU has had a representative on the team each year since 2007 and a Sun Devil has been represented on the Collegiate National Team in 15 different seasons, which is fourth most behind Stanford (21), Cal State Fullerton (19) and Miami (17). ASU's 20 players are tied for the fourth most with Georgia Tech and trail Stanford (29), Cal State Fullerton (22) and Miami (21). In two summers with the USA Baseball CNT, Burr has pitched 20 2/3 innings and allowed only one total run. Opponents are hitting a miniscule .048 off of Burr as a member of the CNT and he has recorded nine saves, which is the most of any CNT pitcher in the past two years. Burr has struck out a remarkable 38 batters in his time in the Red, White and Blue, which puts him over 16 strikeouts per nine innings

Restarting A Baseball America Tradition:

The Sun Devils were ranked in the top 25 in six major preseason polls, including No. 18 by Baseball America. The Devils had a two-year hiatus from Baseball America's preaseason top 25 after they had been in the poll for 26 straight seasons, the longest streak in the nation.

Alone At The Top

Joe Arnold and Mike Kelly will be inducted into the National College Baseball Hall of Fame as part of the 2015 class. The two inductees give ASU a total of 10 Hall of Famers, the most from any single school in college baseball.

ASU's National College Baseball Hall of Famers

Joe Arnold (ASU: 1968; HOF: 2015) Sal Bando (ASU: 194-65 HOF: 2013) Eddie Bane (ASU: 1971-73; HOF: 2008) Floyd Bannister (ASU: 1974-76; HOF: 2008) Alan Bannister (ASU: 1970-72; HOF: 2010) Jim Brock (ASU: 1972-94; HOF: 2007) Bob Horner (ASU: 1976-78; HOF: 2006) Mike Kelly (ASU: 1989-91; HOF 2015) Oddibe McDowell (ASU: 1983-84; HOF: 2011) Bobby Winkles (ASU: 1959-71; HOF: 2006)

National College Baseball Hall of Famers by School

Arizona State - 10 Texas - 9 Wichita State - 5 Louisiana State - 4 Miami - 4Michigan - 4 Oklahoma State - 4 USC - 4

Wins By Category

- Doubleheaders: 486-143; Season openers: 44-12-1 Conference openers: 29-24 all-time (1-3 in Pac-12, 18-
- 14 in Pac-10 10-7 in WAC)

MLB Devils

schools:

There are 12 Sun Devils on Major League

Baseball rosters, which is tied with Long Beach State for the most among all NCAA

Elmore, Rays; Andre Ethier, Dodgers; Ian

Dusin Pedroia, Red Sox; Andrew Romine,

Tigers; Eric Sogard, A's.

Kinsler, A's; Tuffy Gosewisch, D-backs; Jason Kipnis, Indians; Mike Leake, Reds;

Willie Bloomquist, Mariners; Kole Calhoun, Angels; Ike Davis, A's; Jake

Ranked opponents (Since 2010): 63-52 with 23 wins over top-10 teams, including two road series wins over top-5 teams

Back To The Old New:

ASU moved back to Phoenix Municipal Stadium after playing 40 seasons at Packard Stadium from 1974-2014 The Devils played 137 games at Muni from 1964-74, and went 111-26 at the stadium, including 17-6 against Arizona. ASU's first game at Muni was April 10, 1964, and was a 5-3 win over Arizona. ASU's last game at Muni was March 18, 1974, and was 9-6 win over Colorado. ASU won District 7 titles in 1965 and 1967 at Muni before going on to win National Championships in Omaha. Former Sun Devil and eventual Major League Baseball Hall of Famer Reggie Jackson was the first college player to hit a home run at Muni.

Packing Them In

For the 10th consecutive year and the 11th time in the past 12 years, Arizona State led the West Coast and Pac-12 in total attendance, as well as regular season average attendance. 85,325 fans came to Winkles Field-Packard Stadium at Brock Ballpark during the 2014 season for an average of 2,844 in 30 home games, the 22nd highest average in the nation.

Five -Time NCAA Champions (1965, 1967, 1969, 1977, 1981) W 22 College World Series Appearances W 21 Conference Championships 120 All-Americans 14 National Players of the Year 8 College Baseball Hall of Fame Members



Arizona State Sun Devil Baseball 2015 Roster Numerical Roster (32)

No.	Name	Pos.	B/T	HT	WT	Yr./Exp.	Hometown (Previous School)
4	Andrew Snow	INF	R/R	6'1"	165	Fr./HS	Woodland, Calif. (Jesuit)
5	Joey Bielek^	INF	R/R	6'1"	213	Sr./1V	Scottsdale, Ariz. (Chaparral/ Cincinnati/Paradise Valley CC)
6	Brian Serven	C	R/R	6'0"	203	So./1V	Palm Desert, Calif. (Palm Desert)
7	Eder Erives	RHP	R/R	6'0"	167	So./1V	El Paso, Texas (Montwood)
8	Seth Martinez	RHP	R/R	6'2"	191	So./1V	Peoria, Ariz. (Sunrise Mountain)
9	Chris Beall^	INF	L/L	6'1"	216	Jr./2V	Phoenix, Ariz. (Brophy Prep)
10	Coltin Gerhart	OF	R/R	5'11"	210	Fr./HS	Murrieta, Calif. (Vista Murrieta)
14	RJ Ybarra^	C	R/R	5'11"	224	Jr./2V	Riverside, Calif. (Riverside Poly)
15	Darin Gillies^	RHP	R/R	6'4"	205	Sr./3V	Hollister, Calif. (San Benito)
16	Andrew Shaps	LHP	L/L	6'1"	179	Fr./HS	Paradise Valley, Ariz. (Chaparral)
17	Dalton DiNatale^	INF	L/R	6'4"	221	Jr./2V	Parkland, Fla. (Ontario Christian)
18	Johnny Sewald^	OF	L/R	6'0"	158	Jr./2V	Las Vegas, Nev. (Bishop Gorman)
20	Trever Allen*^	OF	R/R	5'11"	195	Sr./3V	Tempe, Ariz. (Corona Del Sol)
21	Jake Peevyhouse^	OF	L/L	5'10"	185	Sr./3V	Phoenix, Ariz. (Pinnacle)
23	Jordan Aboites^	INF/RHP	R/R	5'6"	140	Jr./2V	Long Beach, Calif. (Mayfair)
24	David Graybill^	RHP	R/R	6'5"	246	Jr./2V	Pheonix, Ariz. (Brophy Prep)
25	Ryan Lillard	INF	L/R	6'1"	190	Fr./HS	Urbandale, Iowa (Urbandale)
26	Brett Lilek^	LHP	L/L	6'4"	217	Jr./2V	South Holland, Ill. (Marian Catholic)
27	Zach Cerbo	C	R/R	5'9"	192	So./1V	Montville, N.J. (Bergen Catholic)
28	David Greer	INF	R/R	6'1"	203	So./1V	Scottsdale, Ariz. (Desert Mountain)
29	Grant Schneider	RHP	R/R	6'3"	205	Fr./HS	Austin, Texas (Lake Travis)
31	Trevor Horn	RHP	R/R	6'1"	180	Fr./HS	Scottsdale, Ariz. (Horizon)
32	Ryan Burr^	RHP	R/R	6'4"	216	Jr./2V	Highlands Ranch, Colo. (Highlands Ranch)
35	Tucker Baca	LHP	L/L	6'4"	193	Fr./HS	Suwanee, Ga. (North Gwinnett)
36	Hever Bueno	RHP	R/R	6'2"	199	So./1V	Mesa Ariz. (Westwood)
37	Colby Woodmansee	INF	R/R	6'3"	193	So./1V	Phoenix, Ariz. (Desert Vista)
38	Eric Melbostad^	RHP	R/R	6'4"	222	Jr./2V	Scottsdale, Ariz. (Pinnacle)
40	Reagan Todd	LHP	L/L	6'3"	218	Fr./HS	Centennial, Colo. (Regis Jesuit)
43	Ryan Peep	INF	R/R	5'11"	187	Fr./HS	Chandler, Ariz. (Hamilton)
46	Eli Lingos	LHP	L/L	6'0"	185	Fr./HS	Temecula, Calif. (Great Oak)
47	Ryan Hingst	RHP	R/R	6'4"	177	Fr./HS	El Paso, Texas (Franklin)
49	Ryan Kellogg^	LHP	R/L	6'6"	234	Jr./2V	Whitby, Ontario, Canada (Henry Street)

^{* -} Has utilized redshirt year, ^ - Draft eligible in 2015

Head Coach: 13 - Tracy Smith

Assistant Coach/Recruiting Coordinator: 2 - Ben Greenspan

Assistant Coach/Pitching Coach: 45 - Brandon Higelin

Assistant Coach: 11 - Fred Nori Graduate Manager: 19 - Abe Ruiz

Sports Medicine/Rehabilitation: Kenny McCarty

Strength & Conditioning: Jason Robbins Academic Adviser: Brittney Jarvie

Nickname Guide

#Gramps – Allen
#MrDecember – Bielek
#Believe – Burr
#MontvilleCannon - Cerbo
#Bridge – Gillies
#KelloggShow – Kellogg
#Crispy – Lilek
#Sidewinder - Melbostad
#TheAppetizer - Peep
#House – Peevyhouse
#Swerve – Serven
#JohnnyBaseball – Sewald
#LaserPointer - Snow
#Woody – Woodmansee
#Tortuga – Ybarra

Pronunciation Guide

Jordan ABOITES - A-Boy-Tis
Tucker BACA - BACH-a
Joey BIELEK - BY-Lick
HEVER Bueno - EVER
Dalton DINATALE - Dee-Na-TALLY
EDER ERIVES - ED-er A-Re-VIS
DARIN GILLIES - Dare-IN Gill-EES
Brett LILEK - Lil-ICK
Eric MELBOSTAD - Mel-BO-Stad
Fred NORI - NOR-i
Johnny SEWALD - SEE-Wald
Brian SERVEN - SIR-Vin
Colby WOODMANSEE - Wood-MAN-See
RJ YBARRA - YA-Bar-A

23 20	Jordan Aboites Trever Allen	INF/RHP OF
35	Tucker Baca	LHP
9	Chris Beall	INF
5	Joey Bielek	INF
36	Hever Bueno	RHP
32	Ryan Burr	RHP
27	Zach Cerbo	C
17	Dalton DiNatale	INF
7	Eder Erives	RHP
10	Coltin Gerhart	OF
15	Darin Gillies	RHP
24	David Graybill	RHP
28	David Greer	INF
47	Ryan Hingst	RHP
31	Trevor Horn	RHP
49	Ryan Kellogg	LHP
26	Brett Lilek	LHP

Alphabetical

46 LHP Eli Lingos Seth Martinez RHP 38 Eric Melbostad RHP 43 Ryan Peep INF Jake Peevyhouse OF 21 Grant Schneider RHP 29 Brian Serven

INF

OF

Ryan Lillard

25

18

16 Andrew Shaps LHP 4 Andrew Snow INF 40 Reagan Todd LHP 14 RJ Ybarra C

Johnny Sewald

37 Colby Woodmansee INF

Catchers 3 Pitchers 17 Infielders 9 Outfielders 4 *players with multi-positions included

By Class

By Position

Semois 4	
Juniors	
Sophomores7	
Freshmen 11	

Batting Lefties

Letties	10
Righties	22
raginaes	

Pitching

Righties	10
Lefties	. 6

Twitter: @ASU Baseball | Facebook: Sun Devil Baseball | Instagram: ASU Baseball | www.thesundevils.com

2015 Sun Devil Baseball • May 22-24 • at USC

Last Time it Happened in Sun Devil Baseball..

Hitting Categories:

A SUN DEVIL HIT A GRAND SLAM: Brian Serven, May 4, 2014, at Oklahoma State (12-14 L)
ASU HIT A WALK-OFF HOME RUN: Colby Woodmansee, February 13, 2015, vs. Oklahoma State (solo homer in 10th inning)
A SUN DEVIL LED OFF AG A SUN DEVIL HIT FOR THE CYCLE: Travis Buck, March 7, 2003 vs. Southern Utah (19-0 win)
THE DEVILS HIT FOR THE CYCLE TO OPEN A GAME: April 27, 2003 vs. Washington State in first inning (HR/2B/1B/3B) THE DEVILS HIT BACK-TO-BACK HOME RUNS: Drew Stankiewicz and Dalton DiNatale, May 21, 2013 vs BYU (7th inning, two-outs) THE DEVILS HIT BACK-TO-BACK-TO-BACK HOME RUNS: Max Rossiter (3-run), RJ Ybarra and Trever Allen, May 5, 2013 vs Stanford (2nd inning) A SUN DEVIL HIT TWO HOME RUNS IN ONE GAME: Brian Serven, March 29, 2015 vs. Stanford (14-6 W) A SUN DEVIL HIT TWO HOME RUNS IN ONE GAME: Brian Serven, March 29, 2015 vs. Stanford (14-6 W)
A SUN DEVIL HIT THREE HOME RUNS IN A GAME: Joey DeMichele, May 1, 2011 vs. Stanford (ties ASU record)
A SUN DEVIL HAD 5 HITS IN A GAME: Johnny Sewald, May 9, 2015 vs. UCLA (5-for-7)
A SUN DEVIL HAD 6 HITS IN A GAME: Travis Buck, March 13, 2005 vs. Western Illinois (6-for-8, 3 RBI)
A SUN DEVIL HAD 7 HITS IN A GAME: Jerry Mantlo, Feb. 6, 1972, vs. Michigan
A SUN DEVIL HAD 3 DOUBLES IN A GAME: Jake Peevyhouse, March 29, 2014 at No. 15 UCLA
A SUN DEVIL HAD 4 DOUBLES IN A GAME: Travis Buck, Feb. 28, 2004 vs. Connecticut (16-5 victory) A SUN DEVIL HIT 2 TRIPLES IN A GAME: Joey DeMichele, May 6, 2011 vs. Long Beach State A SUN DEVIL HAD 7 RBI IN A GAME: Andy Workman, May 8, 2011 vs. Long Beach State (17-9 win) A SUN DEVIL HAD 7 RBI IN A GAME: Andy Workman, May 8, 2011 vs. Long Beach State (17-9 win)

A SUN DEVIL HAD 8 RBI IN A GAME: Kiel Roling, March 17, 2007 vs. Maine

A SUN DEVIL HAD 9 RBI IN A GAME: Jeremy West, April 27, 2003 vs. Washington State

A SUN DEVIL STOLE 4 BASES IN A GAME: Drew Maggi, April 10, 2010 at Washington State (ties school record)

A SUN DEVIL STOLE HOME: Jordan Aboites, Feb. 15, 2014 vs Baylor (7-4 win)

A SUN DEVIL STRUCK OUT FOUR OR MORE TIMES IN A GAME: Brian Serven, May 13, 2014 at UNLV (4 Ks in 9-5 win)

A SUN DEVIL WALKED FOUR TIMES IN A GAME: Dalton DiNatale, April 16, 2013 at Arizona (10-9 L)

A SUN DEVIL HITTER STRANDED SIX RUNNERS ON BASE: Brian Serven (7), April 29, 2015 at Washington

A SUN DEVIL RECORDED 13 TOTAL BASES: Jeremy West (14), April 27, 2003 vs. Washington State (3 HR, 2 1B)

A SUN DEVIL HAD AN INSIDE THE PARK HOME RUN: Trever Allen, March 1, 2012 vs. Št. Louis

A SUN DEVIL SCORED FIVE RUNS IN A GAME: Kiel Roling, February 4, 2007 vs. Southern Utah (5 runs scored)

A SUN DEVIL WAS HIT BY PITCHES TWO OR MORE TIMES: Andrew Snow at Cal, May 1, 2015 (5-3 W)

AN OPPONENT HIT TWO HOME RUNS IN ONE GAME: D.J. Peterson (New Mexico), April 9, 2012 at New Mexico (15-6 loss)

AN OPPONENT HIT A WALK-OFF HOME RUN: Kevin Williams (UCLA), March 16, 2012 at Jackie Robinson Stadium (Solo HR in 9th inning)

AN OPPONENT HIT A LEADOFF HOME RUN: Andy Lentz (Washington), May 17, 2008 at Packard Stadium (off Josh Satow)

Pitching Categories:

A SUN DEVIL PITCHER THREW A NO-HITTER: Ryan Kellogg, March 23, 2013, vs Oregon State (4-0 W) A SUN DEVIL PITCHER THREW A PERFECT GAME: Eddie Bane, March 2, 1973, vs. Cal State Northridge (ASU 9, CSUN 0) A SUN DEVIL PITCHER THREW A ONE-HITTER: Brian Flores, May 20, 2007 at Oregon State (ASU 8, OSU 1) A SUN DEVIL PITCHER THREW A ONE-HITTER: Brian Flores, May 20, 2007 at Oregon State (ASU 8, OSU 1)

A SUN DEVIL PITCHER THREW A TWO-HITTER: Will Waldrip, Jan. 23, 1999, vs. Hawaii-Hilo (ASU 3, Hilo 0)

ARIZONA STATE WAS NO-HIT: Phil Keller (Stanford), March 23, 1970 (Stanford 1, ASU 0)

ARIZONA STATE WAS ONE-HIT: Sean Silva/Brent Wheatley (USC), April 12, 2013 (USC 5, ASU 0)

A SUN DEVIL PITCHER THREW A COMPLETE GAME: Ryan Kellogg, May 14, 2015, vs Washington State (5-0 W)

A SUN DEVIL PITCHER THREW A COMPLETE GAME SHUTOUT: Ryan Kellogg, May 14, 2015, vs Washington State (5-0 W)

A SUN DEVIL PITCHER THREW BACK-TO-BACK COMPLETE GAMES: Trevor Williams in 2013 (3/1 (8-1 W, Pacific) and 3/9 (4-0 W, Long Beach State))

SUN DEVIL PITCHERS THREW BACK-TO-BACK COMPLETE GAME SHUTOUTS: Brady Rodgers/Kramer Champlin, May 20 and 21, 2011 at Washington AN OPPOSING PITCHER THREW A COMPLETE GAME: Tyler Davis, at Washington, April 18, 2015 (ASU 4, UW 3)

AN OPPOSING PITCHER THREW A COMPLETE GAME: Tyler Davis, at Washington, April 18, 2015 (ASU 4, UW 3)
THE SUN DEVILS SHUT OUT AN OPPONENT (1 OR MORE PITCHERS): vs. New Mexico State, April 29, 2014 (2-0 W)
THE SUN DEVILS WERE SHUT OUT: vs Washington State, May 15, 2015 (WSU 1, ASU 0 (10))
A SUN DEVIL STRUCK OUT 10 OR MORE BATTERS IN A GAME: Ryan Kellogg (10), March 2, 2014 vs. #14 Oklahoma State (5.0 IP, Surprise, Ariz.)
A SUN DEVIL STRUCK OUT 15 OR MORE BATTERS IN A GAME: Mike Leake (15), May 30, 2009 vs. Oral Roberts (CG, 4-1 Win in Tempe Regional)
AN OPPOSING PITCHER STRUCK OUT 10 OR MORE SUN DEVILS: Tyler Davis, Washington, April 18, 2014 (ASU 4, UW 3)
THE SUN DEVIL PITCHING STAFF DID NOT WALK A BATTER: Ryan Kellogg, May 14, 2015, vs Washington State (5-0 W))

A SUN DEVIL PITCHER RECORDED 10 WINS IN A SEASON: Ryan Kellogg, 11-1 (2013)
A SUN DEVIL PITCHER HIT THREE BATTERS IN A GAME: Brett Lilek (3), April 4, 2015 at Utah (6-5 W)

Fielding Categories:

THE SUN DEVILS HAD NO ERRORS IN A GAME: vs Abilene Christian, May 19, 2015 (W, 4-1)

A SUN DEVIL COMMITTED THREE OR MORE ERRORS IN A GAME: Andrew Romine, May 19, 2006 at Arizona (3)

A SUN DEVIL HAD 16 OR MORE PUTOUTS IN A GAME: Zach Wilson, First Base (20), April 21, 2011 at Cal
A SUN DEVIL HAD 20 OR MORE PUTOUTS IN A GAME: Zach Wilson, First Base (20), April 21, 2011 at Cal
A SUN DEVIL HAD EIGHT OR MORE ASSISTS IN A GAME: Colby Woodmansee (SS, 11 assists), May 9, 2015 vs. UCLA (17 innings)

A SUN DEVIL CAUGHT AND PITCHED IN THE SAME INNING: Jordan Swagerty, March 17, 2010 vs. USC (twice in 2010) THE SUN DEVILS TURNED FIVE DOUBLE PLAYS IN A GAME: April 25, 2010, vs. Washington (5 - ties school record)

THE SUN DEVILS TURNED A TRIPLE PLAY: February 27, 2007 at Arizona (Eric Sogard (2B), Brett Wallace (1B) and Andrew Romine (SS))

Scoring and Misc. Categories:

THE SUN DEVILS RECORDED 20 OR MORE HITS: 23, vs. San Francisco, April 28, 2010 (21-3 win)

THE SUN DEVILS RECORDED 20 OR MORE HITS: 23, vs. San Francisco, April 26, 2010 (21-3 win)
THE SUN DEVILS RECORDED 20 HITS IN BACK-TO-BACK GAMES: February 3-4, 2007 vs. Southern Utah (22/22)
THE SUN DEVILS SCORED 20 OR MORE RUNS: 21, vs. San Francisco, April 28, 2010 (21-3 win)
THE SUN DEVILS SCORED 30 OR MORE RUNS: 30, March 13, 2005 vs. Western Illinois (30-13 victory in Baton Rouge, La.)
THE SUN DEVILS SCORED 10 OR MORE RUNS IN AN INNING: (11 - 5th), April 26, 2015 vs. Tennessee Tech (W, 16-4)

THE SUN DEVILS LEFT 15 OR MORE RUNNERS ON BASE: vs. St. Marys, March 4, 2012 (L, 4-3, 16 LOB)
THE SUN DEVILS SURRENDERED A NINTH INNING LEAD: vs. Tennessee Tech, April 25, 2015 (led 4-3, gave up four in ninth, lost 7-4 in 9th)

ASU SWEPT A THREE-GAME PAC-12 SERIES: vs. Stanford March 27-29, 2015 (7-6, 6-3, 14-6)

ASU WAS SWEPT IN A PAC-12 SERIES: vs. stanford, April 20-22, 2012 (5-17 L, 7-8 L, 5-9 L)

ASU WAS SWEPT IN A PAC-12 SERIES: at Stanford, April 20-22, 2012 (5-17 L, 7-8 L, 5-9 L)

ASU WAS SWEPT IN A PAC-12 SERIES AT HOME: vs. USC, March 27-29, 1997 at Packard Stadium (12-7 L, 15-4 L, 11-7 L)

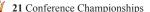
THE SUN DEVILS PLAYED EXTRA INNINGS: vs UCLA, May 9, 2015 (11-5 L in 17 innings)

THE SUN DEVILS PLAYED 14 OR MORE INNINGS: vs UCLA, May 9, 2015 (11-5 L in 17 innings)

THE SUN DEVILS PLAYED BACK-TO-BACK EXTRA-INNING GAMES: May 15 and 16, 2015, vs. Washington State (10 and 11 innings)

ASU PLAYED A GAME OVER 5 HOURS: vs UCLA, May 9, 2015 (11-5 L in 17 innings), 5 hours, 50 minutes

Five -Time NCAA Champions (1965, 1967, 1969, 1977, 1981) 🖞 22 College World Series Appearances 🖞 21 Conference Championships 120 All-Americans V 14 National Players of the Year V 8 College Baseball Hall of Fame Members





2015 STARTERS BY POSITION

Gerhart	
SS 2B	
Woodmansee52 (33-19) Snow34 (22-12)	
Aboites17 (11-6)	h
Greer1 (0-1)	
3B 1B	
Greer38 (25-13) Bielek38 (23-15)	
DiNatale	
Aboites3 (0-3) Ybarra	
Lillard2 (2-0)	
DiNatale1 (1-0)	
P Greer1 (0-1)	
Kellogg14 (9-5)	
I ilek 14 (9-5)	
Martinez 13 (10-3)	- \
Hingst 4 (2-2)	1)
Gillies 3 (0-3)	
Graybill	
Aboites 1 (1-0)	
Bueno	
Cerbo1 (1-0)	
Kellogg1 (0-1)	
Martinez1 (1-0)	



Single Double

Double

Single

Single

Single

Single Single (bunt)

Single Single Two-run double Single Double Single Single Single Solo home run Two-run single Two-run single Single Single Single Two-run single Single Double Single Two-run single Single Two-run single Single Single Single Two-run home run Single Two-run single Single Solo home run Two-run double Two-run double

Single Single

Single Single Single Double Walk

Single Triple Double Single Double Single Double Single Triple Single Double Single Double Two-run double Single Single Single Single Single Double Two-run home run

Single

Three-run home run

Two-run double

2015 Accolades

Junior RHP Ryan Burr - Pac-12 Pitcher of the Week - February 16 Junior RHP Ryan Burr - Golden Spikes Award Midseason Watch List - April 9 Junior RHP Ryan Burr - NCBWA Stopper of the Year Midseason Watch List - April 21

Senior OF Trever Allen - Senior CLASS Award Finalist - April 30 Junior RHP Ryan Burr - CoSIDA Academic All-District - May 7 Junior LHP Brett Lilek - Pac-12 Pitcher of the Week - May 11

Sophomore SS Colby Woodmansee - Brooks Wallace Award Watch List - May 15

Junior RHP Ryan Burr - College Baseball Hall of Fame Pitcher of the Year Watch List - May 15

Sophomore C Brian Serven - Johnny Bench Award Semifinalist - March 15

Home Run

No.	Player	Opponent (date)	Inning	Type
1	Woodmansee	Oklahoma State (2/13)	10th	Solo (walk-off, no outs)
2	Ybarra	Oklahoma State (2/15)	4th	Solo (1-0 count, one out)
3	Woodmansee	Oklahoma State (2/15)	7th	Solo (3-1, one out)
4	Ybarra	TCU (2/21)	3rd	3-run (0-0 count, one out)
5	Ybarra	TCU (2/22)	2nd	Solo (1-0 count, leadoff)
6	Greer	TCU (2/22)	3rd	Solo (0-2 count, leadoff)
7	DiNatale	CSU Bakersfield (2/26)	4th	Solo (0-0 count, one out)
8	DiNatale	CSU Bakersfield (2/27)	2nd	Solo (1-0, leadoff)
9	Serven	Long Beach State (3/8)	6th	Solo (2-1, two outs)
10	Serven	Stanford (3/29)	7th	Solo (1-0, leadoff)
11	Ybarra	Stanford (3/29)	7th	2-run (2-0, two out)
12	Serven	Stanford (3/29)	8th	3-run (1-1, one out)
13	Woodmansee	New Mexico State (3/31)	1st	2-run (0-0, one out)
14	Allen	New Mexico State (3/31)	6th	3-run (1-2, one out)
15	Snow	at Utah (4/2)	12th	2-run (1-1, one out)
16	Serven	at Utah (4/3)	6th	Solo (2-0, two outs)
17	Peevyhouse	Arizona (4/11)	5th	2-run (1-1, one out)
18	Sewald	at Washington (4/17)	4th	3-run (1-0, two outs)
19	Woodmansee	at Washington (4/18)	4th	Solo (0-0, one out)
20	Serven	at Washington (4/19)	5th	Solo (0-1, one out)
21	Greer	Tennessee Tech (4/25)	6th	Solo (2-1, leadoff)
22	Ybarra	Tennessee Tech (4/25)	6th	2-run (2-1, one out)
23	Allen	at Cal (5/1)	9th	2-run (0-0, one out)
24	Aboites	at Cal (5/3)	8th	Solo (0-2, leadoff)
25	Allen	Washington State (5/16)	1st	2-run (1-0, two outs)

Game-winning RBI

	<u>winning KBI</u>			
No.	Player	Opponent (date)	Inning	Type
1	Woodmansee	Oklahoma State (2/13)	10th	Solo HR (walk-off, no outs)
2	Ybarra	Oklahoma State (2/14)	2nd	Sacrifice fly (1 outs)
3	Woodmansee	Oklahoma (2/18)	7th	Two-run double (2 outs)
4	Peevyhouse	TCU (2/21)	8th	Sacrifice fly (1 outs)
5	Aboites	CSU Bakersfield (2/26)	9th	Single (walk-off, 0 outs)
6	Ybarra	Purdue (2/27)	5th	Single (0 outs)
7	Ybarra	Long Beach State (3/6)	5th	Double (1 out)
8	Greer	Long Beach State (3/8)	4th	Single (1 out)
9	Cerbo	UNLV (3/11)	5th	Two-run single (2 outs)
10	Serven	Oregon State (3/14)	9th	Single (walk-off, 2 outs)
11	Greer	Oregon State (3/15)	8th	Hit-by-pitch (0 outs)
12	Bielek	New Mexico (3/18)	8th	Single (2 outs)
13	Woodmansee	at Oregon (3/21)	8th	Single (1 out)
14	Beall	Stanford (3/27)	9th	Single (walk-off, 2 outs)
15	Peevyhouse	Stanford (3/28)	5th	Triple (1 out)
16	Ybarra	Stanford (3/29)	7th	Two-run HR (2 outs)
17	Allen	New Mexico St (3/31)	6th	Three-run HR (1 out)
18	Snow	at Utah (4/2)	12th	Two-run HR (1 out)
19	Bielek	at Utah (4/4)	10th	Single (1 out)
20	Peevyhouse	Arizona (4/11)	9th	Single (walk-off, 1 out)
21	Bielek	Arizona (4/12)	5th	Double (0 outs)
22	Snow	at Washington (4/18)	7th	Single (2 outs)
23	Cerbo	at Washington (4/19)	10th	Double (1 out, pinch-hit)
24	Serven	at Arizona (4/22)	7th	Double (1 out)
25	Sewald	Tennessee Tech (4/24)	2nd	Single (0 outs)
26	Peevyhouse	Tennessee Tech (4/26)	4th	Single (2 outs)
27	Allen	at Cal (5/1)	9th	Two-run HR (1 out)
28	Sewald	UCLA (5/10)	7th	Double (1 out)
29	Allen	Washington St (5/14)	2nd	Single (one out)
30	Snow	Washington St (5/16)	11th	Single (walk-off, 1 out)
31	Cerbo	Abilene Christian	2nd	Double (1 out)
31	CCIDO	Autrelle Christian	211U	Double (1 out)

Two-out	RBI
No.	Plave

Two-out			
No.	Player	Opponent (date)	Inning
2	Peevyhouse	Oklahoma St (2/15)	5th
3	Bielek	Oklahoma (2/18)	3rd
4	Allen	Oklahoma (2/18)	7th
6	Woodmansee	Oklahoma (2/18)	7th
7	Serven	Oklahoma (2/18)	7th
8	Sewald	Oklahoma (2/18)	7th
9	Snow	Purdue (2/27)	2n
10	Peevyhouse	Purdue (2/27)	3rd
11	Sewald	Purdue (2/27)	5th
12	Lillard	Purdue (2/27)	5th
13	Ybarra	Purdue (2/27)	5th
14	DiNatale	Purdue (2/27)	5th
15	Serven	Purdue (2/27)	8th
16	DiNatale	Gonzaga (2/28)	5th
17	Ybarra	Long Beach St (3/7)	lst
18	Allen	Long Beach St (3/7)	6th
19	Sewald	Long Beach St (3/8)	2nd
20	Serven	Long Beach St (3/8)	6th
22	Allen	UNLV (3/11)	5th
25	Cerbo	UNLV (3/11)	5th
26	Bielek	Oregon State (3/14)	8th
27	Serven	Oregon State (3/14)	9th
28	Ybarra	Oregon State (3/15)	lst
30	Woodmansee	Oregon State (3/15)	7th
31	Bielek	New Mexico (3/18)	8th
32	Bielek	at Oregon (3/20)	4th
33	Allen	at Oregon (3/20)	5th
35	Greer	at Oregon (3/20)	5th
36	Greer	Stanford (3/27)	3rd
38	Beall	Stanford (3/27)	9th
39	Sewald	Stanford (3/28)	2nd
40	Cerbo	Stanford (3/29)	3rd
41	Greer	Stanford (3/29)	5th
43	Ybarra	Stanford (3/29)	7th
44	Lillard	Stanford (3/29)	8th
46	Snow	Stanford (3/29)	8th
47 48	Serven	at Utah (4/2)	4th 6th
50	Serven Woodmansee	at Utah (4/3)	9th
52	Greer	at Utah (4/3) at Utah (4/4)	1st
53	Sewald	at Utah (4/4)	9th
54	Serven	at UNLV (4/7)	1st
55	Woodmansee	at UNLV (4/7)	2nd
56	Allen	at UNLV (4/7)	9th
57	Woodmansee	Arizona (4/12)	8th
58	Beall	Arizona (4/12)	8th
59	Serven	Arizona (4/13)	9th
62	Sewald	at Washington (4/17)	4th
63	Bielek	at Washington (4/17)	5th
64	Snow	at Washington (4/18)	5th
65	Sewald	at Washington (4/18)	5th
66	Snow	at Washington (4/18)	7th
67	Beall	at Washington (4/19)	8th
68	Woodmansee	Tennessee Tech (4/24)	8th
69	Woodmansee	Tennessee Tech (4/25)	5th
70	Serven	Tennessee Tech (4/26)	1st
71	Greer	Tennessee Tech (4/26)	1st
72	Peevyhouse	Tennessee Tech (4/26)	4th
73	Ybarra	Tennessee Tech (4/26)	5th
74	Cerbo	at Arizona (4/28)	9th
75	Sewald	at Cal (5/1)	5th
77	Peevyhouse	at Cal (5/1)	5th
78	Greer	at Cal (5/3)	1st
79	Woodmansee	at Cal (5/3)	2nd
80	Serven	at Cal (5/3)	2nd
81	Sewald	UCLA (5/9)	4th
82	Sewald	UCLA (5/10)	5th
83	Ybarra	Washington St (5/14)	7th
85	Allen	Washington St (5/16)	1st

Total By Player

Sewald

13 - Sewald	6 - Peevyhou
11 - Woodmansee	5 - Bielek
10 - Serven	5 - Snow
8 - Allen	4 - Beall
8 - Greer	4 - Cerbo
7 - Ybarra	3 - DiNatale

4th

2 - Lillard

Washington St (5/16)

Five -Time NCAA Champions (1965, 1967, 1969, 1977, 1981) 🖞 22 College World Series Appearances 🖞 21 Conference Championships

86





2015 Season Statistics

Record: 33-19 • Home: 25-11 • Away: 8-8 • Pac-12: 17-10

Player	avg	gp-gs	ab	r	h	2b	3b	hr	rbi	tb	slg%	bb	hp	so	gdp	ob%	sf	sh	sb-att	ро	а	е	fld%
20 Allen,Trever	.332	51-49	187	39	62	15	2	3	26	90	.481	12	2	32	3	.374	2	2	4-7	98	3	2	.981
18 Sewald, Johnny	.328	51-51	195	43	64	7	2	1	21	78	.400	30	11	27	2	.441	2	4	20-26	119	1	0	1.000
28 Greer, David	.327	46-44	165	22	54	10	2	2	26	74	.448	12	3	36	3	.379	2	2	4-8	37	55	7	.929
4 Snow, Andrew	.309	42-34	123	17	38	5	1	1	20	48	.390	8	6	21	4	.374	2	6	1-4	60	97	8	.952
37 Woodmansee,Colby	.308	52-52	214	33	66	16	1	4	38	96	.449	17	0	36	1	.352	5	0	2-4	72	151	8	.965
5 Bielek, Joey	.301	46-39	146	20	44	8	1	0	14	54	.370	13	1	29	3	.354	4	1	6-7	330	33	3	.992
6 Serven,Brian	.301	51-48	183	25	55	11	0	5	33	81	.443	10	6	28	0	.357	0	4	3-3	320	51	5	.987
14 Ybarra,RJ	.291	45-37	127	23	37	12	0	5	22	64	.504	22	1	27	6	.392	3	0	1-3	28	3	2	.939
21 Peevyhouse,Jake	.277	51-44	155	22	43	6	3	1	19	58	.374	27	2	31	3	.385	3	1	2-7	73	5	2	.975
17 Dinatale, Dalton	.250	23-14	60	7	15	3	0	2	7	24	.400	4	0	3	1	.297	0	0	1-2	16	14	3	.909
27 Cerbo,Zach	.250	30-13	56	8	14	3	0	0	12	17	.304	7	2	7	1	.348	1	2	1-1	112	12	2	.984
25 Lillard,Ryan	.241	25-5	29	10	7	1	0	0	3	8	.276	0	0	12	0	.241	0	0	0-0	15	0	2	.882
23 Aboites, Jordan	.218	33-20	78	4	17	1	2	1	8	25	.321	0	1	6	5	.225	1	6	0-1	37	59	3	.970
10 Gerhart, Coltin	.194	21-7	31	3	6	1	0	0	2	7	.226	4	2	7	1	.324	0	0	1-2	10	0	0	1.000
9 Beall, Christopher	.190	32-9	58	4	11	2	0	0	7	13	.224	2	1	18	0	.230	0	0	0-0	73	10	2	.976
16 Shaps, Andrew	.000	24-0	6	1	0	0	0	0	1	0	.000	0	0	3	0	.000	1	0	0-0	3	0	1	.750
24 Graybill,David	.000	8-0	1	2	0	0	0	0	0	0	.000	0	0	1	0	.000	0	0	0-0	4	0	1	.800
8 Martinez,Seth	.000	1-1	0	0	0	0	0	0	0	0	.000	0	0	0	0	.000	0	0	0-0	4	11	0	1.000
49 Kellogg,Ryan	.000	1-1	0	0	0	0	0	0	0	0	.000	0	0	0	0	.000	0	0	0-0	6	23	0	1.000
32 Burr,Ryan	.000	1-0	0	0	0	0	0	0	0	0	.000	1	0	0	0	1.000	0	0	0-0	3	4	0	1.000
7 Erives,Eder	.000	1-0	0	0	0	0	0	0	0	0	.000	0	0	0	0	.000	0	0	0-0	4	3	0	1.000
Totals	.294	52	1814	283	533	101	14	25	259	737	.406	169	38	324	33	.362	26	28	46-75	1436	564	56	.973
Opponents	.263	52	1817	250	477	68	15	33	224	674	.371	185	39	444	31	.341	16	40	54-78	1389	554	53	.973

LOB - Team (403), Opp (411). DPs turned - Team (38), Opp (37). IBB - Team (10), Bielek, J 2, Ybarra 2, Peevyhouse 2, Greer, D 1, Serven, B 1, Allen, T 1, Woodmansee 1, Opp (10). Picked off - Sewald, J 3, Snow, A 2, Woodmansee 2, Allen, T 2, Bielek, J 1, Aboites,J 1.

(All games Sorted by Earned run avg)

Player	era	w-l	app gs	cg	sho	sv	ip	h	r	er	bb	so	2b	3b	hr I	b/avg	wp	hp	bk si	a s	ha
32 Burr,Ryan	2.90	8-2	29 0	0	0/0	13	40.1	41	17	13	21	68	5	1	2	.261	3	3	3	1	6
26 Lilek, Brett	3.10	4-2	14 14	1	0/0	0	72.2	55	29	25	33	62	9	2	3	.217	5	9	1	1	6
7 Erives,Eder	3.14	1-0	17 0	0	0/0	0	28.2	26	13	10	12	28	5	0	1	.245	1	3	0	2	3
15 Gillies, Darin	3.32	2-5	24 3	0	0/0	0	40.2	31	20	15	14	48	5	4	2	.211	5	4	0	2	1
49 Kellogg,Ryan	3.45	8-1	14 14	2	1/0	0	101.2	106	41	39	17	78	15	2	9	.271	14	2	1	1	8
35 Baca, Tucker	3.68	1-0	10 0	0	0/0	0	7.1	10	3	3	5	3	0	1	0	.345	1	2	0	0	1
8 Martinez, Seth	3.79	2-1	14 13	0	0/0	0	71.1	72	41	30	23	54	8	2	9	.261	8	2	0	1	6
16 Shaps, Andrew	3.86	0-0	7 0	0	0/0	0	4.2	1	3	2	3	11	1	0	0	.063	3	2	0	1	0
38 Melbostad, Eric	4.15	0-1	14 0	0	0/0	3	17.1	21	8	8	4	7	3	0	0	.309	2	3	0	1	2
24 Graybill, David	4.32	0-0	8 2	0	0/0	1	8.1	4	5	4	8	9	1	0	0	.148	2	3	0	1	1
46 Lingos,Eli	5.21	1-1	13 0	0	0/0	0	19.0	16	16	11	7	17	3	2	1	.229	1	2	1	1	1
23 Aboites, Jordan	5.47	3-3	17 1	0	0/0	0	26.1	37	19	16	13	24	7	0	2	.346	3	2	0	2	2
47 Hingst,Ryan	5.96	3-3	10 4	0	0/0	0	22.2	29	16	15	10	16	3	0	1	.319	3	1	0	1	2
36 Bueno, Hever	8.59	0-0	13 1	0	0/0	0	14.2	26	15	14	11	16	3	1	1	.382	3	0	1	1	1
29 Schneider, Grant	12.00	0-0	3 0	0	0/0	0	3.0	2	4	4	4	3	0	0	2	.200	0	1	0	0	0
Totals	3.93	33-19	52 52	3	1/0	17	478.2	477	250	209	185	444	68	15	33	.263	54	39	7	16	40
Opponents	4.65	19-33	52 52	2	4/3	9	463.0	533	283	239	169	324	101	14	25	.294	53	38	11	26	28

PB - Team (9), Serven, B 7, Cerbo, Z 2, Opp (12). Pickoffs - Team (4), Kellogg, R 1, Cerbo, Z 1, Martinez, S 1, Lingos, E 1, Opp (11). SBA/ATT - Serven,B (39-55), Lilek,B (12-17), Cerbo,Z (15-17), Burr,R (11-13), Martinez,S (6-10), Kellogg,R (6-10), Bueno, H (6-7), Hingst, R (1-3), Gillies, D (2-3), Melbostad, E (2-3), Aboites, J (1-3), Lingos, E (2-3), Graybill, D (2-3), Erives, E (1-1), Schneider, G (1-1), Shaps, A (1-1).

Twitter: @ASU_Baseball | Facebook: Sun Devil Baseball | Instagram: ASU_Baseball | www.thesundevils.com

2015 Sun Devil Baseball • May 22-24 • at USC



2015 PAC-12 STATISTICS

Pac-12: 17-10 • Home: 10-5 • Away: 7-5

Player	avg	gp-gs	ab	r	h	2b	3b	hr	rbi	tb	slg%	bb	hp	so	gdp	ob%	sf	sh	sb-att	ро	а	е	fld%
18 Sewald, Johnny	.369	26-26	103	18	38	6	1	1	14	49	.476	16	4	12	1	.464	2	3	7-11	66	1	0	1.000
4 Snow, Andrew	.326	26-25	86	13	28	4	1	1	12	37	.430	6	5	15	4	.398	1	6	1-3	41	70	8	.933
20 Allen,Trever	.311	26-26	103	21	32	7	1	2	11	47	.456	8	2	22	2	.372	0	1	2-3	46	1	1	.979
28 Greer, David	.294	27-27	102	14	30	8	1	0	15	40	.392	9	3	26	1	.365	1	2	3-6	27	39	6	.917
9 Beall,Christopher	.286	13-2	21	3	6	2	0	0	5	8	.381	0	0	7	0	.286	0	0	0-0	11	1	1	.923
5 Bielek, Joey	.261	26-23	88	12	23	7	0	0	7	30	.341	10	0	19	1	.333	1	0	2-2	223	23	1	.996
6 Serven,Brian	.259	27-27	108	13	28	5	0	4	19	45	.417	7	4	16	0	.328	0	3	0-0	181	30	4	.981
37 Woodmansee,Colby	.257	27-27	113	12	29	9	0	1	16	41	.363	13	0	19	0	.326	3	0	0-0	40	83	2	.984
21 Peevyhouse,Jake	.253	26-25	87	8	22	2	1	1	11	29	.333	13	2	16	2	.359	1	1	1-4	50	2	0	1.000
25 Lillard,Ryan	.250	13-2	8	6	2	0	0	0	1	2	.250	0	0	4	0	.250	0	0	0-0	0	0	0	.000
14 Ybarra,RJ	.227	23-17	66	7	15	4	0	1	5	22	.333	12	1	17	5	.354	0	0	0-2	15	1	2	.889
23 Aboites, Jordan	.211	13-5	19	1	4	0	0	1	1	7	.368	0	1	1	1	.250	0	4	0-0	13	13	1	.963
10 Gerhart, Coltin	.200	6-1	5	1	1	0	0	0	0	1	.200	1	0	1	1	.333	0	0	0-0	2	0	0	1.000
17 Dinatale, Dalton	.158	8-4	19	0	3	0	0	0	0	3	.158	0	0	3	0	.158	0	0	1-1	12	1	0	1.000
27 Cerbo,Zach	.143	14-4	21	2	3	1	0	0	2	4	.190	6	0	4	0	.333	0	1	0-0	23	4	1	.964
16 Shaps, Andrew	.000	17-0	4	1	0	0	0	0	0	0	.000	0	0	3	0	.000	0	0	0-0	1	0	1	.500
24 Graybill, David	.000	5-0	0	2	0	0	0	0	0	0	.000	0	0	0	0	.000	0	0	0-0	2	0	1	.667
49 Kellogg,Ryan	.000	1-1	0	0	0	0	0	0	0	0	.000	0	0	0	0	.000	0	0	0-0	4	18	0	1.000
7 Erives,Eder	.000	1-0	0	0	0	0	0	0	0	0	.000	0	0	0	0	.000	0	0	0-0	0	1	0	1.000
8 Martinez,Seth	.000	1-1	0	0	0	0	0	0	0	0	.000	0	0	0	0	.000	0	0	0-0	3	8	0	1.000
Totals	.277	27	953	134	264	55	5	12	119	365	.383	101	22	185	18	.357	9	21	17-32	767	315	30	.973
Opponents	.270	27	970	127	262	35	7	20	114	371	.382	91	24	209	19	.346	6	27	24-40	756	305	23	.979

LOB - Team (216), Opp (224). DPs turned - Team (23), Opp (21). IBB - Team (7), Ybarra 2, Woodmansee 1, Peevyhouse 1, Serven, B 1, Allen, T 1, Bielek, J 1, Opp (7). Picked off - Sewald, J 2, Woodmansee 2, Snow, A 2, Bielek, J 1, Allen, T 1.

(Pac-12 games only Sorted by Earned run avg)

Player	era	w-l	app gs	cg	sho	sv	ip	h	r	er	bb	so	2b	3b	hr	b/avg	wp	hp	bk s	fa s	sha
47 Hingst,Ryan	1.80	0-0	2 0	C	0/0	0	5.0	3	1	1	2	4	0	0	0	.167	0	1	0	0	0
46 Lingos,Eli	1.93	1-0	4 0	C	0/0	0	4.2	5	3	1	2	3	0	0	0	.294	0	0	0	1	0
26 Lilek,Brett	2.74	2-1	9 9	1	0/0	0	49.1	33	18	15	21	38	4	1	3	.194	2	7	1	1	5
7 Erives,Eder	2.93	0-0	7 C	C	0/0	0	15.1	16	5	5	5	13	2	0	1	.281	1	2	0	0	3
49 Kellogg,Ryan	3.21	5-1	9 9	2	1/0	0	67.1	69	26	24	11	53	12	2	5	.265	9	2	0	0	4
32 Burr,Ryan	3.71	6-1	17 C	C	0/0	5	26.2	29	11	11	14	44	1	0	2	.287	1	3	3	0	5
15 Gillies,Darin	4.50	1-4	12 0	C	0/0	0	14.0	13	10	7	7	13	2	3	1	.241	2	1	0	1	0
24 Graybill,David	4.50	0-0	3 0	C	0/0	0	2.0	2	2	1	2	2	0	0	0	.286	0	3	0	1	1
8 Martinez,Seth	4.66	0-1	9 9	C	0/0	0	46.1	56	30	24	16	26	6	1	7	.303	7	2	0	1	5
38 Melbostad, Eric	5.00	0-1	8 0	C	0/0	2	9.0	11	5	5	2	3	2	0	0	.306	1	2	0	0	1
23 Aboites, Jordan	7.59	2-1	8 0	C	0/0	0	10.2	18	12	9	7	4	5	0	1	.419	1	1	0	1	2
36 Bueno, Hever	9.00	0-0	3 0	C	0/0	0	4.0	5	4	4	2	4	1	0	0	.313	0	0	0	0	1
35 Baca,Tucker	0.00	0-0	2 0	C	0/0	0	0.2	2	0	0	0	0	0	0	0	.500	0	0	0	0	0
16 Shaps,Andrew	0.00	0-0	2 0	C	0/0	0	0.2	0	0	0	0	2	0	0	0	.000	1	0	0	0	0
Totals	3.77	17-10	27 27	3	1/0	7	255.2	262	127	107	91	209	35	7	20	.270	25	24	4	6	27
Opponents	4.18	10-17	27 27	1	3/3	3	252.0	264	134	117	101	185	55	5	12	.277	31	22	6	9	21

PB - Team (4), Serven, B 4, Opp (7). Pickoffs - Team (2), Martinez, S 1, Kellogg, R 1, Opp (8). SBA/ATT - Serven, B (21-30), Lilek, B (6-9), Kellogg, R (5-8), Burr, R (6-8), Martinez, S (4-7), Cerbo, Z (3-5), Aboites, J (1-3), Gillies, D (1-2), Lingos, E (0-1), Melbostad, E (0-1), Bueno, H (1-1).

Five -Time NCAA Champions (1965, 1967, 1969, 1977, 1981) 🖞 22 College World Series Appearances 🖞 21 Conference Championships 120 All-Americans 14 National Players of the Year 8 College Baseball Hall of Fame Members 400 Major League Baseball Draft Picks 🍿 102 Major Leaguers 🍿 49 Major League Baseball First-Round Draft Picks

2015 Sun Devil Baseball Individual Season/Career Summary for Arizona State (as of May 20, 2015) (All games Sorted by Batting avg)



Record: 33-19 Home: 25-11 Away: 8-8 Pac-12: 17-10

	±		رم								~																\mathbf{c}	 _ 	က	(0)	LO C	0 ~	. α	_	ıo	റ	7	0	(O	0 (\sim	M
	Sb-At	16-25	37-46	4-8	1-4	3-6	2-9	4-5	2-4	9-15	11-18	-	9	2-3	1-2	ر ا	0-0	2-3	0-0	0-0	0-0	0-0																		ا		
	SO	122	74	46	7	28	36	89	100	93	22	_	12	12	_	4	က	45	0	0	0	0					88	82	8	9	<u>ب</u>	8 4	3 6	(*)	8	۵	_	ဣ	9	72	4	
	ᅌ	56	56	2	9	7	7	9	=	8	7	7	0	7	7	7	0	_	0	0	0	0					띪	40	29	7	8 5	<u> </u>	, 42	7	33	4	=	33	15	18	4	
									46					_	4	∞	0	တ	0	0	_	0					~	47	7	33	7	۰ ا	69	က	46	Ŋ	16	43	16	2	4	
	RBI	117	4	32	20	49	15	09	9	7	89	5	က	=	7	8	_	13	0	0	0	0					Ŧ	84	132	22	180	10	122	_	8	4	9	22	3	8	7	
	Æ	20	_	7	_	9	0	∞	4	က	7	0	0	-	0	_	0	_	0	0	0	0					▄	9.1	6.2	0.	6.7	7.7	. 7	4.2	0.1	8.1	9.0	0.	2.5	30.2	3.0	
EER	3B	Ξ	က	က	_	_	_	0	_	∞	_	_	0	က	0	0	0	0	0	0	0	0				ER	Sv.	12	17		ω ς -	ر بر	12		ω	_	_	_	~	 	_	
CAREER	5B	32	1	Ξ	2	20	∞	20	53	33	22	က	_	7	_	9	0	_	0	0	0	0				CAR	Ó	<u>ښ</u>	•	`	` `	_	, _		(,,	`	_	`	_		_	
	Ŧ	216	137	62	38	83	25	6	126	141	11	5	_	22	9	47	0	22	0	0	0	0					Sho	0	0	0	0 (ი ⊂	0	0	0	0	0	0	0	00	0	
	~	134	8	30	17	43	27	25	63	97	62	∞	9	တ	က	19	_	17	0	0	0	0					ဗ္ပ	0	_	0	- -	1 C	0	0	0	0	0	0	0	0	0	
		`							437										0	0	0	0										0 € C							4	~ c	⊃ ∽	
																			-	-	Ģ	o O					Apr	ഒ	4	(C)	₩ Ş	₹ ←	28	_	4	ω	₩	₩	2	32	,	
	တ်	199-18	132-11	62-5	42-3	80-7	62-5	101-9	137-11	169-14	122-10	33-1	25	53-2	7	76-3	24-	47-28	÷	÷	Ė	2					⋠	15-7	10-8	ج ا	8-15	ر- /ر- 1-0	7-1	9	<u>ჯ</u>	9	<u>-</u>	9- 8	က	-6	<u> </u>	
	Avg	.299	309	308	309	.278	.280	.276	.288	.265	.290	.259	.241	216	194	.261	000	.248	000	000	000	000			(g/		ERA	2.78	3.01	3.00	4.54	ر 4. د 5. د	4.01	3.86	5.82	4.32	5.21	4.18	5.96	5.28	12.00	
	Att	_		<u>∞</u>	4	4		က	က	_	7	_	0	_	2	0	0	0	-0	0	0	0	75	78	Earned run avg)		တ္ထ	89	62	28	8 6	0 m	54	=======================================	7	တ	1		9	9 ,		444 324
																		8	_			_	7		arned																	169
									27													0	324	447																		
									~														38		Sortec																	239
									22										O			0	165	185	games Sorted by																	720 783 783
	RBI	26	7	28	20	88	14	83	22	9	7	12	က	∞	2	7		0	0	0	0	0	259	224	(All ga		Ŧ	41	22	58	<u></u>	25	72	_	7	4	9	37	3	26	7 [533
	품	က	_	7	_	4	0	ß	2	_	7	0	0	_	0	0	0	0	0	0	0	0	25	33		Z	₽	40.1	72.2	28.2	40.2	7.101	71.1	4.2	17.1	<u>%</u>	19.0	26.1	22.2	14.2	0.0	4/8.2
ä	38	. 2	2	2	7	—	~	0	0	ж С	0	0	0	2	0	0	0	0	0		0		14	3 15		SEASON	S S	73	0	0	0		0	0	က	_	0	0	0	0		6
S	2B	15		10					12		(.,	.,	`	`	`							0		89				0	0	0	0 1	- c	. 0	0	0	0	0	0	0	0	_ _	- 4
	I	62	64	54	38	99	44	55	37	43	15	14	7	17	9	=	0	0	0	0	0	0	533	477			Sho		_	_	_	\ _			0	0	_	_	_	0		201
	~	33	43	22	17	33	20	22	23	22	7	∞	9	4	က	4	_	7	0	0	0	0	283	250			ည လ	0	4	0	m ·	1 C	ი	0	0	7	0	_	4	, ,		25
	AB	187	195	165	123	214	146	183	127	155	9	29	53	82	3	28	9	~	0	0	0	0	1814	1817			App GS	5 3	14		24	<u>+</u> ←	4	7	4	œ	3	17	9	ن ع		52 52 52
	G-GS	51-49	51-51	46-44	42-34	52-52	46-39	51-48	45-37	51-44	23-14	30-13	25-5	33-20	21-7	32-9	24-0	8-0	- -	1-1	9		52-52	52-52 1					~ !				_					~	~	<u> </u>		
														(,,					_	_															-0	5						33-19 19-33
	Š	.33,	.328	.32	300	õ.	8.	30	.291	.27	.25	.25	.24	218	16	9	<u>0</u> .	8.	00.	0.	00	000	.29	.26			ERA	2.90	3.10	3.14	3.32	ر 4. د 5. د	3.76	3.86	4.1	4.32	5.21	5.4	5.96	8.55	12.00	3.93 4.65
						>																																				
) L		>	e,Colby				Jake,	to.			an	.⊆	pher	. <u>≽</u>	<u>.</u> 0		_													_	×	.일	<u>0</u>		an		_	ıgut	
		rever	1, Johr	David	Indrev	nanse	loey	Brian	3	nouse	le,Dal	Zach	Ryan	s.Jord	t Colt	hristo	Andre	II,Dav	 z.Setl	J.Rvai	van	-der		Ś				yan	rett	Eder	Darin	אָר.ע. פאַרוּיַב קאַרוּיַב	z.Setl	Andre	stad,E	II,Dav	買	s,Jord	Ryan	,Heve	ger,	ဟ
	/er	20 Allen,Trever	18 Sewald, Johnny	28 Greer David	4 Snow, Andrew	37 Woodmansee,	5 Bielek, Joey	6 Serven Brian	14 Ybarra,RJ	Peevyhouse, Jake	17 Dinatale, Dalton	Cerbo Zach	25 Lillard Ryan	23 Aboites. Jordan	10 Gerhart Coltin	9 Beall, Christopher	Shaps, Andrew	Graybill, David	8 Martinez, Seth	49 Kellogg, Ryan	32 Burr Rvan	Erives, Éder	SE	Opponents			ē	32 Burr,Ryan	26 Lilek, Brett	Erives,Eder	15 Gillies,Darin	49 Kellogg, Kyall 35 Baca Tucker	8 Martinez.Seth	16 Shaps, Andrew	38 Melbostad, Eric	24 Graybill, David	46 Lingos, Eli	Aboites, Jorda	47 Hingst, Ryan	36 Bueno, Hever	29 Schneider, Grant	ı otais Opponents
	Player	20 /	18 5	28 C	4 S	37 V	5 B	S S	14 \	21 F	17 L	27 C		23 4	10 0	<u>Ф</u>	16 S	24 0	2	49 K	32 E	7 E	Totals	Opp			Player	32 E	26 L	7 E	15 0	24 25 7 7	8 8	16.5	38	24 (46 L	23 A	47 F	36 E		Oppor

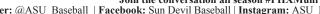


2015 GAMES SUMMARY

Score by Arizona S Opponent	State	igs	1 39 18	2 37 38	3 25 28	4 25 22	5 59 27	6 21 21	7 19 27	8 32 34	9 18 27	EX 8 8	2	o tal 283 250	
	1	Non-Cor Home Away Neu Day Nigh vs Lef	Overanference game y game itral sity game t game t starte	II e e s s e s s e s	33-19 17-10 16-9 25-11 8-8 0-0 10-8 23-11) 				After	tr t r 7 le tr r 8 le tr	ading ailing tied ading ailing ading ailing		25-6 6-7 2-6 22-5 4-9 7-5 24-2 2-11 7-6	
	vs Right starter 25-13 1-Run games 16-7 Hit 0 home runs 21-12 2-Run games 4-3 1 home run 10-4 5+Run games 6-4 2+ home runs 2-3 Extra innings 6-2 Shutouts 1-4 Opponent 0 home runs 21-8 1 home run 9-7 Scoring 0-2 runs 2-8 2+ HRs 3-4														
Shutouts 1-4 Opponent 0 home runs 21-8 1 home run 9-7 Scoring 0-2 runs 2-8 2+ HRs 3-4 3-5 runs 13-5 6-9 runs 14-6 Made 0 errors 13-3															
		1	0+ run	S	4-0)					1	errors error errors		13-3 13-7 7-9	
		oonent ((1	3-5 run 5-9 run	S S	5-2 23-5 5-10 0-2	5)					1	errors error errors		10-9 12-6 11-4	
	Ор	ed in 1s p. score Sco Opp. sco	ed in 1s ores firs	st st	16-8 3-6 22-9 11-10	5		(O Dut-	hit by	opp	onent onent e tied		24-6 8-11 1-2	
Record v Runs W-L	when 1 0 0-4	team so 1 0-1	cores: 2 2-3	3 0-0	4 5-		5 8-2	6 7-		7 6-1	8 -0		9 1-0	10+ 4-0	
Record v Runs W-L	when 6 0 1-0	1	2	r es: 3 11-2	4 7-		5 5-2	6 4-		7 1-4	8 -0		9)-4	10+ 0-2	
Record v Inn. W-L 1	1	leading 2 18-6	3	4	5 24		6 25-6	7 22-		8 24-2					
Record v Inn. W-L	when 1 1 2-5	2	after: 3 7-9	4 8-8	5 5-		6 6-7	7 4-		8 2-11					
Record v Inn. W-L 10	when 1 1 6-10	2	er: 3 9-4	4 9-4	5 4-		6 2-6	7 7-		8 7-6					
Current w Longest w Longest lo	vinning	g streak	: 5												

Home attendance : 107010 (35 dates avg = 3057)

Five -Time NCAA Champions (1965, 1967, 1969, 1977, 1981)
22 College World Series Appearances
21 Conference Championships
120 All-Americans
14 National Players of the Year
8 College Baseball Hall of Fame Members
400 Major League Baseball Draft Picks
102 Major Leaguers
49 Major League Baseball First-Round Draft Picks





2015 MISC. HITTING STATS

Multiple Hit Games	2	3	4	5+	Total	Multiple RBI Games	2	3	4	5+	Total
37 Woodmansee,Colby	18	3	-	-	21	37 Woodmansee,Colby	9	1	1	-	11
20 Allen,Trever	16	2	-	-	18	6 Serven,Brian	5	-	-	2	7
18 Sewald, Johnny	10	5	-	1	16	4 Snow, Andrew	5	1	-	-	6
28 Greer, David	10	5	-	-	15	14 Ybarra,RJ	5	1	-	-	6
6 Serven,Brian	7	5	-	1	13	20 Allen,Trever	5	1	-	-	6
5 Bielek,Joey	5	6	-	-	11	21 Peevyhouse,Jake	3	1	-	-	4
21 Peevyhouse,Jake	7	2	-	-	9	28 Greer, David	2	2	-	-	4
4 Snow, Andrew	7	2	-	-	9	18 Sewald, Johnny	3	1	-	-	4
14 Ybarra,RJ	3	3	1	-	7	9 Beall,Christopher	3	-	-	-	3
17 Dinatale, Dalton	4	-	-	-	4	5 Bielek,Joey	2	-	-	-	2
23 Aboites, Jordan	4	-	-	-	4	27 Cerbo,Zach	1	1	-	-	2
27 Cerbo,Zach	4	-	-	-	4	17 Dinatale, Dalton	1	-	-	-	1
9 Beall,Christopher	1	-	-	-	1	23 Aboites, Jordan	1	-	-	-	1
TEAM	96	33	1	2	132	TEAM	45	9	1	2	57

Hitting Streaks	Longest	Current	Reached Base Streaks Longe	st Current
20 Allen,Trever	18	2	18 Sewald, Johnny 26	7
28 Greer, David	13	-	20 Allen,Trever 21	2
4 Snow, Andrew	13	-	4 Snow, Andrew 20	-
6 Serven,Brian	10	4	21 Peevyhouse,Jake 15	-
37 Woodmansee, Colby	8	3	14 Ybarra,RJ 15	4
21 Peevyhouse,Jake	8	-	37 Woodmansee, Colby 14	9
18 Sewald, Johnny	7	7	28 Greer, David 13	-
5 Bielek,Joey	7	-	6 Serven, Brian 12	4
14 Ybarra,RJ	5	4	5 Bielek,Joey 9	-
17 Dinatale, Dalton	4	-	17 Dinatale, Dalton 5	-
23 Aboites, Jordan	4	-	23 Aboites, Jordan 4	-
27 Cerbo,Zach	3	1	27 Cerbo, Zach 4	1
25 Lillard,Ryan	3	-	25 Lillard,Ryan 3	-
10 Gerhart, Coltin	2	2	10 Gerhart, Coltin 3	3
9 Beall,Christopher	2	2	9 Beall, Christopher 2	2
·			32 Burr,Ryan 1	1



2015 TEAM-BY-GAME - BATTING

Date Opponent	Data	0	-1-	_		!	n.	21-	L	41.	L. L.	:	- 1-		h.b						_		l.h	
Feb 14 OKLAHOMA STATE 28 5 8 5 1 1 0 11 3 0 0 2 2 1 1 1 2 1 2 27 14 1 6 290 Feb 15 OKLAHOMA STATE 37 8 12 8 3 0 2 21 4 0 0 0 0 0 0 1 1 6 6 27 11 1 7 302 Feb 18 OKLAHOMA STATE 37 8 12 8 3 0 2 21 4 0 0 0 0 0 0 1 1 6 6 27 11 1 7 302 Feb 18 OKLAHOMA STATE 39 7 15 7 2 0 0 17 2 0 1 0 0 0 0 0 0 0 6 27 7 1 1 10 324 Feb 20 TCU 30 0 3 0 0 1 0 5 1 0 0 0 0 0 0 0 0 6 27 7 1 1 10 324 Feb 20 TCU 30 0 3 0 0 1 0 5 1 0 0 0 0 0 0 0 0 6 27 7 1 1 10 324 Feb 20 TCU 32 2 8 2 2 0 2 16 2 0 1 0 0 0 0 2 2 2 2 0 0 2 27 9 2 4 281 Feb 27 Feb 26 CSU BAKERSFIELD 30 5 10 5 1 0 1 14 5 2 1 0 0 0 1 1 1 0 0 2 2 2 2 0 0 2 27 9 2 4 281 Feb 27 PURDUE 41 15 17 14 2 1 0 21 1 16 5 0 0 1 0 0 0 0 2 2 6 27 14 2 10 282 Feb 27 PURDUE 41 15 17 14 2 1 0 21 1 16 5 0 0 1 0 0 0 2 2 6 27 14 2 10 282 Feb 27 PURDUE 41 15 17 14 2 1 0 21 1 0 21 3 0 2 0 0 1 1 1 0 5 27 9 2 7 298 Feb 28 GONZAGA 32 5 13 3 2 0 0 15 1 0 1 2 0 0 1 1 3 3 27 11 0 5 307 Mar 06 LONG BEACH STATE 33 6 13 6 4 1 0 19 1 0 1 0 1 0 0 2 5 27 11 1 5 314 Mar 07 LONG BEACH STATE 33 2 8 2 0 0 0 8 3 0 1 1 1 1 0 0 0 2 5 27 11 1 5 307 Mar 08 LONG BEACH STATE 33 9 9 9 0 1 1 1 14 3 0 2 1 1 0 1 1 0 0 9 27 17 0 9 309 Mar 08 LONG BEACH STATE 33 9 8 0 1 0 1 1 1 1 0 0 1 0 0 2 5 27 14 1 5 5 307 Mar 16 LONG BEACH STATE 33 1 0 8 0 1 1 1 1 1 0 0 0 3 27 11 0 7 307 Mar 16 LONG BEACH STATE 33 0 8 0 1 0 1 1 1 1 0 0 0 2 5 27 14 1 5 5 307 Mar 16 LONG BEACH STATE 33 9 9 9 0 1 1 1 14 3 0 2 2 1 2 0 0 0 0 5 27 12 1 5 307 Mar 16 LONG BEACH STATE 33 9 9 9 0 1 1 1 14 3 0 2 2 1 2 0 0 0 0 5 27 12 1 5 307 Mar 16 10 10 10 10 1 1 1 1 1 1 1 1 1 1 1 1												100			nop 1				12	3∪ bo			100	avg 203
Feb 15 OKLAHOMA STATE 37 8 12 8 3 0 2 21 4 0 0 0 0 0 0 1 1 6 27 7 11 1 7 302 Feb 20 TCU 30 7 15 7 2 0 0 17 2 0 0 1 0 0 0 0 0 0 6 27 7 1 1 1 0 324 Feb 20 TCU 28 7 7 7 7 1 0 1 1 11 1 0 0 0 0 0 0 0 0 5 27 12 2 4 286 Feb 21 TCU 28 7 7 7 7 1 0 1 1 11 1 1 0 0 0 0 0 2 2 0 2 2 2 7 9 2 4 281 Feb 22 TCU 28 7 7 7 7 1 0 1 1 1 1 1 1 0 0 0 0 0 2 2 0 0 2 2 7 9 2 4 281 Feb 22 TCU 28 7 8 0 1 1 1 1 1 1 0 0 0 0 0 2 2 0 0 2 2 7 9 2 4 281 Feb 22 TCU 4 1 1 1 1 1 1 0 0 0 0 0 2 0 0 0 7 27 11 2 6 2 77 Feb 26 CSU BAKERSFIELD 36 4 10 2 3 0 1 1 6 5 0 0 1 1 0 1 0 1 2 2 7 18 1 2 6 277 Feb 27 CSU BAKERSFIELD 36 4 10 2 3 0 1 1 6 5 0 0 0 1 1 0 0 0 0 2 6 27 7 1 1 2 2 6 277 Feb 27 CSU BAKERSFIELD 36 4 10 2 3 0 1 1 6 5 0 0 0 1 1 0 0 0 0 2 2 6 27 8 9 2 7 298 Feb 28 GONZAGA 32 5 13 3 3 2 0 1 1 6 5 0 0 0 1 1 0 1 0 1 0 0 0 0 2 5 27 1 1 2 1 0 282 Feb 28 GONZAGA 32 5 13 3 3 2 0 0 1 1 6 5 0 0 0 1 1 0 1 0 1 0 0 0 2 5 27 9 1 0 2 82 Feb 28 GONZAGA 32 5 13 3 3 2 0 0 1 1 1 0 1 0 1 2 0 0 0 1 3 3 3 27 11 0 5 307 Mar 14 Mar 07 LONG BEACH STATE 33 2 8 8 2 0 0 0 1 8 3 0 1 1 0 1 0 1 1 0 1 0 0 2 2 5 27 11 1 5 314 Mar 07 LONG BEACH STATE 33 9 9 9 0 1 1 1 4 3 0 2 1 2 0 0 0 1 3 3 3 27 11 0 5 307 Mar 11 UNLV 31 5 1 1 5 0 1 0 1 0 1 3 3 0 1 1 0 1 0 1 0 0 0 2 5 27 12 1 5 307 Mar 14 4 0 REGON STATE 31 0 8 0 1 0 0 0 9 1 1 1 4 3 0 0 1 0 2 1 1 0 0 3 27 7 8 0 9 300 Mar 14 0 REGON STATE 37 0 8 0 1 0 0 0 1 1 1 0 1 0 0 3 27 7 8 0 1 9 300 Mar 14 0 REGON STATE 37 4 13 4 3 1 0 18 2 0 0 0 1 1 1 0 1 0 1 3 3 27 11 2 7 307 Mar 14 10 REGON STATE 37 6 1 0 0 0 0 0 0 0 1 1 1 0 0 0 0 0 0 0 0						-		-				١		-	1	1	-	-		27	•	1		
Feb 18 OKLAHOMA 39 7 15 7 2 0 0 17 2 0 1 0 0 0 0 0 6 27 7 1 1 10 324 Feb 20 TCU 30 0 3 0 3 0 0 1 0 5 1 1 0 0 0 0 0 0 0 6 27 7 7 1 10 13 324 Feb 21 TCU 32 2 8 7 7 7 1 10 11 11 1 0 0 0 0 2 2 2 2 0 0 2 27 9 2 4 281 Feb 21 TCU 32 2 8 2 2 0 2 16 2 0 1 1 1 0 0 0 7 27 11 2 6 277 Feb 26 CSU BAKERSFIELD 30 5 10 5 1 0 5 1 1 0 1 14 5 2 1 1 0 0 0 0 1 2 2 2 7 8 1 7 283 Feb 27 CSU BAKERSFIELD 30 5 10 5 1 0 5 1 1 0 1 14 5 2 1 1 0 0 0 0 1 2 2 2 7 8 1 7 283 Feb 27 CSU BAKERSFIELD 30 5 10 5 1 0 5 1 1 0 1 14 5 2 1 1 0 0 0 0 1 1 2 2 2 7 8 8 1 7 283 Feb 27 CSU BAKERSFIELD 30 5 10 5 1 0 5 1 1 0 1 14 5 2 1 1 0 0 0 0 1 1 2 2 2 7 8 8 1 7 283 Feb 27 CSU BAKERSFIELD 30 5 10 5 1 0 5 1 1 0 1 14 5 2 1 1 0 0 0 0 1 1 2 2 2 7 8 8 1 7 283 Feb 27 CSU BAKERSFIELD 30 5 10 5 1 0 5 1 1 6 5 5 0 0 1 1 0 0 0 0 1 2 2 2 27 8 8 1 7 283 Feb 27 CSU BAKERSFIELD 30 5 10 5 1 0 5 1 1 6 5 5 0 0 1 1 0 1 0 0 0 1 2 2 2 7 8 8 1 7 283 Feb 27 CSU BAKERSFIELD 30 5 10 5 1 0 5 1 1 6 5 1 0 0 1 1 16 5 2 1 1 0 0 0 0 0 1 2 2 2 27 8 8 1 7 283 Feb 27 CSU BAKERSFIELD 30 5 10 5 1 1 1 1 1 1 1 1 1 1 1 1 1 1 1 1													-			Ų						1		
Feb 20 TCU 30 0 3 0 0 1 0 5 5 1 0 0 0 0 0 0 0 0 5 27 12 2 4 286 Feb 21 TCU 28 7 7 7 1 0 1 1 11 1 0 0 0 0 2 2 2 0 2 77 12 2 4 286 Feb 22 TCU 32 2 8 2 2 0 2 16 2 0 1 1 1 1 1 0 0 0 0 7 27 11 2 6 277 Feb 26 CSU BAKERSFIELD 36 4 10 2 3 3 0 1 1 16 5 0 0 1 1 0 0 0 1 2 2 77 8 1 7 2 2 4 281 Feb 27 CSU BAKERSFIELD 36 4 10 2 3 3 0 1 1 16 5 0 0 1 1 0 0 0 0 2 6 27 14 2 10 282 Feb 27 CSU BAKERSFIELD 36 4 10 2 3 3 0 1 1 16 5 0 0 1 1 0 0 0 0 2 6 27 14 2 10 282 Feb 27 CSU BAKERSFIELD 36 4 10 2 3 3 0 1 1 16 5 0 0 1 1 0 0 0 0 2 6 27 14 2 10 282 Feb 28 GONZAGA 32 5 13 3 2 5 13 3 0 1 0 15 1 0 1 2 0 0 1 1 0 0 2 5 27 9 2 7 288 Feb 28 GONZAGA 32 5 13 3 0 1 0 16 5 1 0 0 1 5 1 0 0 1 0 0 0 0 5 27 9 2 7 2 307 Mar 08 LONG BEACH STATE 33 9 1 9 9 0 1 1 1 4 3 0 0 2 1 1 0 0 0 2 5 27 11 1 0 5 .307 Mar 08 LONG BEACH STATE 33 9 1 9 9 0 1 1 1 4 3 0 0 2 1 1 1 1 0 0 0 2 5 27 11 1 0 5 .307 Mar 11 UNLV 31 5 11 5 0 1 0 0 1 0 1 0 1 0 1 0 0 2 5 27 11 0 5 .314 Mar 13 ORECON STATE 31 0 8 8 0 1 0 0 0 9 1 1 0 1 0 1 1 1 0 0 0 3 27 8 0 9 310 Mar 18 Mar 13 ORECON STATE 37 4 13 4 3 1 0 8 2 0 1 0 1 8 2 0 0 0 1 1 1 1 1 0 0 0 3 27 8 0 9 310 Mar 18 Mar 14 CRECON STATE 37 4 13 4 3 1 0 8 2 0 0 0 7 7 7 0 0 1 1 1 1 0 0 0 3 27 8 0 9 310 Mar 18 Mar 14 CRECON STATE 30 4 8 1 1 0 0 0 9 9 0 1 1 1 4 2 0 0 0 1 1 5 27 14 0 12 .309 Mar 18 CRECON STATE 37 4 13 4 3 1 0 8 2 0 0 0 7 7 7 0 0 0 1 1 1 1 0 0 2 2 7 11 0 1 2 2 7 16 1 8 .306 Mar 18 MS MEM MEXICO 30 4 8 4 1 0 0 0 9 9 0 1 1 1 4 2 0 0 0 1 1 5 27 14 0 12 .309 Mar 18 CRECON STATE 30 7 7 7 7 0 0 0 0 7 7 7 0 0 0 1 1 1 1 1							•	-				-	1	•	•	-	•		-			1	•	
Feb 21						-		1	-		1	-	'n	•	•	•	-	-	-			2		
Feb 22 TCU Feb 22 TCU Feb 26 CSU BAKERSFIELD 30 5 10 5 11 0 1 14 5 2 1 10 0 0 0 7 27 11 2 6 277 Feb 26 CSU BAKERSFIELD 36 4 10 2 3 0 1 1 14 5 2 1 0 0 0 1 2 2 27 8 1 7 283 Feb 27 CSU BAKERSFIELD 36 4 10 2 3 0 1 1 16 5 0 0 1 1 0 0 0 0 2 6 6 27 14 2 10 283 Feb 27 PURDUE 41 15 17 14 2 1 0 21 3 0 2 1 0 2 1 0 0 0 1 1 0 0 0 2 6 6 27 14 2 10 283 Feb 28 GONZAGA 32 5 13 3 2 2 0 0 1 15 1 0 21 2 0 0 1 1 0 0 5 27 9 2 7 298 Feb 28 GONZAGA 32 5 13 3 3 2 0 0 1 15 1 0 1 0 1 2 0 0 1 1 0 0 5 27 12 1 0 5 307 Mar 08 LONG BEACH STATE 33 6 13 6 4 1 0 19 1 0 1 0 1 0 0 2 5 27 11 1 0 5 307 Mar 08 LONG BEACH STATE 33 9 9 9 9 0 1 1 1 4 3 3 0 2 1 0 2 1 2 0 0 0 1 5 3 0 3 0 2 0 0 1 1 0 0 0 9 2 7 17 0 9 .309 Mar 08 LONG BEACH STATE 33 1 5 11 5 0 1 0 1 0 13 3 3 0 1 1 0 1 0 0 0 9 2 7 17 0 9 .309 Mar 08 LONG BEACH STATE 33 1 5 11 5 0 1 0 1 0 13 3 3 0 1 1 0 1 0 0 0 9 2 7 17 0 9 .309 Mar 08 LONG BEACH STATE 31 0 8 0 1 0 0 1 0 1 3 3 0 0 1 1 0 0 0 3 27 11 2 1 5 .307 Mar 11 UNLY 31 5 11 5 0 1 0 1 0 13 3 0 0 1 0 0 0 3 27 11 2 1 5 .307 Mar 13 OREGON STATE 31 0 8 0 1 0 0 0 9 1 1 0 0 1 1 1 0 0 0 3 27 11 2 7 .309 Mar 14 STATE 31 0 8 0 1 0 0 0 9 1 1 1 0 1 1 1 0 0 0 3 27 11 2 1 2 7 .309 Mar 15 OREGON STATE 30 7 7 7 7 0 0 0 0 7 7 7 0 0 1 1 1 1 0 0 0 3 27 11 0 2 7 .304 Mar 12 OREGON STATE 30 7 7 7 7 0 0 0 0 7 7 7 0 0 1 1 1 1 0 0 1 2 2 7 16 1 8 .306 Mar 18 NEW MEXICO 30 4 8 4 1 0 0 9 9 9 0 1 1 1 4 2 0 0 1 1 5 27 16 1 8 .306 Mar 18 DEW MEXICO 30 7 8 5 1 0 0 0 9 9 9 0 1 1 1 1 0 1 0 1 2 2 7 16 1 8 .306 Mar 20 at Oregon 31 1 6 1 1 0 0 7 7 1 0 0 1 1 1 0 0 2 2 0 1 8 27 8 0 9 .295 Mar 22 at Oregon 30 2 5 1 0 0 0 5 2 1 0 0 1 0 0 1 1 1 1 1 1 1 1 1 1 1 1 1				-			1	'n	-		1		-	•	-		-	-	-				•	
Feb 26 CSU BAKERSFIELD 30 5 10 5 10 5 1 0 1 14 5 2 1 0 0 0 1 1 2 2 27 8 1 7 7283 Feb 27 CSU BAKERSFIELD 31 5 10 5 1 0 1 14 5 2 1 0 0 0 0 1 2 2 6 27 14 2 10 282 Feb 27 PURDUE 41 15 17 14 2 1 0 21 3 0 0 2 0 0 1 1 1 0 5 27 9 2 7 298 Feb 28 GONZAGA 32 5 13 3 2 0 0 15 1 0 1 0 1 0 0 0 0 2 6 27 19 2 7 298 Feb 28 GONZAGA 33 6 13 3 6 4 1 0 19 1 0 1 0 1 0 0 0 0 2 5 27 9 2 7 298 Feb 28 GONZAGA 33 6 13 3 6 4 1 0 19 1 0 0 1 0 1 0 0 0 2 5 27 11 0 5 307 Feb 27 CONG BEACH STATE 33 6 13 6 4 1 0 19 1 1 0 1 0 0 0 2 5 5 27 11 1 5 314 Feb 28 GONZAGA 33 9 9 9 0 1 1 1 1 1 1 1 1 1 1 1 1 1 5 314 Feb 28 GONZAGA 33 9 9 9 0 1 1 1 1 1 1 1 1 1 1 1 0 0 0 9 27 17 7 0 9 309 Feb 28 GONZAGA 33 9 9 9 0 1 1 1 1 1 1 1 1 1 1 1 1 0 0 0 9 27 17 7 0 9 309 Feb 28 GONZAGA 33 9 9 9 0 1 1 1 1 1 1 1 1 1 1 1 1 1 1 1 1							2	-				-	-	1				-					-	
Feb 27 CSU BAKERSFIELD 36 4 10 2 3 0 1 16 5 0 0 1 0 0 0 2 6 27 14 2 10 282 Feb 28 GONZAGA Feb 29 Feb 28 GONZAGA							1						1	Ó										
Feb 27							3						'n	1									-	
Feb 28 GONZAGA Mar 06 LONG BEACH STATE Mar 33 6 13 3 2 0 0 0 15 1 0 1 2 0 0 0 1 3 3 27 11 0 5 307 Mar 07 LONG BEACH STATE Mar 07 LONG BEACH STATE Mar 08 LONG BEACH STATE Mar 08 LONG BEACH STATE Mar 09 0 0 1 1 14 3 0 0 2 1 1 0 0 0 9 27 17 0 9 309 Mar 08 LONG BEACH STATE Mar 11 UNLV Mar 13 OREGON STATE Mar 14 0 10 10 0 0 9 1 1 0 0 0 5 27 12 1 5 307 Mar 13 OREGON STATE Mar 14 0 10 10 0 0 9 1 1 0 0 1 1 0 0 0 3 27 18 0 9 310 Mar 13 OREGON STATE Mar 14 0 10 10 0 0 9 1 1 0 0 1 1 0 0 0 3 27 11 2 7 307 Mar 15 OREGON STATE Mar 14 0 10 0 0 9 1 1 0 0 1 1 0 0 0 3 27 11 2 7 307 Mar 15 OREGON STATE Mar 16 OREGON STATE Mar 17 0 0 0 0 0 7 7 0 0 0 1 1 1 0 1 1 0 1 1 2 27 16 1 8 306 Mar 18 NEW MEXICO Mar 18 10 0 0 9 9 9 0 0 1 1 1 0 0 1 1 1 0 1 1 2 27 16 1 1 8 306 Mar 18 NEW MEXICO Mar 18 10 0 0 0 9 9 9 0 0 1 1 1 0 0 1 1 1 0 1 2 27 16 1 1 8 306 Mar 18 NEW MEXICO Mar 18 10 0 0 0 0 0 0 0 1 1 1 2 2 7 7 307 Mar 14 Oregon Mar 15 OREGON STATE Mar 17 0 0 0 0 0 7 7 0 0 0 1 1 1 0 0 1 2 2 7 12 1 1 2 7 307 Mar 16 OREGON STATE Mar 17 0 0 0 0 0 7 7 0 0 0 1 1 1 0 0 1 2 2 7 12 1 1 3 306 Mar 18 NEW MEXICO Mar 18 10 0 0 0 9 9 9 0 1 1 1 1 0 0 1 1 2 2 7 16 1 1 8 306 Mar 18 NEW MEXICO Mar 18 10 0 0 0 0 0 0 0 0 0 0 0 0 0 0 0 0 0											-			Ó	-	1	1							
Mar 06 LONG BEACH STATE 33 6 13 6 4 1 0 19 1 0 1 0 1 0 0 2 5 27 11 1 5 314 Mar 07 CLONG BEACH STATE 33 2 8 2 0 0 0 0 8 3 0 1 1 1 1 1 0 0 0 9 27 17 0 9 3007 Mar 11 UNLV 31 5 11 5 0 1 1 0 13 3 0 1 1 0 2 1 1 0 0 3 27 11 2 1 5 307 Mar 11 UNLV 31 5 11 5 0 1 1 0 1 3 0 1 0 1 0 1 1 1 0 0 3 27 11 2 1 5 307 Mar 11 UNLV 31 5 11 5 0 1 1 0 1 3 0 1 1 0 2 1 1 0 0 3 27 11 2 1 5 307 Mar 11 UNLV 31 5 11 5 0 1 1 0 1 3 0 1 1 0 2 1 1 0 0 3 27 11 2 7 307 Mar 14 OREGON STATE 37 4 13 4 3 1 0 1 8 2 0 0 0 0 2 1 0 1 5 27 14 0 12 309 Mar 15 0REGON STATE 37 4 13 4 3 1 0 1 8 2 0 0 0 0 2 1 0 1 5 27 14 0 12 309 Mar 15 0REGON STATE 37 4 13 4 3 1 0 1 8 2 0 0 0 0 2 1 0 1 5 27 14 0 12 309 Mar 15 0REGON STATE 37 4 13 4 3 1 0 1 8 2 0 0 0 0 1 1 1 1 0 1 2 27 16 1 8 306 Mar 18 NEW MEXICO 30 4 8 4 1 0 0 0 9 4 0 2 0 0 1 1 1 1 0 1 2 27 16 1 8 306 Mar 18 NEW MEXICO 30 4 8 4 1 0 0 0 9 4 0 2 0 0 0 1 1 1 5 27 7 7 2 7 304 Mar 22 1 0 10 0 0 0 1 1 1 5 27 7 7 2 7 304 Mar 22 1 0 10 0 0 0 0 1 1 1 5 27 7 7 2 7 304 Mar 22 1 0 0 0 0 0 0 0 0 0 0 0 0 0 0 0 0 0														•		'n	1							
Mar 07 LONG BEACH STATE 33 2 8 2 0 0 0 0 8 3 0 1 1 1 1 0 0 0 9 27 17 0 9 309 Mar 08 LONG BEACH STATE 33 9 9 9 0 1 1 14 3 0 0 2 1 1 0 0 0 5 27 12 1 5 309 Mar 11 UNLV 31 5 11 5 0 1 1 0 1 0 13 3 0 1 0 0 0 5 27 12 1 5 309 Mar 11 UNLV 31 5 11 5 0 1 1 0 1 0 1 3 3 0 1 1 0 2 1 1 0 0 3 27 8 0 9 310 Mar 13 OREGON STATE 31 0 8 0 1 0 0 9 1 1 0 0 1 1 1 0 0 1 1 0 0 3 27 11 2 7 300 Mar 13 OREGON STATE 31 0 8 0 1 0 0 9 1 1 0 0 1 1 1 0 0 1 2 1 1 0 0 3 27 11 2 7 300 Mar 15 OREGON STATE 30 7 7 7 7 0 0 0 0 7 7 7 0 0 0 1 1 1 0 0 1 2 2 7 16 1 8 306 Mar 18 NEW MEXICO 30 4 8 4 1 1 0 0 9 9 4 0 2 0 0 0 1 1 5 27 14 0 12 309 Mar 12 1 40 Tegon 30 2 5 1 0 0 0 0 5 4 0 2 0 0 0 1 1 5 27 7 4 0 1 1 301 Mar 21 40 Tegon 31 1 6 1 1 0 0 0 5 4 0 2 0 2 2 0 0 1 8 27 8 0 9 .295 Mar 22 40 Tegon 31 1 6 1 1 0 0 0 5 4 0 2 0 2 2 0 0 1 8 27 8 0 9 .295 Mar 22 40 Tegon 31 1 6 1 1 0 0 0 7 1 0 0 1 0 1 0 1 0 2 2 0 1 8 27 8 0 9 .295 Mar 22 40 Tegon 31 1 6 6 1 1 0 0 0 7 1 0 0 1 0 1 0 1 0 2 2 0 1 8 27 8 0 9 .295 Mar 22 40 Tegon 31 1 6 6 1 1 0 0 0 7 1 0 0 1 0 1 0 1 2 2 7 12 1 12 29 Mar 27 STANFORD 34 7 12 7 4 0 0 16 7 7 0 1 0 1 1 1 2 2 1 2 2 7 12 1 12 29 Mar 28 STANFORD 34 7 12 7 4 0 0 16 7 0 1 0 1 1 1 2 2 1 2 2 7 12 1 12 29 Mar 34 Mar 28 STANFORD 36 14 14 1 2 0 0 0 3 2 3 3 3 9 0 0 0 0 0 0 0 0 1 1 3 2 7 13 1 7 300 Mar 31 NEW MEXICO STATE 34 7 11 7 7 2 1 2 2 21 4 0 3 0 0 0 0 0 0 0 0 1 1 3 2 7 13 1 7 300 Mar 31 NEW MEXICO STATE 34 7 11 7 7 2 1 2 2 2 1 4 0 3 0 0 0 0 0 0 0 0 0 7 3 6 14 1 6 6 294 Apr 03 at Utah 35 5 9 4 2 0 0 1 14 4 4 0 1 0 0 0 7 7 3 6 14 1 6 294 Apr 03 at Utah 35 5 9 4 2 0 0 1 14 4 0 1 0 0 0 1 0 0 0 0 0 7 7 1 0 0 0 1 1 0 0 0 1 0 0 0 0								1		19	i	-			-				-					
Mar 10								Ò	-		3	•	i	1	1	•	•		-			ò		
Mar 11							•	1	•		-	-		1	•		•	•	·			-		
*Mar 13 OREGON STATE 31 0 8 0 1 0 0 9 1 1 0 1 1 1 0 0 0 3 27 11 2 7 307 *Mar 14 OREGON STATE 37 4 13 4 3 1 0 1 0 18 2 7 0 0 0 1 1 1 1 0 0 1 5 27 14 0 12 309 *Mar 15 OREGON STATE 30 7 7 7 7 0 0 0 0 7 7 0 0 1 1 1 1 0 1 2 27 16 1 8 306 Mar 18 NEW MEXICO 30 4 8 4 1 0 0 0 9 4 0 2 0 0 0 1 1 5 27 7 7 2 7 304 *Mar 21 at Oregon 33 7 8 5 1 0 0 0 9 9 0 1 1 4 2 0 1 9 30 7 1 11 301 *Mar 22 at Oregon 31 1 6 1 1 0 0 0 7 7 0 1 0 1 1 0 1 1 0 24 8 2 5 295 *Mar 22 at Oregon 31 1 6 1 1 0 0 0 7 7 0 1 0 1 1 0 1 1 1 0 24 8 2 5 291 *Mar 28 STANFORD 34 7 12 7 4 0 0 16 7 0 1 0 1 1 2 1 2 27 14 1 12 293 *Mar 28 STANFORD 37 6 10 5 3 1 0 15 5 0 1 4 1 1 1 1 1 2 2 27 14 0 5 296 *Mar 31 NEW MEXICO STATE 34 7 11 7 2 1 2 21 4 0 3 0 0 1 0 1 1 1 1 2 2 7 13 1 7 300 *Mar 31 NEW MEXICO STATE 34 7 11 7 2 1 2 21 4 0 3 0 0 1 0 0 0 0 0 0 0 0 0 0 0 0 0 0 0							-	i				-		Ò		1		-	•					
*Mar 14 OREGON STATE 37 4 13 4 3 1 0 18 2 0 0 0 0 2 1 0 1 5 27 14 0 12 309 *Mar 15 OREGON STATE 30 7 7 7 7 0 0 0 0 7 7 7 0 0 0 1 1 1 0 1 2 27 16 1 8 3.06 *Mar 18 NEW MEXICO 30 4 8 4 1 0 0 0 9 9 0 0 1 1 1 4 2 0 1 1 5 27 7 2 7 3.04 *Mar 20 at Oregon 33 7 8 5 1 0 0 9 9 0 1 1 4 2 2 0 1 9 30 7 1 11 3.01 *Mar 21 at Oregon 30 2 5 1 0 0 0 0 5 4 0 2 0 2 2 0 1 8 27 8 0 9 295 *Mar 22 at Oregon 31 1 6 1 1 0 0 0 7 1 0 0 1 0 0 1 1 1 0 0 2 4 8 2 5 291 *Mar 22 at Oregon 31 1 6 1 1 0 0 0 7 1 0 0 1 0 1 0 0 1 1 1 0 2 4 8 2 5 2 291 *Mar 23 STANFORD 34 7 12 7 4 0 0 16 7 0 1 0 1 1 1 2 1 2 2 7 12 1 12 293 *Mar 28 STANFORD 34 7 12 7 4 0 0 16 7 0 1 0 1 1 1 2 1 2 2 7 12 1 12 293 *Mar 29 STANFORD 36 14 14 12 0 0 3 2 33 9 0 0 0 0 0 0 0 1 1 2 2 7 12 1 1 7 300 *Apr 02 at Utah 43 5 7 4 1 1 1 1 1 1 1 1 1 1 1 2 2 7 14 0 0 5 296 *Apr 02 at Utah 43 5 7 4 1 1 1 1 1 1 1 1 1 1 1 2 2 7 14 0 1 2 8 294 *Apr 03 at Utah 42 6 12 4 3 1 0 17 3 1 0 0 1 1 0 0 0 1 1 1 0 0 0 7 3 6 14 1 6 2 94 *Apr 04 at Utah 42 6 12 4 3 1 0 17 3 1 0 0 1 1 0 0 0 1 1 1 0 0 0 1 1 3 27 13 1 7 300 *Apr 07 at UNLV 38 6 13 5 2 0 0 15 5 0 1 1 1 1 0 0 0 1 1 0 0 2 7 9 1 1 1 6 304 *Apr 12 ARIZONA 34 1 3 16 10 6 0 0 22 6 0 1 1 1 1 0 0 0 1 1 0 2 7 9 0 1 0 303 *Apr 14 ARIZONA 34 1 3 16 10 6 0 0 22 6 0 1 1 1 0 0 0 1 1 0 2 7 9 0 1 0 303 *Apr 17 at Washington 32 4 7 4 2 1 1 14 1 0 0 0 1 0 0 0 0 1 1 0 0 0 1 1 0 2 2 3 00 *Apr 18 at Washington 32 4 7 4 2 1 1 14 1 0 0 0 1 0 0 0 0 1 1 0 0 0 1 1 0 0 0 1 0				-			1	Ò	•		1	1	Ò	1	1	1	Ò	•	•					
*Mar 15						-	3			-	ż	Ò	-	ò	2	- i	-		-					
Mar 18 NEW MEXICO 30 4 8 4 1 0 0 0 9 4 0 2 0 0 0 0 1 1 5 27 7 7 2 7 .304 *Mar 20 at Oregon 33 7 8 5 1 0 0 0 9 9 0 1 1 4 2 0 1 9 30 7 1 11 .301 *Mar 21 at Oregon 31 1 6 1 1 0 0 7 7 1 0 0 1 1 0 0 1 1 1 0 24 8 2 5 .291 *Mar 22 at Oregon 31 1 6 1 1 0 0 7 7 1 0 0 1 0 1 1 1 1 0 24 8 2 5 .291 *Mar 22 at Oregon 31 1 6 1 1 0 0 7 7 1 0 0 1 1 0 1 1 1 1 0 24 8 2 5 .291 *Mar 27 STANFORD 34 7 12 7 4 0 0 16 7 0 1 0 1 1 1 2 1 2 27 12 1 12 .293 *Mar 28 STANFORD 37 0 1 1 1 2 7 2 1 2 2 1 1 1 1 1 1 1 1 1 1 1					7	-			-			-	-	1	1	1	-	1	•					
*Mar 20 at Oregon 33 7 8 5 1 0 0 0 9 9 0 1 1 4 4 2 0 1 9 30 7 1 11 301 *Mar 21 at Oregon 31 1 6 1 1 0 0 7 7 1 0 0 1 1 0 0 1 1 1 0 24 8 2 7 8 0 9 295 *Mar 22 at Oregon 31 1 6 1 1 0 0 7 7 1 0 0 0 1 0 0 1 1 1 1 0 24 8 2 7 8 0 9 295 *Mar 28 STANFORD 34 7 12 7 4 0 0 16 7 0 1 0 1 1 1 2 1 2 27 14 0 5 296 *Mar 29 STANFORD 36 14 14 12 0 0 3 2 3 9 0 0 0 0 0 0 0 1 3 27 13 1 7 300 *Mar 31 NEW MEXICO STATE 34 7 11 7 2 1 2 21 4 0 3 0 1 0 1 0 1 0 0 1 3 27 13 1 7 300 *Mar 31 NEW MEXICO STATE 34 7 11 7 2 1 2 21 4 0 3 0 0 1 0 1 0 0 0 7 36 14 1 6 2 8 294 *Apr 02 at Utah 43 5 7 4 1 1 1 1 3 4 0 3 0 0 0 0 0 0 0 0 7 36 14 1 6 2 8 294 *Apr 03 at Utah 42 6 12 4 3 1 0 17 3 1 0 2 1 0 0 0 1 0 0 8 24 15 2 8 293 *Apr 04 at Utah 42 6 12 4 3 1 0 17 3 1 0 2 1 0 0 0 1 1 0 0 1 6 24 2 1 11 2 8 293 *Apr 07 at UNLV 38 6 13 5 2 0 0 15 5 0 1 1 1 1 0 0 1 6 24 2 1 11 2 8 293 *Apr 11 ARIZONA 34 5 14 5 2 0 0 1 19 1 0 1 0 0 0 0 0 1 1 0 2 7 9 0 1 0 303 *Apr 12 ARIZONA 34 13 16 10 6 0 0 0 22 6 0 1 1 1 1 0 0 1 1 0 2 7 9 0 1 0 303 *Apr 13 ARIZONA 34 13 16 10 6 0 0 0 22 6 0 1 1 0 0 1 1 1 0 0 2 7 9 0 1 0 303 *Apr 14 Washington 38 7 11 6 4 0 1 18 2 0 0 1 0 0 0 1 1 0 0 1 1 0 2 7 9 0 10 303 *Apr 18 at Washington 38 7 11 6 4 0 1 18 2 0 0 1 1 0 0 0 0 0 0 1 1 0 0 1 2 7 9 0 10 303 *Apr 24 TENNESSEE TECH 34 6 10 6 0 0 0 0 10 4 0 2 0 1 1 0 0 0 1 1 0 0 1 2 7 9 0 10 303 *Mar 28 STANFORD 36 1 1 1 1 1 1 1 1 1 1 1 1 1 1 1 1 1 1					8		1					•		Ò	Ó	Ò	1	i						
*Mar 21 at Oregon 31 1 6 1 1 0 0 0 5 4 0 2 0 2 2 0 1 8 27 8 0 9 295 *Mar 22 at Oregon 31 1 6 1 1 0 0 0 7 1 0 0 1 1 0 0 1 1 1 0 24 8 2 5 291 *Mar 27 STANFORD 34 7 12 7 4 0 0 16 7 0 1 0 1 1 1 2 1 2 27 12 1 12 293 *Mar 28 STANFORD 27 6 10 5 3 1 0 15 5 0 1 4 1 1 1 1 1 1 2 27 14 0 5 296 *Mar 29 STANFORD 36 14 14 12 0 0 3 23 9 0 0 0 0 0 0 0 1 3 3 27 13 1 7 300 *Mar 31 NEW MEXICO STATE 34 7 11 7 2 1 2 2 1 4 0 3 0 1 0 1 0 0 0 0 0 0 0 0 0 7 36 14 1 6 294 *Apr 02 at Utah 35 5 9 4 2 0 1 1 1 1 1 3 4 0 1 3 0 0 0 0 0 0 0 0 0 7 36 14 1 1 6 294 *Apr 03 at Utah 35 5 9 4 2 0 1 1 1 1 1 1 0 0 0 1 0 0 8 24 15 2 8 293 *Apr 04 at Utah 42 6 12 4 3 1 0 17 3 1 0 2 1 0 0 0 11 30 13 2 10 293 *Apr 07 at UNLV 38 6 13 5 2 0 0 15 5 0 1 1 1 1 0 0 0 1 6 24 2 1 1 1 295 *Apr 11 ARIZONA 34 5 14 5 2 0 0 1 15 5 0 1 1 1 1 0 0 0 1 6 24 2 1 1 1 295 *Apr 12 ARIZONA 34 13 16 10 6 0 0 22 6 0 1 1 0 1 0 0 2 1 1 0 3 27 11 1 6 304 *Apr 13 ARIZONA 34 2 9 2 1 1 0 0 10 4 0 2 0 0 1 1 1 0 0 0 1 1 0 27 9 0 10 303 *Apr 14 Washington 38 7 11 6 4 0 1 18 4 0 1 1 0 0 1 1 0 0 0 1 1 27 9 0 10 303 *Apr 18 at Washington 38 7 11 6 4 0 1 18 4 0 1 1 0 0 0 1 1 0 0 0 6 27 7 2 2 9 301 *Apr 24 TENNESSEE TECH 34 6 10 6 0 0 0 10 4 0 2 0 1 0 0 0 0 1 1 27 9 0 10 303 *Apr 24 TENNESSEE TECH 34 6 10 6 0 0 0 10 4 0 2 0 0 0 0 0 0 0 0 0 0 0 0 0 0 0 0					•		i				•	•		ĭ	•		Ó	1	•				•	
*Mar 22 at Oregon 31 1 6 1 1 0 0 7 7 1 0 0 1 1 1 0 24 8 2 5 291 *Mar 27 STANFORD 34 7 12 7 4 0 0 16 7 0 1 0 1 1 2 1 2 27 12 1 12 293 *Mar 28 STANFORD 27 6 10 5 3 1 0 15 5 0 1 4 1 1 1 1 1 2 27 14 0 5 298 *Mar 29 STANFORD 36 14 14 12 0 0 0 3 23 9 0 0 0 0 0 0 0 1 3 27 13 1 7 300 Mar 31 NEW MEXICO STATE 34 7 11 7 2 1 2 21 4 0 3 0 1 0 1 0 1 0 9 27 9 1 9 301 *Apr 02 at Utah 43 5 7 4 1 1 1 1 1 1 1 1 0 0 0 0 7 36 14 1 6 294 *Apr 03 at Utah 35 5 9 4 2 0 1 1 14 4 0 1 0 0 0 1 0 0 0 8 24 15 2 8 293 *Apr 04 at Utah 42 6 12 4 3 1 0 17 3 1 0 2 1 0 0 0 1 1 30 13 2 10 293 *Apr 14 ARIZONA 34 5 14 5 2 0 1 1 19 1 0 1 0 0 0 1 1 0 0 0 1 1 30 13 2 10 293 *Apr 11 ARIZONA 34 13 16 10 6 0 0 22 6 0 1 0 1 1 1 0 0 1 1 0 24 7 1 6 304 *Apr 12 ARIZONA 34 13 16 10 6 0 0 22 6 0 1 0 1 1 1 0 0 0 1 1 0 24 7 1 6 304 *Apr 13 ARIZONA 34 2 9 2 1 1 1 1 1 18 2 0 1 1 1 1 1 0 0 1 1 0 0 0 1 1 0 0 2 2 3 304 *Apr 14 ARIZONA 34 13 16 10 6 0 0 22 6 0 1 0 1 1 1 0 0 0 1 1 0 24 7 1 6 304 *Apr 17 at Washington 38 7 11 6 4 0 1 18 2 0 1 1 1 0 0 0 1 1 0 24 7 1 6 302 *Apr 18 at Washington 32 4 7 4 2 1 1 1 14 1 1 0 0 1 1 0 0 0 1 1 0 24 7 1 6 302 *Apr 18 at Washington 34 6 13 5 2 0 0 15 0 0 1 1 0 0 0 0 1 1 27 9 0 301 *Apr 22 at Arizona 37 6 13 5 2 0 0 15 0 0 1 1 0 0 0 0 1 1 2 7 9 0 301 *Apr 23 at Arizona 37 6 13 5 2 0 0 15 0 0 1 1 0 0 0 0 2 1 1 4 2 4 1 0 1 1 300 *Apr 24 TENNESSEE TECH 34 4 9 4 2 0 1 1 12 1 0 1 1 0 1 1 0 0 0 0 1 1 2 7 9 0 8 304 *Apr 28 at Arizona 37 4 13 3 2 0 0 15 5 0 0 0 1 1 1 0 0 0 0 1 2 7 9 0 8 304 *May 03 at California 33 5 7 5 5 2 0 1 15 5 0 0 0 1 1 1 0 0 0 0 1 2 7 4 0 4 302 *May 04 at California 33 5 7 7 5 2 0 0 15 5 0 0 0 1 1 1 2 1 2 3 2 4 8 1 8 304 *May 08 UCLA 61 5 16 5 16 5 2 0 0 18 2 0 0 0 0 1 1 1 2 8 51 30 5 9 300		•					0						2	Ó			Ō	1	8			0		
*Mar 27 STANFORD 34 7 12 7 4 0 0 16 7 0 1 0 1 1 2 1 2 27 12 1 12 293 *Mar 28 STANFORD 27 6 10 5 3 1 0 15 5 0 1 4 1 1 1 1 2 2 7 14 0 5 296 *Mar 29 STANFORD 36 14 14 12 0 0 3 23 9 0 0 0 0 0 0 0 1 3 27 13 1 7 300 Mar 31 NEW MEXICO STATE 34 7 11 7 2 1 2 21 4 0 3 0 1 0 1 0 1 0 9 27 9 1 9 301 *Apr 02 at Utah 43 5 7 4 1 1 1 1 1 3 4 0 3 0 0 0 0 0 0 0 7 36 14 1 6 294 *Apr 03 at Utah 35 5 9 4 2 0 1 14 4 0 1 0 0 0 1 0 0 0 0 0 1 3 3 2 10 293 *Apr 07 at UNLV 38 6 13 5 2 0 0 15 5 0 1 1 1 1 0 0 0 1 6 24 2 1 11 295 *Apr 11 ARIZONA 34 5 14 5 2 0 1 19 1 0 0 0 1 1 1 0 0 2 1 1 4 2 7 8 0 8 298 *Apr 13 ARIZONA 34 13 16 10 6 0 0 0 22 6 0 1 0 1 1 1 1 0 27 9 0 10 303 *Apr 13 ARIZONA 34 2 9 2 1 0 0 10 4 0 2 0 0 0 1 1 1 1 0 27 9 0 10 303 *Apr 17 at Washington 38 7 11 6 4 0 1 18 2 0 1 1 0 0 0 1 1 0 0 0 1 1 27 10 2 2 300 *Apr 19 at Washington 41 6 12 6 4 0 1 18 2 0 1 1 0 0 1 1 0 0 0 1 1 1 0 2 2 9 301 *Apr 28 at Arizona 41 6 18 6 7 1 0 27 5 0 2 0 1 19 1 0 0 0 0 1 1 30 13 1 1 300 *Apr 29 at Arizona 41 6 18 6 7 1 0 27 5 0 2 0 1 19 1 0 0 0 0 1 1 1 1 1 0 2 7 9 0 10 303 *Apr 20 at Arizona 41 6 18 6 7 1 0 0 15 5 0 2 0 1 1 1 0 0 0 1 1 1 1 1 0 2 7 9 0 10 303 *Apr 19 at Washington 31 7 6 13 5 2 0 0 15 0 0 1 1 1 0 0 0 1 1 1 1 0 2 7 9 0 10 303 *Apr 20 at Arizona 41 6 18 6 7 1 0 27 5 0 2 0 1 1 0 1 1 1 0 0 0 1 1 27 7 0 0 8 304 *Apr 28 at Arizona 41 6 18 16 7 1 0 27 5 0 2 0 1 1 0 1 1 1 0 0 0 1 2 7 7 2 9 301 *May 02 at California 32 6 10 6 2 0 1 15 5 0 0 0 1 2 1 2 3 24 8 1 8 304 *May 03 at California 32 6 10 6 2 0 1 15 5 0 0 0 1 1 1 0 1 1 2 2 3 24 8 1 8 304 *May 09 UCLA 61 5 16 5 2 0 0 18 5 0 0 0 0 0 0 1 1 2 2 8 51 30 5 9 300					6	1	1	0	0		1			1				1	10					
*Mar 28 STANFORD 27 6 10 5 3 1 0 15 5 0 1 4 1 1 1 1 2 27 14 0 5 .296 *Mar 29 STANFORD 36 14 14 12 0 0 0 3 23 9 0 0 0 0 0 0 0 1 3 27 13 1 7 .300 Mar 31 NEW MEXICO STATE 34 7 11 7 2 2 1 2 21 4 0 3 0 1 0 1 0 9 27 9 1 9 .301 *Apr 02 at Utah 43 5 7 4 1 1 1 1 1 13 4 0 3 0 0 0 0 0 0 0 7 36 14 1 6 .294 *Apr 03 at Utah 35 5 9 4 2 0 1 14 4 0 1 0 0 1 0 0 8 24 15 2 8 .293 *Apr 04 at Utah 42 6 12 4 3 1 0 17 3 1 0 2 1 0 0 0 11 30 13 2 10 .293 *Apr 07 at UNLV 38 6 13 5 2 0 0 15 5 0 1 1 1 0 0 0 1 6 24 2 1 11 .295 *Apr 11 ARIZONA 34 13 16 10 6 0 0 22 6 0 1 1 0 1 1 0 0 2 1 1 4 4 27 8 0 8 .298 *Apr 12 ARIZONA 34 13 16 10 6 0 0 22 6 0 1 1 0 1 1 1 0 3 27 11 1 6 .304 *Apr 13 ARIZONA 34 2 9 2 1 0 0 10 4 0 2 0 0 0 1 1 1 0 27 9 0 10 .303 *Apr 17 at Washington 38 7 11 6 4 0 1 18 2 0 1 1 1 0 0 0 1 1 0 24 7 1 6 .302 *Apr 18 at Washington 41 6 12 6 4 0 1 18 2 0 1 1 1 0 0 1 1 0 0 1 1 27 10 2 2 .300 *Apr 22 at Arizona 37 6 13 5 2 0 0 15 0 0 1 1 1 0 0 1 1 1 0 0 1 1 2 2 2 .300 *Apr 24 TENNESSEE TECH 34 6 10 6 0 0 0 0 10 4 0 2 1 1 0 0 0 6 27 7 2 9 .301 *Apr 28 at Arizona 41 6 13 5 4 1 0 19 0 0 1 0 1 0 0 2 1 1 2 2 3 24 8 1 8 .304 *May 03 at California 32 6 10 6 0 1 0 7 7 1 0 0 7 7 1 0 0 1 1 1 0 0 0 1 2 2 7 4 0 4 .302 *May 09 UCLA 61 5 16 5 2 0 0 18 2 0 0 0 0 1 1 1 2 8 51 30 5 9 .300				7		7	4	0	0	16	7		1	0	1	1	2	1		27	12			
*Mar 29 STANFORD 36 14 14 12 0 0 3 23 9 0 0 0 0 0 0 1 3 27 13 1 7 .300 Mar 31 NEW MEXICO STATE 34 7 11 7 2 1 2 21 4 0 3 0 1 0 1 0 9 27 9 1 9 .301 *Apr 03 at Utah 43 5 7 4 1 1 1 1 13 4 0 3 0 0 0 0 0 0 0 7 36 14 1 6 .293 *Apr 04 at Utah 45 5 5 9 4 2 0 1 14 4 0 1 0 0 1 0 0 1 0 0 8 24 15 2 8 .293 *Apr 04 at Utah 42 6 12 4 3 1 0 17 3 1 0 2 1 0 0 0 11 30 13 2 10 .293 Apr 07 at UNLV 38 6 13 5 2 0 0 15 5 0 1 1 1 0 0 0 1 6 24 2 1 11 .295 *Apr 12 ARIZONA 34 5 14 5 2 0 1 19 1 0 1 0 0 2 1 1 4 4 27 8 0 8 .298 *Apr 12 ARIZONA 34 13 16 10 6 0 0 22 6 0 1 1 0 1 1 1 0 0 2 1 1 1 4 27 8 0 8 .298 *Apr 13 ARIZONA 34 2 9 2 1 0 0 10 4 0 2 0 0 0 1 1 1 0 27 9 0 10 .303 *Apr 18 at Washington 38 7 11 6 4 0 1 18 2 0 1 1 0 0 0 1 1 1 0 0 2 1 1 1 27 10 2 2 .300 *Apr 19 at Washington 32 4 7 4 2 1 1 14 1 0 0 1 0 0 1 0 0 1 1 27 10 2 2 .300 *Apr 22 at Arizona 37 6 13 5 2 0 0 15 5 0 2 0 1 1 0 0 1 1 1 0 0 0 1 1 2 0 8 27 13 0 7 .301 Apr 25 TENNESSEE TECH 34 4 9 4 2 0 2 17 4 0 2 2 0 0 0 0 0 1 2 1 1 2 7 .300 Apr 28 at Arizona 41 6 13 5 4 1 0 19 0 0 1 0 0 0 0 1 1 1 5 27 9 0 8 .304 Apr 28 at Arizona 41 6 13 5 4 1 0 19 0 0 15 1 1 0 0 0 0 1 1 1 5 27 9 0 8 .304 Apr 28 at Arizona 41 6 13 5 4 1 0 10 10 10 1 1 1 0 0 0 1 2 1 1 2 7 .300 Apr 28 at Arizona 41 6 13 5 4 1 0 19 0 0 15 1 1 0 0 1 0 0 0 2 1 1 1 2 2 3 24 8 3 3 3 3 3 3 3 3 3 3 3 3 3 3 3 3 3 3				6			3				5	Ō	1	4	1	1	1	1				0		
Mar 31 NEW MEXICO STATE 34 7 11 7 2 1 2 21 4 0 3 0 1 0 1 0 9 27 9 1 9 .301 *Apr 02 at Utah 43 5 7 4 1 1 1 1 1 1 3 4 0 3 0 0 0 0 0 0 7 36 14 1 6 .294 *Apr 03 at Utah 35 5 9 4 2 0 1 1 4 4 0 1 0 0 1 0 0 8 24 15 2 8 .293 *Apr 07 at UNLV 38 6 13 5 2 0 0 15 5 0 1 1 1 1 0 0 1 6 24 2 1 11 .295 *Apr 11 ARIZONA 34 13 16 10 6 0 0 22 6 0 1 0 1 1 0 3 27 11 1 6 .304 *Apr 12 ARIZONA 34 13 16 10 6 0 0 22 6 0 1 0 1 1 1 0 2 7 9 0 10 .303 *Apr 13 ARIZONA 34 2 9 2 1 0 0 10 4 0 2 0 0 0 1 1 1 27 9 0 10 .303 *Apr 14 Washington 38 7 11 6 4 0 1 18 2 0 1 1 1 0 0 0 1 10 24 7 1 6 .302 *Apr 18 at Washington 32 4 7 4 2 1 1 1 14 1 0 0 1 1 0 0 0 0 1 1 2 7 9 0 10 .303 *Apr 19 at Washington 41 6 12 6 4 0 1 18 2 0 1 1 0 0 1 0 0 0 0 1 1 3 1 1 1 .300 Apr 22 TENNESSEE TECH 34 6 10 6 0 0 0 10 4 0 2 0 0 0 0 0 1 1 3 1 1 1 .300 Apr 25 TENNESSEE TECH 34 6 10 6 0 0 0 10 4 0 2 0 0 0 0 0 0 0 0 0 0 0 0 0 0 0 0	*Mar 29							0	3		9	0	0	0	0	0	0	1			13	1		
*Apr 02 at Utah 43 5 7 4 1 1 1 1 13 4 0 3 0 0 0 0 0 0 7 36 14 1 6 294 *Apr 03 at Utah 35 5 9 4 2 0 1 14 4 0 1 0 0 1 0 0 8 24 15 2 8 293 *Apr 04 at Utah 42 6 12 4 3 1 0 17 3 1 0 2 1 0 0 0 11 30 13 2 10 293 *Apr 07 at UNLV 38 6 13 5 2 0 0 15 5 0 1 1 1 0 0 0 1 6 24 2 1 11 295 *Apr 11 ARIZONA 34 5 14 5 2 0 1 19 1 0 1 0 0 2 1 1 0 0 3 27 11 1 6 304 *Apr 12 ARIZONA 34 13 16 10 6 0 0 22 6 0 1 0 1 1 1 0 0 3 27 11 1 6 304 *Apr 17 at Washington 38 7 11 6 4 0 1 18 2 0 1 1 1 0 0 0 1 1 0 24 7 1 6 302 *Apr 18 at Washington 32 4 7 4 2 1 1 1 14 1 0 0 1 1 0 0 0 1 1 0 24 7 1 6 302 *Apr 19 at Washington 41 6 12 6 4 0 1 18 2 0 1 1 0 0 0 1 1 27 10 2 2 300 *Apr 24 TENNESSEE TECH 34 6 10 6 0 0 0 10 4 0 2 1 1 0 0 0 6 27 7 2 9 301 Apr 25 TENNESSEE TECH 34 4 9 4 2 0 2 17 4 0 2 2 0 0 0 0 1 1 1 5 27 9 0 8 304 Apr 26 TENNESSEE TECH 41 16 18 16 7 1 0 27 5 0 2 0 1 0 1 1 0 0 0 2 2 1 1 1 2 7 300 *May 01 at California 37 4 13 3 2 0 0 18 2 0 0 0 1 1 1 0 0 0 4 26 14 1 8 304 *May 03 at California 32 6 10 6 2 0 1 1 5 5 0 0 0 1 1 1 2 8 51 30 5 9 300	Mar 31	NEW MEXICO STATE	34	7	11	7	2	1	2		4	0	3	0	1	0	1	0	9	27	9	1	9	.301
*Apr 03 at Utah 35 5 9 4 2 0 1 14 4 0 1 0 0 1 0 0 8 24 15 2 8 .293 *Apr 04 at Utah 42 6 12 4 3 1 0 17 3 1 0 2 1 0 0 0 11 30 13 2 10 .293 Apr 07 at UNLV 38 6 13 5 2 0 0 15 5 0 1 1 1 0 0 1 6 24 2 1 11 .295 *Apr 11 ARIZONA 34 5 14 5 2 0 1 19 1 0 1 0 0 0 2 1 1 4 27 8 0 8 .298 *Apr 12 ARIZONA 34 13 16 10 6 0 0 22 6 0 1 0 1 1 1 0 0 3 27 11 1 6 .304 *Apr 13 ARIZONA 34 2 9 2 1 0 0 10 4 0 2 0 0 0 1 1 1 10 27 9 0 10 .303 *Apr 17 at Washington 38 7 11 6 4 0 1 18 2 0 1 1 0 0 0 0 1 1 0 24 7 1 6 .302 *Apr 18 at Washington 32 4 7 4 2 1 1 1 4 1 0 0 1 0 0 0 0 1 1 27 10 2 2 .300 Apr 22 at Arizona 37 6 13 5 2 0 0 15 0 0 1 1 0 0 1 2 0 8 27 13 0 7 .301 Apr 24 TENNESSEE TECH 34 6 10 6 0 0 0 10 4 0 2 1 1 0 0 0 6 27 7 2 9 .301 Apr 25 TENNESSEE TECH 34 6 10 6 0 0 0 10 4 0 2 1 1 0 0 0 0 6 27 1 2 9 .301 Apr 28 at Arizona 37 4 13 3 2 0 0 1 10 10 1 1 2 0 8 27 13 0 7 .300 *May 01 at California 37 4 13 3 2 0 0 15 1 0 0 1 1 2 0 0 0 12 27 4 0 4 .302 *May 02 at California 32 6 10 6 2 0 1 12 1 0 0 1 1 2 2 8 51 30 5 9 .300	*Apr 02	at Utah	43	5	7	4	1	1	1	13	4	0	3	0	0	0	0	0	7	36	14	1		
*Apr 04 at Utah	*Apr 03	at Utah		5		4	2	0	1	14	4	0	1	0	0	1	0	0	8	24	15	2	8	.293
Apr 07 at UNLV 38 6 13 5 2 0 0 15 5 0 1 1 0 0 1 6 24 2 1 11 2.95 *Apr 11 ARIZONA 34 5 14 5 2 0 1 19 1 0 1 0 2 1 1 4 27 8 0 8 298 *Apr 12 ARIZONA 34 13 16 10 6 0 22 6 0 1 1 1 0 327 11 1 6 304 2 9 2 1 0 0 0 1 1 0 30 327 11 1 6 4 0 1 18 2 0 0 0 1 1 0 0 0 1 1 0 0 0 1 1 0<	*Apr 04	at Utah	42	6	12	4	3	1	0	17	3	1	0	2	1	0	0	0	11	30	13	2	10	.293
*Apr 11 ARIZONA 34 5 14 5 2 0 1 19 1 0 1 0 0 2 1 1 1 4 27 8 0 8 298 *Apr 12 ARIZONA 34 13 16 10 6 0 0 22 6 0 1 0 1 1 1 1 0 3 27 11 1 6 304 *Apr 13 ARIZONA 34 2 9 2 1 0 0 10 4 0 2 0 0 0 1 1 1 10 27 9 0 10 303 *Apr 17 at Washington 38 7 11 6 4 0 1 18 2 0 1 1 0 0 0 0 1 10 24 7 1 6 302 *Apr 18 at Washington 32 4 7 4 2 1 1 14 1 0 0 1 0 0 0 11 27 10 2 2 300 *Apr 19 at Washington 41 6 12 6 4 0 1 19 4 1 1 0 0 1 1 0 0 11 30 13 13 1 11 300 Apr 22 at Arizona 37 6 13 5 2 0 0 15 0 0 1 1 0 0 1 2 0 8 27 13 0 7 301 Apr 24 TENNESSEE TECH 34 6 10 6 0 0 0 10 4 0 2 1 1 0 0 0 6 27 7 2 9 301 Apr 25 TENNESSEE TECH 34 4 9 4 2 0 2 17 4 0 2 2 0 0 0 0 6 27 11 2 7 300 Apr 26 TENNESSEE TECH 41 16 18 16 7 1 0 27 5 0 2 0 1 0 1 1 5 27 9 0 8 304 Apr 28 at Arizona 41 6 13 5 4 1 0 19 0 0 1 0 0 0 2 1 4 24 10 1 10 305 *May 01 at California 37 4 13 3 2 0 0 15 1 1 1 0 1 1 1 0 0 0 4 26 14 1 8 304 *May 02 at California 32 6 10 6 2 0 1 15 5 0 0 0 1 2 1 2 3 2 4 8 1 8 304 *May 09 UCLA	Apr 07	at UNLV	38	6	13	5	2	0	0	15	5	0	1	1	1	0	0	1	6	24	2	1	11	.295
*Apr 13		ARIZONA			14	5	2	0			1	0	1	0	0	2	1	1			8	0		
*Apr 17 at Washington 38 7 11 6 4 0 1 18 2 0 1 1 0 0 0 1 10 24 7 1 6 302 *Apr 18 at Washington 32 4 7 4 2 1 1 14 1 0 0 1 0 0 0 0 11 27 10 2 2 300 *Apr 19 at Washington 41 6 12 6 4 0 1 19 4 1 1 0 1 1 0 0 1 1 30 13 1 11 300 Apr 22 at Arizona 37 6 13 5 2 0 0 15 0 0 1 1 0 0 0 0 6 27 13 0 7 301 Apr 24 TENNESSEE TECH 34 6 10 6 0 0 0 10 4 0 2 1 1 0 0 0 6 27 7 2 9 301 Apr 25 TENNESSEE TECH 34 4 9 4 2 0 2 17 4 0 2 2 0 0 0 6 27 11 2 7 300 Apr 26 TENNESSEE TECH 41 16 18 16 7 1 0 27 5 0 2 0 1 0 1 1 5 27 9 0 8 304 Apr 28 at Arizona 41 6 13 5 4 1 0 19 0 0 1 1 0 0 0 2 1 4 24 10 1 10 305 *May 01 at California 33 5 7 5 2 0 1 12 1 0 1 1 2 0 0 0 12 27 4 0 4 302 *May 02 at California 37 4 13 3 2 0 0 15 1 10 0 1 1 1 2 0 0 0 1 2 2 3 24 8 1 8 304 *May 03 at California 32 6 10 6 2 0 1 15 5 0 0 0 1 1 2 1 2 3 24 8 1 8 304 *May 08 UCLA 32 0 6 1 5 16 5 2 0 0 18 2 0 0 0 1 1 2 2 8 51 30 5 9 300	*Apr 12	ARIZONA					6					-		0	1	1	1	0						
*Apr 18 at Washington 32 4 7 4 2 1 1 14 1 0 0 1 0 0 0 0 11 27 10 2 2 300 *Apr 19 at Washington 41 6 12 6 4 0 1 19 4 1 1 0 1 1 0 0 11 30 13 1 11 300 Apr 22 at Arizona 37 6 13 5 2 0 0 15 0 0 1 1 0 0 1 2 0 8 27 13 0 7 301 Apr 24 TENNESSEE TECH 34 6 10 6 0 0 0 10 4 0 2 1 1 0 0 0 6 27 7 2 9 301 Apr 25 TENNESSEE TECH 34 4 9 4 2 0 2 17 4 0 2 2 0 0 0 6 27 11 2 7 300 Apr 26 TENNESSEE TECH 41 16 18 16 7 1 0 27 5 0 2 0 1 0 1 1 5 27 9 0 8 304 Apr 28 at Arizona 41 6 13 5 4 1 0 19 0 0 1 0 1 1 5 27 9 0 8 304 Apr 28 at Arizona 41 6 13 5 4 1 0 19 0 0 1 0 0 2 1 4 24 10 1 10 305 *May 01 at California 33 5 7 5 2 0 1 12 1 0 1 1 2 0 0 0 12 27 4 0 4 302 *May 02 at California 37 4 13 3 2 0 0 15 1 1 0 1 1 0 0 0 0 4 2 1 2 3 24 8 1 8 304 *May 03 at California 32 6 10 6 2 0 1 15 5 0 0 0 0 1 2 1 2 3 24 8 1 8 304 *May 08 UCLA 32 0 6 0 1 0 0 7 1 0 0 0 0 0 1 1 2 28 51 30 5 9 300	*Apr 13						1						2	0	•	-		1						
*Apr 19 at Washington 41 6 12 6 4 0 1 19 4 1 1 0 1 1 0 0 11 30 13 1 11 300 Apr 22 at Arizona 37 6 13 5 2 0 0 15 0 0 1 1 0 1 2 0 8 27 13 0 7 301 Apr 24 TENNESSEE TECH 34 6 10 6 0 0 0 10 4 0 2 1 1 0 0 0 6 27 7 2 9 301 Apr 25 TENNESSEE TECH 34 4 9 4 2 0 2 17 4 0 2 2 0 0 0 0 0 6 27 11 2 7 300 Apr 26 TENNESSEE TECH 41 16 18 16 7 1 0 27 5 0 2 0 1 0 1 1 5 27 9 0 8 304 Apr 28 at Arizona 41 6 13 5 4 1 0 19 0 0 1 0 0 0 2 1 4 24 10 1 10 305 *May 01 at California 33 5 7 5 2 0 1 12 1 0 1 1 2 0 0 0 12 27 4 0 4 302 *May 02 at California 37 4 13 3 2 0 0 15 1 1 1 0 1 1 0 0 0 0 1 2 1 2 3 24 8 1 8 304 *May 03 at California 32 6 10 6 2 0 1 15 5 0 0 0 0 1 1 2 1 2 3 24 8 1 8 304 *May 08 UCLA 32 0 6 0 1 0 0 7 1 0 0 0 0 0 1 1 2 27 12 3 6 301 *May 09 UCLA 61 5 16 5 2 0 0 18 2 0 0 0 1 1 2 2 8 51 30 5 9 300		at Washington					•				2	•	1	1	•	•	•	1						
Apr 22 at Arizona 37 6 13 5 2 0 0 15 0 0 1 1 0 1 2 0 8 27 13 0 7 .301 Apr 24 TENNESSEE TECH 34 6 10 6 0 0 0 10 4 0 2 1 1 0 0 6 27 7 2 9 .301 Apr 25 TENNESSEE TECH 41 16 18 16 7 1 0 27 5 0 2 0 0 0 6 27 7 2 9 .300 Apr 26 TENNESSEE TECH 41 16 18 16 7 1 0 27 5 0 2 0 1 0 1 1 5 27 9 0 8 .304 Apr 28 at Arizona 41 6 13 5 4 1 0 19 0 0 0 0 2<	*Apr 18										1		•	1	0	0	•	-						
Apr 24 TENNESSEE TECH 34 6 10 6 0 0 0 10 4 0 2 1 1 0 0 6 27 7 2 9 .301 Apr 25 TENNESSEE TECH 34 4 9 4 2 0 2 17 4 0 2 2 0 0 0 6 27 7 2 9 .300 Apr 26 TENNESSEE TECH 41 16 18 16 7 1 0 27 5 0 2 0 1 0 0 6 27 7 2 9 .300 Apr 28 at Arizona 41 6 13 5 4 1 0 19 0 0 1 0 0 0 2 1 4 24 10 1 10 .305 *May 01 at California 33 5 7 5 2 0 1 1 1 0 0 0 0<	*Apr 19							-			-			0	1	1	-	-				-		
Apr 25 TENNESSEE TECH 34 4 9 4 2 0 2 17 4 0 2 2 0 0 0 6 27 11 2 7 .300 Apr 26 TENNESSEE TECH 41 16 18 16 7 1 0 27 5 0 2 0 1 0 1 1 5 27 9 0 8 .304 Apr 28 at Arizona 41 6 13 5 4 1 0 19 0 0 1 0 0 0 2 1 4 24 10 1 10 .305 *May 01 at California 37 4 13 3 2 0 0 15 1 1 0 1 1 0 0 0 0 0 12 27 4 0 4 .302 *Ma				-				-			•	•		1	0	1		-	-				•	
Apr 26 TENNESSEE TECH 41 16 18 16 7 1 0 27 5 0 2 0 1 0 1 1 5 27 9 0 8 .304 Apr 28 at Arizona 41 6 13 5 4 1 0 19 0 0 1 0 0 0 2 1 4 24 10 1 10 .305 *May 01 at California 33 5 7 5 2 0 1 1 2 0 0 0 12 27 4 0 4 302 *May 02 at California 37 4 13 3 2 0 0 15 1 1 0 1 1 0 0 0 0 0 4 26 14 1 8 .304 *May 03 at California 32 <td></td> <td></td> <td></td> <td></td> <td></td> <td></td> <td></td> <td>-</td> <td>-</td> <td></td> <td></td> <td>•</td> <td></td> <td>1</td> <td>1</td> <td></td> <td>•</td> <td>-</td> <td></td> <td></td> <td>-</td> <td></td> <td></td> <td></td>								-	-			•		1	1		•	-			-			
Apr 28 at Arizona 41 6 13 5 4 1 0 19 0 0 1 0 0 0 2 1 4 24 10 1 10 .305 *May 01 at California 33 5 7 5 2 0 1 12 1 0 1 1 2 0 0 12 27 4 0 4 .302 *May 02 at California 37 4 13 3 2 0 0 15 1 1 0 1 1 0 0 0 4 26 14 1 8 .304 *May 03 at California 32 6 10 6 2 0 1 15 5 0 0 0 1 2 3 24 8 1 8 .304 *May 08 UCLA 32 0 6 0 1 0 0 0 0 0 0 0 1					-		2	0				-			0	-	-	0	-				-	
*May 01 at California 33 5 7 5 2 0 1 12 1 0 1 1 2 0 0 0 12 27 4 0 4 .302 *May 02 at California 37 4 13 3 2 0 0 15 1 1 0 1 1 0 0 0 4 26 14 1 8 .304 *May 03 at California 32 6 10 6 2 0 1 15 5 0 0 0 1 2 1 2 3 24 8 1 8 .304 *May 08 UCLA 32 0 6 0 1 0 0 7 1 0 0 0 0 0 1 2 1 2 3 27 12 3 6 .301 *May 09 UCLA 61 5 16 5 2 0 0 18 2 0 0 0 0 1 1 2 8 51 30 5 9 .300	Apr 26						(1	-		-				1	-		1						
*May 02 at California 37 4 13 3 2 0 0 15 1 1 0 1 1 0 0 0 4 26 14 1 8 .304 *May 03 at California 32 6 10 6 2 0 1 15 5 0 0 0 1 2 1 2 3 24 8 1 8 .304 *May 08 UCLA 32 0 6 0 1 0 0 7 1 0 0 0 0 0 1 3 27 12 3 6 .301 *May 09 UCLA 61 5 16 5 2 0 0 18 2 0 0 0 0 1 1 2 8 51 30 5 9 .300								1	-			-		0	•	•								
*May 03 at California 32 6 10 6 2 0 1 15 5 0 0 0 1 2 1 2 3 24 8 1 8 .304 *May 08 UCLA 32 0 6 0 1 0 0 7 1 0 0 0 0 0 1 3 27 12 3 6 .301 *May 09 UCLA 61 5 16 5 2 0 0 18 2 0 0 0 0 1 1 2 8 51 30 5 9 .300					-									1	2	-	-	-				0		
*Maý 08 UCLA 32 0 6 0 1 0 0 7 1 0 0 0 0 0 1 3 27 12 3 6 .301 *May 09 UCLA 61 5 16 5 2 0 0 18 2 0 0 0 0 1 1 2 8 51 30 5 9 .300								-	-					1	1		-					1		
*May 09 UCLA 61 5 16 5 2 0 0 18 2 0 0 0 0 1 1 2 8 51 30 5 9 .300											5		-	•	1									
											١	•	•	•	•	0	•		•					
													•	•	0	1								
					-		4	-	-			-		•	1	•	•	-					-	
May 12 at New Mexico 38 6 10 6 1 0 0 11 2 0 0 0 1 0 0 0 4 24 12 1 8 .298 *May 14 WASHINGTON STATE 29 5 7 5 3 0 0 10 4 0 0 1 0 0 0 1 6 27 11 0 4 .297							3		-			-	•	1	0	-	-	1						
*May 15 WASHINGTON STATE 29 5 7 5 5 0 0 10 4 0 0 1 0 0 0 1 0 27 11 0 4 .297				-	-		•	-	-			-	•	0	1	-	-	1	-			-	•	
*May 16 WASHINGTON STATE 45 6 12 6 1 0 1 16 6 2 0 0 1 2 0 0 16 33 10 0 17 .294				-		-	1	-	-	-	-		•		1		-					-		
May 19 ABILENE CHRISTIAN 30 4 8 3 2 0 0 10 1 0 2 1 0 0 1 0 8 27 8 0 4 .294							2				1		-	1	n		-	-				-		
Totals 1814 283 533 259 101 14 25 737 169 10 46 29 38 28 26 33 324 1436 564 56 403 .294		ADILLIAL OFFICIOTIAN				•	101	•			169		_	29	•						•			.294

Five -Time NCAA Champions (1965, 1967, 1969, 1977, 1981)
22 College World Series Appearances
21 Conference Championships
120 All-Americans
14 National Players of the Year
8 College Baseball Hall of Fame Members
400 Major League Baseball Draft Picks
102 Major Leaguers
49 Major League Baseball First-Round Draft Picks



2015 TEAM-BY-GAME - PITCHING

Date	Opponent	ip	h	r	er	bb	so	2b	3b	hr	wp	bk	hbp	dp	ibb	score	w-l	sv	era
Feb 13	OKLAHOMA STATE	10.0	7	3	3	7	13	2	0	0	2	1	0	0	0	4-3	1-0	0	2.70
Feb 14	OKLAHOMA STATE	9.0	11	3	3	4	8	3	0	0	0	0	0	2	0	5-3	2-0	1	2.84
Feb 15	OKLAHOMA STATE	9.0	10	9	9	7	11	3	1	1	1	0	2	0	0	8-9	2-1	1	4.82
Feb 18	OKLAHOMA	9.0	5	4	1	2	7	1	0	1	0	0	0	0	0	7-4	3-1	2	3.89
Feb 20	TCU	9.0	8	3	2	2	10	1	1	0	0	0	1	1	0	0-3	3-2	2	3.52
Feb 21	TCU	9.0	10	6	5	0	10	2	0	1	1	0	0	0	0	7-6	4-2	3	3.76
Feb 22	TCU	9.0	9	3	1	4	12	0	1	0	0	0	0	1	0	2-3	4-3	3	3.38
Feb 26	CSU BAKERSFIELD	9.0	6	4	2	1	13	1	1	0	0	0	1	0	0	5-4	5-3	3	3.21
Feb 27	CSU BAKERSFIELD	9.0	12	7	5	3	10	1	0	1	3	0	0	0	1	4-7	5-4	3	3.40
Feb 27	PURDUE	9.0	8	5	5	6	11	1	0	0	3	0	2	0	0	15-5	6-4	3	3.56
Feb 28	GONZAGA	9.0	11	2	2	0	7	0	0	2	2	1	0	3	0	5-2	7-4	4	3.42
Mar 06	LONG BEACH STATE	9.0	6	4	4	3	13	0	0	1	2	0	0	1	0	6-4	8-4	5	3.47
Mar 07	LONG BEACH STATE	9.0	8	4	4	3	10	0	1	1	1	0	0	0	1	2-4	8-5	5	3.51
Mar 08	LONG BEACH STATE	9.0	5	3	3	3	9	3	0	0	0	0	1	0	0	9-3	9-5	5	3.47
Mar 11	UNLV	9.0	7	4	4	4	9	0	0	0	2	0	0	0	0	5-4	10-5	6	3.51
*Mar 13	OREGON STATE	9.0	5	1	0	4	4	1	0	0	1	0	0	1	0	0-1	10-6	6	3.29
*Mar 14	OREGON STATE	9.0	13	3	3	1	7	1	1	0	1	0	0	0	0	4-3	11-6	6	3.27
*Mar 15	OREGON STATE	9.0	10	4	4	4	6	1	0	0	1	2	1	2	0	7-4	12-6	7	3.31
Mar 18	NEW MEXICO	9.0	6	3	1	3	7	1	0	0	0	0	0	1	0	4-3	13-6	8	3.19
*Mar 20	at Oregon	10.0	13	6	5	6	12	3	0	1	0	0	3	0	0	7-6	14-6	9	3.26
*Mar 21	at Oregon	9.0	3	1	1	2	7	1	0	0	0	0	0	0	0	2-1	15-6	9	3.16
*Mar 22	at Oregon	8.0	8	5	4	3	6	1	1	0	0	0	1	0	0	1-5	15-7	9	3.21
*Mar 27	STANFORD	9.0	13	6	2	5	6	1	1	0	3	0	0	3	1	7-6	16-7	9	3.16
*Mar 28	STANFORD	9.0	9	3	3	4	5	2	0	Ō	Ž	Ō	Ĭ.	Ĭ.	0	6-3	17-7	10	3.15
*Mar 29	STANFORD	9.0	9	6	6	6	6	0	Ō	Ö	Ó	Ō	1	1	Ō	14-6	18-7	11	3.27
Mar 31	NEW MEXICO STATE	9.0	5	3	2	3	15	Ž	Ō	Ō	Ō	Ō	2	1	Ō	7-3	19-7	11	3.22
*Apr 02	at Utah	12.0	8	3	3	5	9	Ö	Õ	ž	ĭ	Õ	1	Ò	2	5-3	20-7	11	3.17
*Apr 03	at Utah	8.0	13	6	5	3	7	3	Õ	1	2	Ŏ	3	Ĭ	0	5-6	20-8	11	3.25
*Apr 04	at Utah	10.0	4	5	3	7	12	ĭ	1	1	0	Õ	3	Ò	1	6-5	21-8	11	3.23
Apr 07	at UNLV	8.0	12	7	6	3	8	3	Ö	Ö	Ĭ	1	2	Õ	Ö	6-7	21-9	11	3.33
*Apr 11	ARIZONA	9.0	8	4	4	3	7	4	Õ	Ŏ	2	Ò	0	Õ	Õ	5-4	22-9	11	3.35
*Apr 12	ARIZONA	9.0	14	7	6	2	8	2	Ŏ	2	3	Ŏ	Ĭ	Ž	Ŏ	13-7	23-9	12	3.43
*Apr 13	ARIZONA	9.0	9	7	7	7	8	ō	Ŏ	2	Õ	Õ	i	3	ĭ	2-7	23-10	12	3.54
*Apr 17	at Washington	8.0	10	9	9	2	4	1	Õ	3	Õ	Õ	i .	Õ	Ö	7-9	23-11	12	3.71
*Apr 18	at Washington	9.0	9	3	2	2	ġ	i	Õ	Õ	1	Õ	Ó	Õ	Ŏ	4-3	24-11	13	3.66
*Apr 19	at Washington	10.0	11	5	5	3	11	i	Õ	3	2	1	2	Õ	Õ	6-5	25-11	13	3.69
Apr 22	at Arizona	9.0	7	5	5	8	8	2	Ŏ	Õ	2	Ó	0	1	Ŏ	6-5	26-11	14	3.72
Apr 24	TENNESSEE TECH	9.0	7	3	1	3	10	1	Ŏ	Ŏ	0	Õ	Ŏ	Ö	Ŏ	6-3	27-11	15	3.65
Apr 25	TENNESSEE TECH	9.0	10	7	4	4	4	2	1	1	2	Õ	ŏ	ĭ	ĭ	4-7	27-12	15	3.66
Apr 26	TENNESSEE TECH	9.0	6	4	4	7	9	1	Ö	1	1	Õ	Ö	2	Ö	16-4	28-12	15	3.67
Apr 28	at Arizona	8.0	20	17	17	7	3	i	2	3	Ó	Õ	2	0	Õ	6-17	28-13	15	4.00
*May 01	at California	9.0	15	3	3	3	6	Ö	0	1	1	1	0	ĭ	Õ	5-3	29-13	16	3.98
*May 02	at California	8.2	10	5	5	2	4	1	1	2	Ó	Ó	Õ	ż	1	4-5	29-14	16	4.01
*May 03	at California	8.0	14	8	8	1	4	2	1	1	Õ	Ö	1	1	Ö	6-8	29-15	16	4.11
*May 08	UCLA	9.0	16	9	5	i	3	1	i	1	Õ	Õ	1	i	Õ	0-9	29-16	16	4.13
*May 09	UCLA	17.0	17	11	9	5	11	4	Ó	Ó	3	0	2	2	1	5-11	29-17	16	4.15
*May 10	UCLA	9.0	3	1	ŏ	1	7	Ō	Õ	ŏ	ŏ	Õ	1	0	Ö	2-1	30-17	16	4.07
May 12	at New Mexico	8.0	13	9	8	6	6	2	0	Õ	3	0	2	1	Ö	6-9	30-18	16	4.16
*May 14	WASHINGTON STATE	9.0	5	0	0	0	11	1	0	0	1	0	0	1	0	5-0	31-18	16	4.07
*May 15	WASHINGTON STATE	10.0	2	1	0	6	16	Ó	0	0	0	0	0	Ó	0	0-1	31-10	16	3.98
*May 16	WASHINGTON STATE	11.0	11	5	5	3	13	2	0	1	2	0	0	2	0	6-5	32-19	16	3.99
May 19	ABILENE CHRISTIAN	9.0	6	1	1	1	12	1	0	0	3	0	0	0	0	4-1	33-19	17	3.93
Totals	ABILLINE OFFICIOTIAN	478.2	477	250	209	185	444	68	15	33	54	7	39	38		283-250	33-19	17	3.93
iolais		710.2	711	200	200	100	777	00	10	00	J 1	'	33	50	10	200-200	00-13	17	0.00

Twitter: @ASU Baseball | Facebook: Sun Devil Baseball | Instagram: ASU Baseball | www.thesundevils.com

2015 Sun Devil Baseball • May 22-24 • at USC



TEAM GAME HIGHS

2015 GAME HIGHS

Batting

INDIVIDUAL GAME HIGHS

	Batting			Batting
At bats:	61 - vs UCLA (May 09, 2015)	At bats:	7 -	(5 times)
Runs scored:	16 - vs Tennessee Tech (Apr 26, 2015)	Runs scored:	4 -	Ybarra,RJ vs Purdue (Feb 27, 2

18 - vs Tennessee Tech (Apr 26, 2015) Hits: Hits: RBIs: vs Tennessee Tech (Apr 26, 2015) vs Tennessee Tech (Apr 26, 2015) Doubles: RBIs: 6 Triples: (14 times)

vs Stanford (Mar 29, 2015) Home runs: 3 Triples: Total bases: vs Tennessee Tech (Apr 26, 2015) Home runs: at Oregon (Mar 20, 2015) Walks:

vs Stanford (Mar 29, 2015) vs Washington State (May 16, 2015) Strikeouts: 16

Sac hits: (7 times) Sac flies: (5 times)

Stolen bases: 3 vs New Mexico State (Mar 31, 2015)

at Utah (Apr 02, 2015) Hit by pitch: at Oregon (Mar 20, 2015) Caught stealing: vs Stanford (Mar 28, 2015)

Runners LOB: 17 vs Washington State (May 16, 2015)

Hit into DP: vs Gonzaga (Feb 28, 2015)

Fielding

Putouts: 51 - vs UCLA (May 09, 2015) vs UCLA (May 09, 2015) Assists: vs UCLA (May 09, 2015) Frrors:

Passed balls: (9 times)

Runs allowed:

Earned runs:

Walks allowed:

vs Gonzaga (Feb 28, 2015) DPs turned:

vs Stanford (Mar 27, 2015) vs Arizona (Apr 13, 2015)

Pitching

Innings pitched: 17.0 - vs UCLA (May 09, 2015) at Arizona (Apr 28, 2015) 17 17 at Arizona (Apr 28, 2015) 8 at Arizona (Apr 22, 2015)

Strikeouts: vs Washington State (May 15, 2015)

at Arizona (Apr 28, 2015) Hits allowed: 20 Doubles allowed: vs Arizona (Apr 11, 2015) vs UCLA (May 09, 2015) at Arizona (Apr 28, 2015) Triples allowed:

at Washington (Apr 17, 2015) Homers allowed: at Washington (Apr 19, 2015)

at Arizona (Apr 28, 2015)

Wild pitches: (7 times)

Hit batters: at Oregon (Mar 20, 2015) at Utah (Apr 03, 2015)

at Utah (Apr 04, 2015)

2015) Serven, Brian vs Stanford (Mar 29, 2015) Serven, Brian vs Stanford (Mar 29, 2015)

Sewald, Johnny vs UCLA (May 09, 2015) Serven, Brian vs Tennessee Tech (Apr 26, 2015)

(4 times) Doubles: 2 (14 times)

Serven, Brian vs Stanford (Mar 29, 2015) Total bases: Serven, Brian vs Stanford (Mar 29, 2015)

Walks: 3 (5 times) 3 (9 times) Strikeouts: Sac hits:

Aboites, Jordan vs TCU (Feb 21, 2015) Snow, Andrew at Oregon (Mar 20, 2015) Aboites, Jordan at California (May 03, 2015)

Sac flies: (26 times)

Sewald, Johnny vs New Mexico State (Mar 31, 2015) Stolen bases:

Sewald, Johnny at Utah (Apr 02, 2015)

Serven, Brian vs Tennessee Tech (Apr 26, 2015) 2 Snow, Andrew at California (May 01, 2015) Hit by pitch: Ybarra, RJ vs Stanford (Mar 28, 2015)

Caught stealing: Runners LOB: Serven, Brian at Washington (Apr 19, 2015)

Fielding

Putouts: 19 -Bielek, Joey vs UCLA (May 09, 2015) Woodmansee, Colby vs UCLA (May 09, 2015) Assists: Errors:

Lillard, Ryan vs Purdue (Feb 27, 2015)

Woodmansee, Colby vs New Mexico (Mar 18, 2015)

Snow, Andrew vs UCLA (May 09, 2015)

Passed balls: (9 times)

Pitching

Innings pitched: 9.0 - (4 times) Runs allowed: 6 (4 times)

> Burr, Ryan vs Arizona (Apr 13, 2015) Earned runs: 6

Martinez, Seth at Washington (Apr 17, 2015)

(4 times) Walks allowed:

11 -Kellogg, Ryan vs Washington State (May 14, 2015) Strikeouts: Lilek, Brett vs Washington State (May 15, 2015) 11

11 Aboites, Jordan vs Abilene Christian (May 19, 2015)

Hits allowed: Kellogg, Ryan at Utah (Apr 03, 2015) 11 Doubles allowed: 3 Kellogg, Ryan at Utah (Apr 03, 2015)

Triples allowed: 1 (15 times)

Martinez, Seth at Washington (Apr 17, 2015) Homers allowed: 3

Wild pitches: (8 times)

Lilek, Brett at Utah (Apr 04, 2015) Hit batters:



2015 RESULTS

Date	Opponent		Score	Inns	Overall	Pac-12	Pitcher of record	Attend	Time
Feb 13, 2015	#5 OKLAHOMA STATE	W	4-3	(10)	1-0-0	0-0-0	Burr,R (W 1-0)	4253	4:03
Feb 14, 2015	#5 OKLAHOMA STATE	W	5-3	`9´	2-0-0	0-0-0	Kellogg,R (W 1-0)	2878	2:48
Feb 15, 2015	#5 OKLAHOMA STATE	L	8-9	9	2-1-0	0-0-0	Gillies,D (L 0-1)	3229	3:40
Feb 18, 2015	OKLAHOMA	W	7-4	9	3-1-0	0-0-0	Baca,T (W 1-0)	2235	2:48
Feb 20, 2015	#1 TCU	L	0-3	9	3-2-0	0-0-0	Lilek,B (L 0-1)	4077	2:29
Feb 21, 2015	#1 TCU	W	7-6	9	4-2-0	0-0-0	Kellogg,R (W 2-0)	3559	2:35
Feb 22, 2015	#1 TCU	L	2-3	9	4-3-0	0-0-0	Aboites, J (L 0-1)	3112	2:58
\$ Feb 26, 2015	CSU BAKERSFIELD	W	5-4	9	5-3-0	0-0-0	Burr,R (W 2-0)	2101	2:39
\$ Feb 27, 2015	CSU BAKERSFIELD-1	L	4-7	9	5-4-0	0-0-0	Hingst, R (L 0-1)	_	2:55
\$ Feb 27, 2015	PURDUE-2	W	15-5	9	6-4-0	0-0-0	Erives,E (W 1-0)	3000	3:15
\$ Feb 28, 2015	GONZAGA	W	5-2	9	7-4-0	0-0-0	Kellogg,R (W 3-0)	2428	2:16
Mar 06, 2015	LONG BEACH STATE	W	6-4	9	8-4-0	0-0-0	Martinez,S (W 1-0)	3030	2:43
Mar 07, 2015	LONG BEACH STATE	L	2-4	9	8-5-0	0-0-0	Aboites, J(L0-2)	3013	3:13
Mar 08, 2015	LONG BEACH STATE	W	9-3	9	9-5-0	0-0-0	Lilek,B (W 1-1)	2582	3:09
Mar 11, 2015	UNLV	W	5-4	9	10-5-0	0-0-0	Hingst,R (W 1-1)	2612	2:42
* Mar 13, 2015	#24 OREGON STATE	L	0-1	9	10-6-0	0-1-0	Gillies,D (L 0-2)	3835	2:39
* Mar 14, 2015	#24 OREGON STATE	W	4-3	9	11-6-0	1-1-0	Burr,R (W 3-0)	3829	3:06
* Mar 15, 2015	#24 OREGON STATE	W	7-4	9	12-6-0	2-1-0	Aboites,J (W 1-2)	3065	3:51
Mar 18, 2015	NEW MEXICO	W	4-3	9	13-6-0	2-1-0	Gillies,D (W 1-2)	2826	2:48
* Mar 20, 2015	at #15 Oregon	W	7-6	(10)	14-6-0	3-1-0	Burr,R (W 4-0)	1044	4:19
* Mar 21, 2015	at #15 Oregon	W	2-1	`9´	15-6-0	4-1-0	Kellogg,R (W 4-0)	1064	2:22
* Mar 22, 2015	at #15 Oregon	L	1-5	9	15-7-0	4-2-0	Lilek,B (L 1-2)	939	2:36
* Mar 27, 2015	STANFORD	W	7-6	9	16-7-0	5-2-0	Aboites, J (W 2-2)	4007	2:57
* Mar 28, 2015	STANFORD	W	6-3	9	17-7-0	6-2-0	Kellogg,R (W 5-0)	3604	2:46
* Mar 29, 2015	STANFORD	W	14-6	9	18-7-0	7-2-0	Lilek,B (W 2-2)	2463	3:13
Mar 31, 2015	NEW MEXICO STATE	W	7-3	9	19-7-0	7-2-0	Hingst,R (W 2-1)	2255	2:43
* Apr 02, 2015	at Utah	W	5-3	(12)	20-7-0	8-2-0	Lingos,E (W 1-0)	941	3:55
* Apr 03, 2015	at Utah	L	5-6	9	20-8-0	8-3-0	Kellogg,R (L 5-1)	1369	2:59
* Apr 04, 2015	at Utah	W	6-5	(10)	21-8-0	9-3-0	Burr,R (W 5-0)	1292	3:45
Apr 07, 2015	at UNLV	L	6-7	`9´	21-9-0	9-3-0	Lingos,È (L 1-1)	1353	3:08
* Apr 11, 2015	#24 ARIZONA	W	5-4	9	22-9-0	10-3-0	Burr,R (W 6-0)	6247	3:03
* Apr 12, 2015	#24 ARIZONA	W	13-7	9	23-9-0	11-3-0	Kellogg,R (W 6-1)	4502	3:06
* Apr 13, 2015	ARIZONA	L	2-7	9	23-10-0	11-4-0	Burr,R (L 6-1)	3301	3:08
* Apr 17, 2015	at Washington	L	7-9	9	23-11-0	11-5-0	Melbostad,E (L 0-1)	785	2:30
* Apr 18, 2015	at Washington	W	4-3	9	24-11-0	12-5-0	Kellogg,R (W 7-1)	956	2:20
* Apr 19, 2015	at Washington	W	6-5	(10)	25-11-0	13-5-0	Burr,R (W 7-1)	1286	3:26
Apr 22, 2015	at Arizona	W	6-5	9	26-11-0	13-5-0	Hingst,R (W 3-1)	4184	3:17
Apr 24, 2015	TENNESSEE TECH	W	6-3	9	27-11-0	13-5-0	Martinez,S (W 2-0)	2288	2:29
Apr 25, 2015	TENNESSEE TECH	L	4-7	9	27-12-0	13-5-0	Burr,R (L 7-2)	2548	2:50
Apr 26, 2015	TENNESSEE TECH	W	16-4	9	28-12-0	13-5-0	Lilek,B (W 3-2)	2104	3:06
Apr 28, 2015	at Arizona	L	6-17	9	28-13-0	13-5-0	Hingst,R (L 3-2)	2813	3:21
* May 01, 2015	at #13 California	W	5-3	9	29-13-0	14-5-0	Gillies,D (W 2-2)	1234	2:50
* May 02, 2015	at #13 California	L	4-5	9	29-14-0	14-6-0	Gillies,D (L 2-3)	1247	2:21
* May 03, 2015	at #13 California	L	6-8	9	29-15-0	14-7-0	Gillies,D (L 2-4)	1728	3:13
* May 08, 2015	#2 UCLA	L	0-9	9	29-16-0	14-8-0	Martinez,S (L 2-1)	3504	2:59
* May 09, 2015	#2 UCLA	L	5-11	(17)	29-17-0	14-9-0	Aboites,J (L 2-3)	3613	5:50
* May 10, 2015	#2 UCLA	W	2-1	9	30-17-0	15-9-0	Lilek,B (W 4-2)	2382	2:28
May 12, 2015	at New Mexico	L	6-9	9	30-18-0	15-9-0	Hingst,R (L 3-3)	818	3:51
* May 14, 2015	WASHINGTON STATE	W	5-0	9	31-18-0	16-9-0	Kellogg,R (W 8-1)	1809	2:13
* May 15, 2015	WASHINGTON STATE	L	0-1	(10)	31-19-0	16-10-0	Gillies,D (L 2-4)	1790	3:01
* May 16, 2015	WASHINGTON STATE	W	6-5	(11)	32-19-0	17-10-0	Burr,R (W 8-2)	2738	3:40
May 19, 2015	ABILENE CHRISTIAN	W	4-1	9	33-19-0	17-10-0	Aboites,J (W 3-3)	2191	2:23

^{* =} Conference game

^{\$ =} Phoenix Muni Classic

⁽⁾ extra inning game

$\label{lem:conversation all season \#PHXMuni} \textbf{Twitter: @ASU_Baseball | Facebook: Sun Devil Baseball | Instagram: ASU_Baseball | www.thesundevils.com}$

2015 Sun Devil Baseball • May 22-24 • at USC

A	1
M	1/
N	r
١٧	

						PIT	CH	ERS'	APPE	ARANCE	S		* - S	TAR1	Γ		Ψ'
#23 Je Date 2/14 2/18 2/22 2/26 2/27 3/7 3/15 3/20 3/27 3/28 4/2 4/3 4/7 4/13 4/28 5/9 *5/19	ordan Aboites Opponent #5 Oklahoma St Oklahoma #1 TCU CSU Bakersfield CSU Bakersfield Long Beach St #24 Oregon St at #15 Oregon Stanford Stanford at Utah at Utah at UNLV Arizona at Arizona #2 UCLA Abilene Christian	Result H H L ND ND L W ND W ND	IP 2.2 1.0 1.2 0.0 2.0 1.0 4.0 1.1 2.2 0.0 0.2 1.0 0.0 1.0 6.1	H 3 0 2 1 3 1 5 4 3 0 0 1 2 1 2 4 5	R 0 0 1 1 0 1 1 1 2 2 2 0 1 1 0 0 2 6 1 1	ER 0 0 1 1 0 1 1 2 2 2 0 0 1 1 0 0 2 2 4 1 1	BB 0 0 1 1 0 2 0 1 1 1 1 2 0 0 0 0 1 2 1 1 1 1	SO 2 1 3 0 2 1 2 2 0 0 0 0 0 0 0 0 0 11	#7 Ed Date 2/13 2/15 2/18 2/26 2/27 3/8 3/20 3/27 3/31 4/11 4/19 4/24 4/26 5/1 5/3 5/9 5/12	Opponent #5 Oklahoma St H5 Oklahoma St Oklahoma St Oklahoma St Oklahoma CSU Bakersfield Purdue Long Beach St at #15 Oregon Stanford New Mexico State #24 Arizona at Washington Tennessee Tech Tennessee Tech at #13 Cal at #13 Cal #2 UCLA at New Mexico	Result ND	IP 1.0 0.2 0.1 0.0 3.1 1.0 2.2 1.0 0.2 2.2 3.0 3.2 1.0 2.0 1.2 2.1	H 0 1 1 0 3 1 2 2 0 3 2 0 4 1 2 2 2	R 1 1 1 3 0 1 0 0 1 1 1 0 1 1 1 1 1 1 1 1	ER 1 1 1 1 0 0 0 0 1 1 1 0 0 0 1 1 0 0 0 0 1 1 0 0 0 0 1 1 0 0 0 0 1 1 0	BB 1 1 0 1 2 1 1 1 0 0 1 1 2 1 1 1 0 0 0 1 2 0 0 1 0 0 0 1 0 0 0 1	SO 1 1 0 0 4 0 2 0 1 3 5 4 2 1 1 1 2
#35 T Date 2/18 2/20 2/22 3/14 3/31 4/26 4/28 5/9 5/12 5/19	Opponent Oklahoma #1 TCU #1 TCU #24 Oregon St New Mexico State Tennessee Tech at Arizona #2 UCLA at New Mexico Abilene Christian	Result W ND	IP 0.2 1.0 0.1 0.0 0.2 1.0 1.0 0.2 2.0 0.0	H 0 0 1 2 3 0 1 0 2 1	R 0 0 0 0 2 0 0 0 0	ER 0 0 0 0 0 0 0 0 0 0 0 0 0 0 0 0 0 0 0	BB 0 0 1 0 2 0 0 0 0 2 0	SO 0 0 1 0 0 1 0 0 1 0 0 0 1 0 0 0 1 0 0 0 1 0 0 0 0 1 0	#15 D Date 2/14 *2/15 *2/22 *2/26 3/6 3/8 3/11 3/13 3/18 3/20 3/22	Organic Gillies Opponent #5 Oklahoma St #1 TCU CSU Bakersfield Long Beach St Long Beach St UNLV #24 Oregon St New Mexico at #15 Oregon	Result ND L ND ND H H H W ND	IP 0.0 2.1 5.1 5.0 3.0 3.0 1.0 0.1 1.1 0.2	H 1 3 4 6 2 0 0 1 0 2	R 0 5 2 3 0 0 0 0 1	ER 0 5 0 3 0 0 0 0 0 0 0 0 0 0 0 0 0 0 0 0	BB 1 1 2 0 0 0 1 1 1 1 1 1 1 1 1 1 1 1 1 1	SO 0 5 5 7 4 4 2 0 1 0 0 0 0 0 0 0 0 0 0 0 0 0 0 0 0 0
#36 H Date 2/13 2/15 2/20 2/22 2/27 3/7 3/14 3/22 3/29 4/7 4/26 4/28 5/12	Jever Bueno Opponent #5 Oklahoma St #5 Oklahoma St #1 TCU #1 TCU CSU Bakersfield Long Beach St #24 Oregon St at #15 Oregon Stanford at UNLV Tennessee Tech at Arizona at New Mexico	Result ND	IP 2.1 0.1 2.0 1.1 0.2 0.0 1.0 3.0 0.0 2.1 0.0 1.0 0.2	H 3 0 2 1 1 2 1 3 1 6 2 3 1	R 0 0 1 0 1 1 0 1 3 3 2 1 2	ER 0 0 1 1 0 0 1 1 3 3 2 1 1 2	BB 0 2 0 0 1 1 1 0 0 0 2 2 2 2 0 1 1	SO 1 1 3 2 0 0 0 1 3 3 0 3 0 1 1 1	3/27 3/31 4/2 4/4 4/7 4/22 4/25 5/1 5/2 5/3 5/9 5/16	at #15 Oregon Stanford New Mexico State at Utah at Utah at UNLV at Arizona Tennessee Tech at #13 Cal at #13 Cal at #13 Cal #2 UCLA Washington St Washington St	ND ND ND ND ND H ND W L L ND L	0.2 1.0 2.2 1.2 0.2 3.0 1.0 0.2 0.2 0.1 3.0 1.0	3 0 0 1 0 0 1 1 1 1 4 0 0	1 2 0 0 1 0 0 0 0 0 1 3 0 0 1 0	1 0 0 0 1 0 0 0 0 0 0 1 3 0 0 0	1 0 0 0 0 1 0 1 1 0 0 2 0	0 2 1 1 2 0 5 1 2 0 1 0 5 0 0 0 0 0 0 0
Date 2/13 2/14 2/18 2/20 2/22 2/26 2/28	Wyan Burr Opponent #5 Oklahoma St #5 Oklahoma St Oklahoma #1 TCU #1 TCU CSU Bakersfield Gonzaga	Result W S S S S ND W S	2.0 1.1 1.0 1.1 0.1 2.0 1.0	H 1 0 1 2 1 1 1	R 0 0 0 1 0 0	ER 0 0 0 0 0 0 0 0 0 0 0 0 0 0 0 0 0 0 0	BB 2 1 0 0 0 0 0 0 0 0 0 0 0 0 0 0 0 0 0 0	SO 5 2 1 3 1 4 3 3	Date 3/22 *3/31 4/3 4/7 4/13 *4/22 5/12 5/19	Opponent at #15 Oregon New Mexico State at Utah at UNLV Arizona at Arizona at New Mexico Abilene Christian	ND ND ND ND ND	1P 0.1 3.0 1.0 0.2 0.2 1.0 0.1	H 1 0 1 1 0 1 0 0 0 0	R 1 0 1 0 0 3 0 0	ER 0 0 1 0 0 3 0	BB 0 1 1 0 1 4 1 0	SO 0 4 1 1 1 0 1 1 1
3/6 3/11 3/13 3/14 3/15 3/18 3/20 3/28 3/29 4/2 4/4 4/11 4/13 4/17 4/18 4/19 4/22 4/25 5/1 5/2 5/9 5/16	Long Beach St UNLV #24 Oregon St #24 Oregon St #24 Oregon St New Mexico at #15 Oregon Stanford Stanford at Utah at Utah #24 Arizona Arizona at Washington at Washington at Arizona Tennessee Tech at #13 Cal at #13 Cal #24 UCLA Washington St	S S ND W S S S ND W L ND S W S L S ND W	1.0 1.0 0.2 1.0 1.0 2.0 1.1 2.0 2.0 1.1 0.1 1.0 2.0 1.0 3.0 5.0	0 0 1 1 1 0 1 1 0 3 3 3 1 1 5 2 1 2 2 2 2 0 1 1 2 2 5	0 0 0 0 0 0 0 0 0 0 0 0 0 0 0 0 0 0 0	0 0 0 0 0 0 0 0 0 0 1 1 1 0 0 0 0 0 0 0	1 1 0 1 1 1 0 2 0 0 0 2 1 0 0 2 0 0 1 1 0 0 0 0	2 1 1 2 2 2 1 5 2 3 5 2 1 2 1 3 5 1 0 1 0 1 0 1 0 0 1 0 1 0 0 1 0 1 0 0 0 0 0 0 1 0 0 1 0 0 0 0 1 0 0 0 0 0 0 0 0 0 0 0 0 1 0	#47 R Date 2/15 2/27 *3/11 *3/18 3/31 4/4 4/22 *4/28 5/8 *5/12	yan Hingst Opponent #5 Oklahoma St CSU Bakersfield UNLV New Mexico New Mexico State at Utah at Arizona at Arizona #2 UCLA at New Mexico	Result ND L W ND W ND W L ND L	IP 1.2 1.1 5.0 3.0 2.1 1.2 3.0 0.1 3.1 1.0	H 3 2 5 3 1 0 3 5 3 4	R 1 2 3 0 0 0 5 1 4	ER 1 1 3 0 0 0 0 5 1 4	BB 1 0 2 0 0 0 2 2 1 1 0 2 2	SO 0 1 2 3 5 2 1 0 2 0

Five -Time NCAA Champions (1965, 1967, 1969, 1977, 1981) V 22 College World Series Appearances V 21 Conference Championships

Join the conversation all season #PHXMuni Twitter: @ASU_Baseball | Facebook: Sun Devil Baseball | Instagram: ASU_Baseball | www.thesundevils.com



4/25

Tennessee Tech

2015 Sun Devil Baseball • May 22-24 • at USC

1	r									11 11147						
1						PIT	CH	ERS'	' Appi	EARANCE	ES		* - S	TART	[
#49 R	yan Kellogg								4/28	at Arizona	ND	1.1	5	1	1	0
	Opponent	Result	IP	Н	R	ER	BB	so	5/3	at #13 Cal	ND	0.2	1	0	0	0
*2/14		W	5.0	7	3	3	2	4	5/9	#2 UCLA	ND	0.1	1	0	0	0
*2/21	#1 TCU	W	7.2	7	5	5 2	0	7	5/12	at New Mexico	ND	2.1	4	1	1	0
*2/28 *3/7	Gonzaga Long Beach St	W ND	8.0 7.0	10 5	2 2	2	2	4 8	5/19	Abilene Christian	Н	1.0	0	0	0	0
*3/14	#24 Oregon St	ND	7.0	9	3	3	0	4	#16	A m duary Chama						
*3/21	at #15 Oregon	W	9.0	3	1	1	2	7	#16 / Date	Andrew Shaps Opponent	Result	IP	Н	R	ER	BB
*3/28 *4/3	Stanford at Utah	W L	6.0 6.0	7 11	2 4	2 4	2 2	2 6	2/27	Purdue	ND	1.0	0	0	0	0
*4/12	#24 Arizona	W	5.2	10	5	4	1	6	3/31	New Mexico State		1.1	1	1	0	0
*4/18	at Washington	W	8.0	8	3	2	2	6	4/7	at UNLV	ND	0.1	0	0	0	0
*4/25	Tennessee Tech	ND	6.2	7	3	3	2	2	4/11 4/25	#24 Arizona Tennessee Tech	ND ND	0.1 0.1	0	0	0	0
*5/2 *5/9	at #13 Cal #2 UCLA	ND ND	7.2 9.0	8 8	$\frac{4}{4}$	4 4	1 1	4 7	4/26	Tennessee Tech	ND	1.0	0	2	2	3
*5/14	Washington St	W	9.0	5	0	0	0	11	5/9	#2 UCLA	ND	0.1	0	0	0	0
									#20.4	Cuant Sahmaidan						
	rett Lilek	D 14	ID	TT	n	ED	DD		#29 Date	Grant Schneider Opponent	Result	IP	Н	R	ER	BB
Date *2/13	Opponent #5 Oklahoma St	Result ND	IP 4.2	H 3	R 2	ER 2	BB 4	SO 6	2/27	Purdue	ND	1.0	0	0	0	1
*2/20	#1 TCU	L	6.0	6	2	1	2	7	4/26	Tennessee Tech	ND	1.0	0	0	0	1
*2/27	Purdue	ND	2.2	5	5	5	3	1	4/28	at Arizona	ND	1.0	2	4	4	2
*3/8 *3/15	Long Beach St #24 Oregon St	W ND	5.0 4.0	4 5	2 2	2 2	2 2	5 2								
*3/22	at #15 Oregon	L	1.1	2	2	2	2	1								
*3/29	Stanford	W	7.0	3	1	1	3	3								
*4/4	at Utah	ND	4.2	2	4	2	4	6								
*4/13 *4/19	Arizona at Washington	ND ND	7.0 4.1	3 6	1 3	1 3	3 2	5 1								
*4/26	Tennessee Tech	W	5.0	4	0	0	1	5								
*5/3	at #13 Cal	ND	5.0	8	4	4	0	2								
*5/10	#2 UCLA	W	9.0	3	1	0	1	7								
*5/15	Washington St	ND	7.0	1	0	0	4	11								
#46 E	li Lingos															
Date	Opponent	Result		H	R	ER	BB	SO								
2/15	#5 Oklahoma St	ND	2.0	3	2	2	0	3 1								
2/27 3/7	Purdue Long Beach St	ND ND	1.0 1.0	0	0	0	0	1								
3/11	UNLV	Н	2.0	2	1	1	0	4								
3/18	New Mexico	ND	0.2	0	2	0	1	0								
3/22	at #15 Oregon	ND	2.0	0	0	0	0	2								
3/29 4/2	Stanford at Utah	ND W	.0 2.0	2	1	1	1 1	0 1								
4/7	at UNLV	L	4.0	3	3	2	1	3								
4/22	at Arizona	ND	1.0	1	1	1	1	1								
4/28	at Arizona	ND	2.1	2	4	4	2	1								
5/8 5/19	#2 UCLA Abilene Christian	ND H	0.0	3	2	0	0	0								
3/17	Abhene Christian	11	0.1	U	U	U	O	U								
#8 Set	th Martinez															
Date	Opponent	Result	IP	Н	R	ER	BB	so								
2/15	#5 Oklahoma St	ND	2.0	0	0	0	2	1								
*2/18	Oklahoma	ND	6.0	3	3	0	2	5								
*2/26 *3/6	CSU Bakersfield Long Beach St	ND W	7.0 5.0	4	1 4	1 4	0 2	9 7								
*3/13		ND	8.0	4	0	0	3	3								
*3/20		ND	2.1	6	4	3	2	3								
*3/27	Stanford	ND	4.1	5	4	1	2	4								
*4/2	at Utah	ND	4.2	5	2	2	2	2								
*4/11	#24 Arizona	ND	5.0	4	3	3	3	2								
*4/17 *4/24	at Washington Tennessee Tech	ND W	6.2 5.0	6 5	6 3	6 1	1 1	3 6								
*5/1	at #13 Cal	ND	4.2	10	2	2	0	2								
*5/8	#2 UCLA	L	5.2	10	6	4	1	1								
*5/16	Washington St	ND	5.0	6	3	3	2	6								
"** T																
	ric Melbostad	Result	ID	11	D	ED	DD									
Date 3/18	Opponent New Mexico	ND ND	3.0	H 1	R 1	ER 1	BB 1	SO 2								
3/20	at #15 Oregon	S	1.0	0	0	0	0	0								
3/22	at #15 Oregon	ND	0.2	0	0	0	0	0								
3/28	Stanford	ND	1.1	2	0	0	0	1								
4/12 4/17	#24 Arizona at Washington	S L	3.1 1.0	4 2	2	2	1 1	2								
4/19	at Washington	ND	0.2	1	0	0	0	0								
4/24	Tennessee Tech	S	0.1	0	0	0	1	0								
4/25	Tennessee Tech	ND	0.1	0	0	0	0	1								

Five -Time NCAA Champions (1965, 1967, 1969, 1977, 1981) 22 College World Series Appearances 21 Conference Championships
120 All-Americans 14 National Players of the Year 8 College Baseball Hall of Fame Members
400 Major League Baseball Draft Picks 102 Major Leaguers 49 Major League Baseball First-Round Draft Picks

so 3

SO2
0

Twitter: @ASU_Baseball | Facebook: Sun Devil Baseball | Instagram: ASU_Baseball | www.thesundevils.com

2015 Sun Devil Baseball • May 22-24 • at USC

PLAYER NOTES



#23 Jordan Aboites

2015: notched 11 strikeouts in his first career start and held Abilene Christian scoreless across 6 1/3 innings, his career-long outing (5/19)...played every inning at third base before he faced nine batters in the 16th and 17th innings, and took the loss in the 17th against No. 2 UCLA in the longest game (based on time played) in school history... hit his first career home run and laid down two sacrifice bunts that led to eventual runs in his first career start at third base at No. 13 Cal (5/3)...pitched 2.2 scoreless innings vs Stanford (3/27) to earn his second win of the year...tossed a career-long four innings and earned his first win of the season as he allowed two runs on five hits and two strikeouts, and turned an inning-ending double play with the bases loaded, in a series-clinching win Oregon State (3/15)...recorded a hit in all four games (3/6-3/11), including pair vs Long Beach (3/6) and UNLV (3/11)...took his first loss of the season vs TCU (2/22) but tied a career-high with three strikeouts after he allowed one run on two hits...registered two hits and two RBI at the plate and tied a career-high with 2 2/3 scoreless innings in relief vs OK St (2/14)...hit a RBI double in 8th inning to tie game vs OK St (2/13).

Year	avg	gp-gs	ab	r	h	2b	3b	hr	rbi	tb	slg%	bb	hbp	so	gdp	ob%	sf	sh	sb-att		ро	а	e	fld%
2013	.154	12-1	13	0	2	0	0	0	0	2	.154	0	0	3	0	.154	0	0	0-0		6	10	0	1.000
2014	.240	8-7	25	5	6	1	1	0	3	9	.360	1	1	3	1	.296	0	0	2-2		9	30	2	.951
2015	.218	33-20	78	4	17	1	2	1	8	25	.321	0	1	6	5	.225	1	6	0-1		37	59	3	.970
TOTAL	.216	53-28	116	9	25	2	3	1	11	36	.310	1	2	12	6	.233	1	6	2-3		52	99	5	.968
Year	era	w-l	арр	gs	cg	sho	sv	ip		h	r er	bb	so so	2b	3b	hr		bf	bavg	wp	hbp	bk	sfa	sha
2013	9.00	0-0	1	0	0	0/0	0	1.0)	0	1 1	3	3 1	0	0	0		6	.000	0	0	0	1	0
2014	3.30	5-3	30	0	0	0/1	1	43.2	2 3	8 2	3 16	14	45	5	2	1	1	91	.238	7	9	0	2	. 6
2015	5.47	3-3	17	1	0	0/0	0	26.1	1 3	7 1	9 16	13	3 24	7	0	2	1	26	.346	3	2	0	2	. 2
TOTAL	4.18	8-6	48	1	0	0/1	1	71.0	7	5 4	3 33	30	70	12	2	3	3	23	.279	10	11	0	5	8

Season Highs Hits: 2, four times Runs: 1, four times RBI: 2, vs OK St (2/14) TB: 4, twice IP: 6.1, vs ACU (5/19) K: 11, vs ACU (5/19)

Career Highs Runs: 2 twice, last vs Gonzaga (2/28/14) RBI: 2, twice IP: 6.1, vs ACU (5/19) K: 11, vs ACU (5/19)

#20 Trever Allen

2015: hit his 20th career home run on Senior Night against Washington State (5/16) and scored the winning run in the 11th inning to help the Devils to a series win...picked up two hits in all three games at No. 13 Cal (5/1-3), including a ninth-inning, two-run homer and a double, and scored five runs...his ninth-inning two-run homer (5/3) capped a 2-for-4 day and broke a 3-3 tie...recorded three hits at Arizona (4/22) to register his 200th career hit...hit a three-run homer, his first of the season, in a win over NMSU (3/31)...put together an 18-game hitting streak from Feb. 22 - March 28. went 2-for-4 with a RBI vs Stanford (3/27)... extended his hitting streak to 16 games in three games at Oregon, going 4-for-12 in the series including a double and a RBI (3/20-22)... went 9-for-15, including a double and a triple, with four runs scored and two RBI to lead the Sun Devils to a 3-1 record (3/11-15) including a multiple hits in each game and a run scored in three of them... was the only player in the game on either team to record multiple hits in the Devils' 1-0 loss to Oregon State (3/13)...scored the tying run in the eighth in the Devils win over Oregon State (3/14) and scored the go-ahead run in the 7th inning in the series-clinching win over Oregon State (3/15) after he led off the bottom of the inning with a single, currently on a nine game hitting streak (2/22-3/11)...his two-out, two-run single in the fifth inning sparked the Devils to a comeback win vs UNLV (3/11) as he finished with a season-high three hits and two RBI...went 2-for-3 with two runs scored and a RBI double, his first of the season, vs Oklahoma (2/18)...recorded his first outfield assist of the season, and 19th of his career, to save a run in 6th inning vs OK St (2/13)...has three outfield assists this season to push his career total to 21.

Year	avg gp-	gs	ab	r	h	2b	3b	hr	rbi	tb	slg%	bb	hbp	so	gdp	ob%	sf	sh	sb-att	ро	а	е	fld%	Season Highs
2012	.279 43-	37	147	21	41	6	0	3	25	56	.381	3	7	27	2	.321	2	2	3-6	64	5	0	1.000	Hits: 3, twice
2013	.297 58-	58	219	41	65	6	6	9	49	110	.502	19	8	37	8	.369	3	3	7-7	112	10	7	.946	Runs: 2, many
2014	.284 47-	41	169	33	48	8	3	5	17	77	.456	12	9	26	4	.359	2	1	2-5	91	3	2	.979	RBI: 3, vs NMSU (3/31)
2015	.332 51-	49	10/	39	02	10	2	3	20	90	.401	12		32	3	.314	2	2	4-7	90	3		.901	TB: 5, three times
TOTAL	.299 199-	185	722	134	216	35	11	20	117	333	.461	46	26	122	17	.359	9	8	16-25	365	21	11	.972	1 b: 5, tiffee tillies

Career Highs

Hits: 4, last vs USC (4/5/14) RBI: 4, last vs Gonzaga (2/28/14) Runs:, 3 twice, last vs Gonzaga (3/3/13)

#35 Tucker Baca

2015: recorded the final two outs of the team's 17th-inning loss to No. 2 UCLA, the longest game (based on time played) in school history...tossed consecutive scoreless in consecutive appearances, including vs. Tennessee Tech (4/26) and at Arizona (4/28)...made his ASU debut throwing 2/3 inning against Oklahoma (2/18)...retired the side in order against TCU in the 9th with just six pitches (2/20)...recorded his first collegiate strikeout against TCU (2/22)...allowed two runs on three walks in the ninth inning vs Arizona Diamonbacks (3/3).

Year	era	w-	l app	g	8	cg sho	sv	ip	h	r	er	bb	so	2b	3b	hr	bf	bavg	wp	hbp	bk	sfa	sha	Season Highs
2015	3.68	1-) 10))	0 0/0	0	7.1	10	3	3	5	3	0	1	0	37	.345	1	2	0	0	1	IP: 1, thee times
TOTAL	2.00	4.1	10		1	0 0/0	0	7.1	10	2	2	-	2	0	4	0	27	245	4	2	0	0	4	K · 1 vs TCII (2/22)

#9 Chris Beall

2015: made his first career start in center field and tied his career high with two RBI on two hits at Washington (4/19)..delivered a two-out, two-run walk-off single in a pinch-hit appearance in the ninth inning vs Stanford (3/27) to break an 0-for-11 streak at the plate...recorded a double vs the Diamondbacks in Collegiate Baseball Series (3/3)...collected his first two RBI of the season with a single vs CSUB (2/26)...registered a hit in three of the first four games of the season.

Year	avg gp-gs	ab	r	h	2b	3b	hr	rbi	tb s	slg%	bb i	nbp	so g	gdp	ob%	sf :	sh s	sb-att	ро	а	е	fld%	Season Highs	Career Highs
2013	.000 7-0	4	0	0	0	0	0	0	0 .	.000	0	0	1	0	.000	0	0	0-0	1	0	0	1.000	Hits: 2, at UW (4/19)	Hits: 4, at Arizona (4/26/14)
2014	.305 37-30	118	15	36	4	0	1	11	43 .	364	6	1	21	2	.344	0	3	1-3	39	1	0	1.000	Runs: 1, three times	RBI: 2, five times
2015	.190 32-9	58	4	11	2	0	0	7	13 .	224	2	1	18	0	.230	0	0	0-0	73	10	2	.976	RBI: 2, three times	Runs: 2, last at Arizona (4/26/14)
TOTAL	.261 76-39	180	19	47	6	0	1	18	56 .	.311	8	2	40	2	.300	0	3	1-3	113	11	2	.984	TB: 3, at UW (4/19)	, ,

#5 Joey Bielek

2015: tied his season high in hits with three and scored a run vs. Tennessee Tech (4/25)...executed a perfect sacrifice bunt that was misplayed at third base and led to a run at Arizona (4/22)...notched three hits and scored a run against Arizona (4/11)...had his second straight multi-hit game as he picked up three hits, including the go-ahead RBI single in the 10th inning vs. Utah (4/4) to help lead ASU to their fourth straight PAC-12 series win..drove in the game-winning run with a two-out single in the eighth inning vs New Mexico (3/18)...tied his career high in hits with three, including a double and a game-tying RBI single in 8th against Oregon State (3/14)...drove in his first run of the season with a single vs Oklahoma (2/18)...set a career high at ASU with a 3-for-4 performance vs OK St (2/15)...scored the first run in the new Phoenix Muni era vs Ok St (2/13).

Year	avg gp-gs	ab	r	h	2b	3b	hr	rbi	tb :	slg%	bb	hbp	so g	jdp	ob%	sf sh	sb-att	ро	а	е	fld%	Season Highs	Career Highs
2014	.213 16-14																				.926	Hits: 3, many	Hits: 4 (3 times at Cincinnati), 3 (once at ASU)
2015	.301 46-39																					Runs: 2, vs New Mex St (3/31)	RBI: 4 (3/10/12 at Cincinnati), 1 (twice at ASU)
TOTAL	.280 62-53	193	27	54	8	1	0	15	64	.332	20	2	36	4	.347	4 2	6-7	382	44	8	.982	RBI: 2, twice	Runs: 3 (3/10/12 at Cincinnati), 2 (2/16/14 at
																						TB: 4, twice	ASU)
																						1D. I, twice	1130)

2015: tossed a career-long three innings and tied his career high with three strikeouts at Oregon (3/22)...took over with the bases loaded and no outs in the eighth inning as ASU trailed, 3-1, against Oregon State (3/14) and escaped the jam as ASU went on to win, 4-3...made his season debut in the home opener win against Oklahoma State throwing a scoreless 2.1 innings (2/13)... struck out a career-high three in two innings against TCU (2/22), and tallied five strikeouts in 3.1 innings vs the top-ranked team (2/20-22).

Year	era w-l	арр	gs	cg	sho	sv	ip	h	r	er	bb	so	2b	3b	hr	bf	bavg	wp	hbp	bk	sfa	a sh	ha	Season Highs	Career Highs
2014	2.25 0-1	19	0	0	0/0	0	16.0	12	5	4	14	14	2	0	0	74	.203	2	1	1	0)	0	IP: 3.0, at Oregon (3/22)	IP: 3.0, at Oregon (3/22)
2015	8.59 0-0	13	1	0	0/0	0	14.2	26	15	14	11	16	3	1	1	81	.382	3	0	- 1	- 1	1	1	K: 3, three times	K: 3, twice
TOTAL	5.28 0-1	32	1	0	0/0	0	30.2	38	20	18	25	30	5	1	1	155	.299	5	1	2	1	1	1	K. 5, timee times	K. J, twice

Five -Time NCAA Champions (1965, 1967, 1969, 1977, 1981) 🖞 22 College World Series Appearances 🖞

21 Conference Championships



PLAYER NOTES

#32 Ryan Burr

2015: struck out a career-high seven across five innings, the longest relief outing of his three-year career, to earn the win against Washington State (5/16)...tossed a season-high three scoreless innings in the 10th, 11th and 12th innings of the team's 17-inning loss to No. 2 UCLA, the longest game (based on time played) in school history (5/9)..earned his 13th save of the year at Cal (5/1) as he allowed no hits struck out one in a ninth inning...tied his season high with his 12th save of the season at Arizona (4/22)...struck out three in the 9th at Washington (4/18) to earn his 11th save of the year and tied his career high with five strikeouts in a two-inning win at Washington (4/19)...doubled his win total from last season as he picked up his sixth of the year, allowing one hit and a strikeout in the series opener against Arizona (4/11)...threw two scoreless innings and earned his 5th win of the year as he allowed just one hit and struck out one vs. Utah (4/4)...picked up two saves vs Stanford (3/28-29), including a perfect five-out save and a four-out save with three strikeouts...threw two innings at Oregon (3/20), striking out five Ducks, including two with bases loaded in the eighth and ninth innings, respectively, to earn his fourth win of the year...earnedzhis seventh save of the year and struck out two in the ninth inning vs Oregon State (3/15)...struck out two to pick up his third win of the season and tie his win total from last year against Oregon State (3/14)...opened up the season recording an extra-innings win vs Oklahoma State with two scoreless innings, allowing just one hit and tying a career-high with five strikeouts (2/13)...registered his first save of the season against Oklahoma State (2/14)...notched his 26th career save against Oklahoma, breaking the ASU record for most saves in program history (2/18)...struck out three in 1.1 innings and recorded the save to help ASU knock off top-ranked TCU (2/21)...earned his second win of the season vs CSUB, striking out four in two scoreless innings (2/26)...struck out the side against Gonzaga in the ninth to pick up his fourth save of the year (2/28).

Year	era	w-l	app	gs	cg	sho	SV	ip	h	r	er	bb	so	2b	3b	hr	bf	bavg	wp	hbp	bk	sfa	sha		
2013																								Season Highs	Career Highs
2014	3.27	3.3	30	3	n	0/1	12	44.0	22	18	16	38	56	3	n	1	201	1/10	4	7	1	'n	8	IP: 5.0, vs WSU (5/16)	IP: 5.0, vs WSU (5/16/15)
2015	2.00	8.2	20	n	٥	0/1	12	40.1	11	17	13	21	68	5	1	,	199	261	3	3	3	1	6	K: 7, vs WSU (5/16)	K: 7, vs WSU (5/16/15)
TOTAL								129.1																R. 7, vs vv3C (3/10)	K. 7, VS W3C (3/10/13)
TOTAL	2.70	10-7	90	3	U	U/ I	31	129.1	04	47	40	02	104	13	- 1	3	5/0	.100	10	13	4	2	19		

#27 Zach Cerbo

2015: drove in the eventual game-winning run against Abilene Christian (5/19) with a RBI double in the second inning...delivered a pinch-hit RBI double in the 10th inning for the go-ahead run in the series-clinching win at Washington (4/19). broke a 3-3 tie in the fifth inning vs UNLV with a two-out, two-run single to drive in the eventual game-winning run (3/11)...set career marks with threee RBI and two runs scored vs Purque (2/27). tallied four hits, including a double three RBI and two runs scored in two starts at catcher in a doubleheader vs CSUB and Purque (2/27), made his first

KDI aliu two	ulis scored vs r	uruu	C (2/	21).	tai	neu	Ioui	mis	, men	unng	, a u	oubie,	une	¢ KDI	anu iv	vo run	s scc	neu III	wo starts at catcher in a dout	delicated vs CSOB and Furture (2/27)made his hist
career start at	catcher and dro	ve in	his	first	run	of t	he se	asor	n on a	sacr	ifice	fly vs	OK	St (2/	15).					Career Highs
Year	avg gp-gs	ab	r	h	2b	3b	hr r	bi t	b sig%	bb	hbp	so gd	ob'	% sf sh	sb-att	ро	а	e fld%		Hits: 2, three times
2014	.500 3-0	2	0	1	0	1	0	1	3 1.500	0	0	0 (.50	0 0 0	0-0	3	0	0 1.000	Hits: 2, three times	Runs: 2, twice
2015	.250 30-13	56	8	14	3	0	0 1	12 1	7 .304	7	2	7	.34	18 1 2	1-1	112	12	2 .984	Runs: 2, twice	RBI: 3, vs Purdue (2/27)
TOTAL	.259 33-13	58	8	15	3	1	0 1	13 2	0 .345	7	2	7	1 .35	3 1 2	1-1	115	12	2 .984	RRI- 3 vs Purdue (2/27)	

RBI: 3, vs Purdue (2/27) TB: 3, vs CSUB (2/27)

#17 Dalton DiNatale

2015: singled in the 15th inning of the team's 17-inning loss to No. 2 UCLA, the longest game (based on time played) in school history (5/9)...made his first appearance vs. Arizona (4/11) after missing the past 19 games due to his injury against the Diamondbacks, and went 0-2 with a strikeout...started his first game at third base vs Arizona (4/13) since Feb. 28...suffered an injury to his thumb during pregame against Diamondbacks (3/3)...had driven in at least one run and secured at least one hit in four consecutive games before his injury...recorded solo home runs in consecutive games vs CSUB (2/26-27)...tallied a pair of hits, including HR, and pair of runs scored vs CSUB (2/27)...hit a RBI double vs OK St (2/14)...collected a pair of hits, including a RBI double, vs Ok St (2/13).

Year	avg gp-gs	ab	r	h	2b	3b	hr	rbi	tb	slg%	bb	hbp	S0	gdp	ob%	sf :	sh :	sb-att	ро	a	е	fld%	Season Highs	Career Highs
2013	.302 44-36	126	26	38	7	0	2	25	51	.405	18	6	30	2	.397	6	1	3-5	349	33	6	.985	Hits: 2, four times	Hits: 4, twice, last vs Cal (4/11/14)
2014	.294 55-51																						Runs: 2, vs CSUB (2/27)	RBI: 3, last at Oregon State (3/23/14)
2015	.250 23-14																						RBI: 2, vs Purdue (2/27)	
TOTAL	.290 122-101	383	62	111	22	1	7	68	156	.407	44	7	55	7	.367	7	2 '	11-18	419	126	18	.968		Runs: 3, at Washington (5/25/13)
																							TB: 5, vs CSUB (2/27)	

#7 Eder Erives

2015: pitched 1.2 scoreless relief innings at New Mexico (5/11) before he was hit in the head on a comeback hit...pitched 2.1 scoreless relief innings in the 13th, 14th and 15th innings, but was responsible for one run after he was replaced with two runners on base in the 15th against No. 2 UCLA in the longest game (based on time played) in school history (5/9)...allowed just two hits and a walk in 4.2 scoreless relief innings across two appearances vs Tennessee Tech (4/24-26), including a career long 3.2 innings with four strikeouts (4/24). He took over with two runners on base and no outs (4/26) and retired three straight, including two strikeouts...allowed one run on two hits in three relief innings and tied his career high in strikeouts with five at Washington (4/19)...threw 2.2 innings against Arizona (4/11), striking out two and allowing one run on three hits...pitched 2.2 innings, giving up no runs on two hits with two strikeouts at Oregon (3/20).. earned his first win of the season against Purdue in a career-long 3.1 scoreless innings with four strikeouts (2/27),

Year	era	w-	app	gs	cg	sho	SV	ip	h	r	er	bb	S0	2b	3b	hr	bf	bavg	wp	hbp	bk	sfa	sha	Season Highs	Career Highs
2014	2.82	2-1	20	0	0	0/0	1	22.1																IP: 3.2 vs Tenn Tech	IP: 3.2 vs Tenn Tech (4/24)
			17					28.2														2		(4/24)	K: 5. twice
TOTAL	3.00	3-1	37	0	0	0/0	1	51.0	50	23	17	16	56	10	1	2	222	.259	2	6	1	3	4		K. 5, twice
																								K: 5, at UW (4/19)	

#10 Coltin Gerhart

2015: recorded an eighth-inning pinch-hit single against No. 2 UCLA (5/8)...collected a RBI groundout in a win over NMSU (3/31)...recorded a single and stole a base vs D-backs in Collegiate Baseball Series (3/3)...registered his first career RBI on a single against TCU (2/21)...made his first career start in left field, and registered first career hit in season opener vs Ok St (2/13).

Year	avg gp-gs	ab	r	h	2b	3b	hr	rbi	tb	slg%	bb	hbp	so	gdp	ob%	sf	sh	sb-att	ро	а	e	fld%	Season Highs
2015	.194 21-7	31	3	6	1	0	0	2	7	.226	4	2	7	1	.324	0	0	1-2	10	0	0	1.000	Hits: 1, many
TOTAL	.194 21-7	31	3	6	1	0	0	2	7	.226	4	2	7	1	.324	0	0	1-2	10	0	0	1.000	Runs: 1, three times
																							RBI: 1, twice
																							TB: 2, vs Tenn Tech
																							(4/26)

#15 Darin Gillies

2015: tied his career-high for strikeouts as a relief pitcher with five and threw two perfect relief innings in the eighth and ninth against Washington State (5/15) before a run in the 10th gave him the loss...was the pitcher of record in all three games at No. 13 Cal as he earned the win with 1.1 scoreless innings (5/1), and took the loss in back-to-back games (5/2-3) after he allowed one run and three runs, respectively...retired nine of the 10 batters he faced, including six straight to end his three-inning relief outing at Arizona (4/22)...pitched 2.2 perfect innings of relief and had one strikeout vs Utah (4/2)...earned his first win of the season in 1.1 relief innings vs New Mexico (3/18)...struck out five in 2.2 innings in his first start of the season vs Oklahoma State (2/15)...threw 5.1 innings against No. 1 TCU and did not allow an earned runs and struck out five in his second start (2/22)...struck out a career-high seven in a five-inning no-decision vs CSUB (2/27), his last start of the season...in his first relief appearance of the season, threw three shutout innings with four strikeouts vs Long Beach (3/6)...did not allow a hit and struck out four in three innings against LBSU (3/8) to record his second consecutive hold.

Year	era w-	ı-l	арр	gs	cg	sho	sv	ip	h	r	er	bb	so	2b	3b	hr	bf	bavg	wp	hbp	bk	sfa	sha		1	Career Highs
2012	5.03 1-	-4	13	10	0	0/1	0	39.1	46	24	22	15	29	7	2	1	183	.307	5	11	2	1	6	IP: 5.1, vs TCU (2/22)	1	IP: 8.0 at Stanford (4/19/14)
2013	4.67 2-	-2	28	1	0	0/0	1	34.2	28	20	18	17	28	6	0	0	154	.230	4	9	0	2	4	K: 7, vs CSUB (2/27)	1	K: 7, vs CSUB (2/27)
2014	4.90 3-	-4	15	14	1	0/0	0	71.2	75	47	39	35	50	8	2	3	326	.278	9	8	0	3	10		1	
2015	3.32 2-	-5	24	3	0	0/0	0	40.2	31	20	15	14	48	5	4	2	168	.211	5	4	0	2	1		1	
TOTAL	4.54 8-1	15	80	28	1	0/1	1	186.1	180	111	94	81	155	26	8	6	831	.261	23	32	2	8	21		1	

Five -Time NCAA Champions (1965, 1967, 1969, 1977, 1981) 🍟 22 College World Series Appearances 🍟 21 Conference Championships 120 All-Americans 14 National Players of the Year 8 College Baseball Hall of Fame Members

Twitter: @ASU_Baseball | Facebook: Sun Devil Baseball | Instagram: ASU_Baseball | www.thesundevils.com

2015 Sun Devil Baseball • May 22-24 • at USC

#24 David Graybill

PLAYER NOTES

2015: earned his first career save after he took over with two outs in the eighth and recorded four consecutive outs against Abilene Christian (5/19)...made his first career start and struck out four in three scoreless innings vs NMSU (3/31)...made his first career appearance at Oregon (3/22)...pitched one inning in the Collegiate Baseball Classi vs the Arizona Diamondbacks (3/3)

Year	era	w-l	app	gs	cg	sho	sv	ip	h	r	er	bb	SO	2b	3b	hr	bf	bavg	wp	hbp	bk	sfa	sha	
2015	4.32	0-0	8	2	0	0/0	1	8.1	4	5	4	8	9	1	0	0	40	.148	2	3	0	1	1	
TOTAL	4.32	0-0	8	2	0	0/0	1	8.1	4	5	4	8	9	1	0	0	40	.148	2	3	0	1	1	

Season Highs IP: 3.0, vs NMSU (3/31) K: 4, vs NMSU (3/31)

#28 David Greer

2015: registered five hits in two games vs No. 2 UCLA (5/8-9), including two on Friday and three on Saturday in the team's 17th-inning loss, the longest game (based on time played) in school history...tied his career high with three hits in two games at Arizona (4/22, 4/28)...notched two doubles and scored a pair of runs at Washington (4/17)...completed a 13-game hitting streak (March 22-April 17)...raised his hitting streak to 12 games and tied a career-high with three RBI (4/12) in the series vs. Arizona (4/11-4/13)...tied his career-high with three hits in a win over NMSU (3/31). tallied a career-high three hits, including a RBI single, vs Stanford (3/27)...collected two RBI and scored the go-ahead run in the 10th inning at Oregon (3/20)...took over third-base duties in place of injured DiNatale on March 6 and had three straight games tying his career high with two hits...knocked in a career-best three RBI vs Long Beach (3/8)...hit his first career home run, a solo shot in the 3rd inning, vs TCU (2/22)...knocked in his first RBI of the season on a single vs OK St (2/15).

Year	avg	gp-gs	ab	r	h	2b	3b	hr	rbi	tb	slg%	bb	hbp	SO	gdp	ob%	sf	sh	sb-att	ро	а	е	fld%
2014	.222	16-10	36	8	8	1	1	0	6	11	.306	5	2	10	1	.349	0	5	0-0	18	22	2	.952
2015	.327	46-44	165	22	54	10	2	2	26	74	.448	12	3	36	3	.379	2	2	4-8	37	55	7	.929
TOTAL	.308	62-54	201	30	62	11	3	2	32	85	.423	17	5	46	4	.373	2	7	4-8	55	77	9	.936

Season Highs Hits: 3, many Runs: 2, three times RBI: 3, twice TB: 5, at Utah (4/4)

Career Highs Hits: 3, twice Runs: 2, twice RBI: 3, twice

#47 Ryan Hingst

2015: threw 3.1 relief innings, including scoreless, against No. 2 UCLA (5/8)...tossed three scoreless relief innings at Arizona (4/22) and scattered just three hits to pick up his third win of the season...did not allow a hit in 1.2 hitless innings and struck out two against Utah (4/4) in his first career Pac-12 action...picked up the win in relief after striking out five in 2.1 innings vs NMSU (3/31)...threw 10 pitches, including nine for strikes, in a perfect opening frame and allowed three runs on five hits in a five-inning win in his first career start vs UNLV (3/11)...held the D-backs to one hit across a pair of scoreless innings in his first career collegiate start, and faced MLBers AJ Pollock, Aaron Hill, Paul Goldschmidt, Jake Lamb, Mark Trumbo, Yasmany Tomas and Tuffy Gosewisch..recorded made his ASU debut against Oklahoma State, allowing one run in 1.2 innings of work (2/15)...registered his first career strikeout against CSUB (2/27).

Year	era	w-l	арр	gs	cg	sho	sv	ip	h	r	er	bb	so	2b	3b	hr	bf	bavg	wp	hbp	bk	sfa	sha
2015	5.96	3-3	10	4	0	0/0	0	22.2	29	16	15	10	16	3	0	1	105	.319	3	1	0	1	2
TOTAL	5.96	3-3	10	4	0	0/0	0	22.2	29	16	15	10	16	3	0	1	105	.319	3	1	0	1	2

Season Highs IP: 5.0, vs UNLV (3/11) K: 5, vs NMSU (3/31)

#49 Ryan Kellogg

2015: tossed a complete-game shutout in a win over Washington State in his career start in a series opener (5/14). He tallied a season-high 11 strikeouts, one short of tying his career high, and did not issue a walk for the 17th start of his career, and became the first Sun Devil since Mike Leake in May 2009 to record double-digit strikeouts with zero bases on balls...threw nine innings and struck out seven in an eventual 17th-inning loss to No. 2 UCLA, the longest game (based on time played) in school history (5/9). He allowed just three hits through the first seven innings before his 4-0 shutout was broken up in the eighth. recorded his second straight no-decision at No. 13 Cal (5/2) after he allowed four runs on eight hits and struck out four in 7.2 innings...went 6.2 innings in a no decision vs. Tennessee Tech (4/25) as he allowed three runs on two hits with two strikeouts...threw eight innings, and allowed three runs and struck out six at Washington (4/18) to earn his seventh win of the season...picked up his fifth win of the year as allowed just one run on seven hits in six innings vs Stanford (3/28)...threw his third career complete game and picked up his fourth win of the season as he allowed just three hits, one run and seven strikeouts at Oregon (3/21)...notched his third straight quality start as he tossed seven innings in a no-decision against Oregon State (3/14). He allowed three runs in the first two innings before throwing five straight scoreless innings against the Beavers...earned a win in his season debut, allowing three runs in five innings vs Oklahoma State (2/14). picked up his ninth career win over a top-15 team throwing 7.2 innings and allowing five runs and striking out seven against No. 1 TCU (2/21)...notched his third straight win, throwing a season-high eight innings and allowing just two runs against Gonzaga (2/28)...struck out a season-high eight and allowed two runs on five hits in seven innings against LBSU (3/7).

Year	era	w-l	app	gs	cg	sho	sv	ip	h	r	er	bb	SO	2b	3b	hr	bt	bavg	wp	hbp	bk	sta	sha
2013	3.15	11-1	16	15	1	1/1	0	103.0	96	39	36	17	54	16	4	3	423	.246	3	6	2	2	8
2014	3.76	8-3	16	16	1	1/0	0	103.0	121	48	43	22	66	22	2	5	447	.297	3	4	2	3	10
2015	3.45	8-1	14	14	2	1/0	0	101.2	106	41	39	17	78	15	2	9	419	.271	14	2	1	1	8
TOTAL	3.45	27-5	46	45	4	3/1	0	307.2	323	128	118	56	198	53	8	17	1289	.272	20	12	5	6	26

Season Highs IP: 9.0, three times K: 11, vs WSU (5/14) Career Highs IP: 9.0, five times K: 12, vs Oregon (5/10/14)

#26 Brett Lilek

2015: tallied a career-high 11 strikeouts and allowed just one hit, a single in the fourth inning, through seven innings in a no-decision vs Washington State (5/15). He has not allowed an earned run and has conceded just four hits in 16 consecutive innings dating back to his last start against UCLA on May 10...netted Pac-12 Player of the Week honors after he tossed his first career complete game in a 2-1 win over No. 2 UCLA (5/10). He did not give up an earned run and allowed just five base runners, including three hits, and retired the first 14 batters of the game...threw five scoreless innings to notch his third win of the season as he scattered four hits and had five strikeouts, and did not allow an extra-base hit vs. Tennessee Tech (4/26)...took a no-decision after throwing seven innings, and allowing just one run on three hits with five strikeouts against Arizona (4/13). He did not allow a hit nor a runner to reach second base in the final five innings of his outing...took a no hitter into the seventh inning before he allowing one run on three hits in a seven-inning win vs Stanford (3/29)...opened up the season against Oklahoma State and allowed two runs in 4.2 innings of work and struck out six (2/13) in a no-decision...gave up just one earned run and struck out a season-high seven in a season-long six innings against top ranked TCU (2/20)...moved to the role of Sunday starter after making three Friday night starts and earned his first win of the season vs LBSU as he allowed two runs on four hits in five innings of work (3/8)

Year	era	w-l	арр	gs	cg	sho	sv	ip	h	r	er	bb	so	2b	3b	hr	bf	bavg	wp	hbp	bk	sfa	sha
2013	4.05	2-1	11	1	0	0/1	0	20.0	18	10	9	8	17	1	0	0	89	.250	4	5	2	0	4
2014	2.68	4-5	16	15	0	0/0	1	84.0	59	32	25	39	79	9	2	1	355	.203	7	12	0	1	12
2015	3.10	4-2	14	14	1	0/0	0	72.2	55	29	25	33	62	9	2	3	303	.217	5	9	1	1	6
TOTAL	3.01	10-8	41	30	1	0/1	1	176.2	132	71	59	80	158	19	4	4	747	.214	16	26	3	2	22

Season Highs IP: 9.0 vs UCLA (5/10) K: 11, vs WSU (5/15)

Career Highs IP: 9.0 vs UCLA (5/10) K: 11, vs WSU (5/15/15)

#25 Ryan Lillard

2015: scored the eventual winning run as a pinch runner in the seventh inning of the team's 2-1 win vs No. 2 UCLA (5/10)...recorded first hit of game vs D-backs in Collegiate Baseball Series (3/3)...registered first career RBI with first career double vs CSUB (2/27)...made his first career start at first base vs Purdue (2/27)...scored his first career run, and the eventual game-winning run, in the eighth inning a win over TCU (2/21)...made his first career appearance as pinch hitter vs OK St (2/13).

Year	avg	gp-gs	ab	r	h	2b	3b	hr	rbi	tb	slg%	bb	hbp	so	gdp	ob%	sf	sh	sb-att	ро	a	е	fld%
2015	.241	25-5	29	10	7	1	0	0	3	8	.276	0	0	12	0	.241	0	0	0-0	15	0	2	.882
TOTAL	.241	25-5	29	10	7	1	0	0	3	8	.276	0	0	12	0	.241	0	0	0-0	15	0	2	.882

Season Highs Hits: 1, many Runs: 1. many RBI: 1, three times TB: 2, vs CSUB (2/27)

#46 Eli Lingos

2015: earned his first collegiate win as he threw a scoreless 11th and 12th inning vs. Utah (4/0) and allowed no hits with one strikeout..tossed a career-long four innings at UNLV (4/7)...pitched two perfect innings with two strikeouts at Oregon (3/22)...struck out a career-best four, including the side in the sixth, in two innings, tied for his career-long, against UNLV (3/11)...picked up his first career strikeout and went two innings in his ASU debut against Oklahoma State (2/15)...threw a perfect inning against Purdue and struck out one (2/27)...threw a scoreless 7th inning with one hit and one strikeout vs the Arizona Diamondbacks (3/3).

Year	era	w-l	арр	gs	cg	sho	sv	ip	h	r	er	bb	so	2b	3b	hr	bf	bavg	wp	hbp	bk	sfa	sha	Season Highs
2015	5.21	1-1	13	0	0	0/0	0	19.0	16	16	11	7	17	3	2	1	81	.229	1	2	1	1	1	IP: 4.0, at UNLV (4/7)
TOTAL	5.21	1-1	13	0	0	0/0	0	19.0	16	16	11	7	17	3	2	1	81	.229	1	2	1	1	1	K: 4, vs UNLV (3/11)

Five -Time NCAA Champions (1965, 1967, 1969, 1977, 1981) W 22 College World Series Appearances W 120 All-Americans V 14 National Players of the Year V 8 College Baseball Hall of Fame Members

21 Conference Championships

Join the conversation all season #PHXMuni

Twitter: @ASU Baseball | Facebook: Sun Devil Baseball | Instagram: ASU_Baseball | www.thesundevils.com



2015 Sun Devil Baseball • May 22-24 • at USC

PLAYER NOTES

#8 Seth Martinez

2015: took his first career loss vs No. 2 UCLA (5/8) as he was responsible for six runs, including four earned, on 10 hits in 5 2/3 inning...earned his second win of the season as he allowed three runs, including just one earned, and struck out six in five innings vs Tennessee Tech (4/24)...went a career-long eight innings in his first career Pac-12 start as he allowed no runs on four hits against Oregon State (3/13)...threw two shutout innings out of the bullpen against Oklahoma State (2/15) in his season debut...allowed three hits and no earned runs in six innings during his first start of the season against Oklahoma (2/18)...struck out a career-high nine and allowed just one run on four hits seven innings, tied for his career high, against CSUB (2/26)...moved into the Friday night starter role against Long Beach and struck out seven in five innings to pick up his first win of the season.

Year	era	W-I	app	gs	cg	sho	SV	ıр	h	r	er	bb	S0	2b	3b	hr	bt	bavg	wp	hbp	bk	sta	sha	
2014	4.32	5-0	12	7	0	0/1	0	50.0	50	28	24	16	34	13	1	3	212	.266	3	5	0	0	3	5
2015	3.79	2-1	14	13	0	0/0	0	71.1	72	41	30	23	54	8	2	9	308	.261	8	2	0	1	6	11
TOTAL	4.01	7-1	26	20	0	0/1	0	121.1	122	69	54	39	88	21	3	12	520	.263	11	7	0	1	9	K

Season Highs IP: 8.0, vs Oregon St (3/14) K: 9, vs CSUB (2/26)

Career Highs IP: 8.0, vs Oregon St (3/14) K: 9, vs CSUB (2/26)

#38 Eric Melbostad

2015: recorded just one out to earn his third save vs. Tennessee Tech (4/24)...tossed a season-long 3.1 innings and tied a career high with two strikeouts as he picked up the 10-out save vs. Arizona (4/12)...earned his first career save at Oregon (3/20) in a scoreless ninth inning...made his first appearance of the season, a three-inning outing vs New Mexico (3/18).

Year	era	w-i	арр	gs	cg	sho	sv	ip	h	r	er	bb	so	2b	3b	hr	bf	bavg	wp	hbp	bk	sfa	sha
2013	17.18	0-1	7	2	0	0/0	0	7.1	19	15	14	4	0	3	0	0	48	.487	1	4	2	1	0
2014	4.29	1-1	19	0	0	0/0	0	35.2	44	23	17	10	18	3	1	2	166	.306	3	6	1	2	4
2015	4.15	0-1	14	0	0	0/0	3	17.1	21	8	8	4	7	3	0	0	78	.309	2	3	0	1	2
TOTAL	5.82	1-3	40	2	0	0/0	3	60.1	84	46	39	18	25	9	1	2	292	.335	6	13	3	4	6

Season Highs IP: 3.1, vs Arizona (4/12) K: 2, twice

Career Highs IP: 4.0, twice, last at UCLA (3/28/14) K: 2, many

#21 Jake Peevyhouse

2015: recorded a hit in all three games at No. 13 Cal (5/1-3), including back-to-back games with two RBI. His two-run double in the series opener (5/1) help give the Devils the win...recorded a walk-off single in the bottom of the ninth and added a two-run home run against Arizona (4/11) en route to tying his career-best outing at the plate with a three-hit, three-RBI game...also tallied three hits and scored two runs vs. Arizona (4/12)...picked up two hits, including an RBI triple vs Stanford (3/28)...went 2-for-4 in the Devils' win over Oregon State (3/14)...knocked a triple in his first at-bat and scored a season-high two runs vs UNLV (3/11)...went 2-for-4 with a triple vs Long Beach (3/8)...drove in the eventual game-winning run on a sacrifice fly in the 8th inning vs TCU (2/21)...notched a pair of RBI vs OK St (2/15)...hit a sacrifice fly vs OK St (2/14) for his first RBI of the season.

Year	avg	gp-gs	ab	r	h	2b	3b	hr	rbi	tb	slg%	bb	hbp	so	gdp	ob%	sf	sh	sb-att	ро	а	е	fld%
2012	.095	14-4	21	1	2	1	0	0	4	3	.143	1	0	4	1	.130	1	0	0-0	7	1	0	1.000
2013	.251	55-55	187	37	47	12	5	2	26	75	.401	23	8	30	4	.358	0	2	3-3	79	6	3	.966
2014	.290	49-45	169	34	49	14	0	0	22	63	.373	24	8	28	3	.399	2	2	4-5	97	2	2	.980
2015	.277	51-44	155	22	43	6	3	1	19	58	.374	27	2	31	3	.385	3	1	2-7	73	5	2	.975
TOTAL	.265	169-148	532	94	141	33	8	3	71	199	.374	75	18	93	11	.371	6	5	9-15	256	14	7	.975

Season Highs Hits: 3, twice Runs: 2, many RBI: 3, vs Arizona (4/11) TB: 6, vs Arizona (4/11)

Career Highs Hits: 3, many RBI: 4, at Texas Tech (3/19/13) Runs 3, vs Arizona (3/26/14)

#29 Grant Schneider

2015: threw a scoreless innings vs. Tennessee Tech (4/26)...made his ASU debut against Purdue and allowed no hits and struck out two in one inning (2/27)...threw a scoreless eighth inning and allowed one hit vs the Arizona Diamondbacks (3/3).

Year	era	w-l	арр	gs	cg	sho	sv	ip	h	r	er	bb	so	2b	3b	hr	bf	bavg	wp	hbp	bk	sfa	sha	Season Highs
2015	12.00	0-0	3	0	0	0/0	0	3.0	2	4	4	4	3	0	0	2	15	.200	0	1	0	0	0	IP: 1.0, twice
TOTAL	12.00	0-0	3	0	0	0/0	0	3.0	2	4	4	4	3	0	0	2	15	.200	0	1	0	0	0	K: 2, vs Purdue (2/27)

#6 Brian Serven

2015: had a career high six RBI off three hits, including a three-run double as part of ASU's 11-run fifth inning vs. Tennessee Tech (4/26)...made three game-changing plays in three consecutive innings to help ASU to win at Arizona (4/22): he held on at the plate to tag the lead runner out at home and end the fifth inning, began a four-run rally with a leadoff single in the sixth and drove in the game-winning run with a double in the seventh....hit his team-leading fifth home run of the season at Washington (4/19)...reached base four times, including two singles, a RBI double and a walk vs. Arizona (4/12). tallied two home runs and set a career high in four different categories with five hits, five RBI, four runs scored and 11 total bases vs Stanford (3/29)...delivered a walk-off single in the ninth inning to beat Oregon State (3/14) and cap a two-out, two-RBI game...made his first career start at DH and went 2-for-3 with two RBI, two runs and a solo home vs Long Beach (3/8)... went 3-for-3 vs Gonzaga (2/28)...went 3-for-4 with a pair of RBI, including his first RBI of the season, vs Oklahoma (2/18)...caught two runners stealing vs Ok St (2/13).

Year	avg	gp-gs	ab	r	h	2b	3b	hr	rbi	tb	slg%	bb	hbp	so	gdp	ob%	sf	sh	sb-att	ро	a	е	fld%
2014	.249	50-45	169	27	42	9	0	3	27	60	.355	20	10	40	4	.360	1	3	1-2	333	38	2	.995
2015	.301	51-48	183	25	55	11	0	5	33	81	.443	10	6	28	0	.357	0	4	3-3	320	51	5	.987
TOTAL	.276	101-93	352	52	97	20	0	8	60	141	.401	30	16	68	4	.358	1	7	4-5	653	89	7	.991

Season Highs Hits: 5, vs Štanford (3/29) Runs: 4, vs Stanford (3/29)

RBI: 6, vs Tenn Tech (4/26) TB: 11, vs Stanford (3/29)

Career Highs

Hits: 5, vs Štanford (3/29/15) RBI: 6, vs Tenn Tech (4/26/15) Runs: 4, vs Stanford (3/29/15)

#18 Johnny Sewald

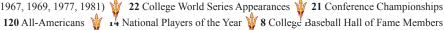
2015: finished the three-game series with No. 2 UCLA (5/8-10) with a .500 batting average (7-for-14), seven hits, two runs and three RBI. He had a career-high five hits on Saturday in a 17thinning loss, the longest game (based on time played) in school history. He drove in both of ASU's runs in the team's 2-1 win on Sunday, finished the series at No. 13 Cal (5/1-5/3) with six hits, including three on 5/2 to tie his season high. He reached base five times via two hits, two walks and a HBP in the series finale to extend his reached base streak to a team-high 26 games...recorded a double in the series finale vs Tennessee Tech (4/26) to extend his reached base streak to a team-high 23 consecutive games...hit a three-run home run at Washington (4/17), the first of his career, to notch a career-high three RBI...made a home-run saving catch at the center-field wall...finished the three-game road series with eight hits and two runs, including three hits and the game-tying RBI single with two outs in the ninth inning (4/4), and a three-hit, two-run performance (4/3)...stole a pair of bases vs NMSU (3/31)...went 2-for-4 with two runs scored vs Stanford (3/29)..tied a career-high with two RBI vs Long Beach (3/8)...went 2-for-3 with two runs scored vs LBSU (3/7)...scored two runs in three straight games (2/28-3/7)...secured three hits and a RBI vs Oklahoma (2/18)... went 3-for-4, including the first hit in the modern Phoenix Muni era, and scored the tying run vs Ok St (2/13).

Year	avg	gp-gs	ab	r	h	2b	3b	hr	rbi	tb	slg%	bb	hbp	so	gdp	ob%	sf	sh	sb-att	ро	a	е	fld%
2013	.239	27-9	46	3	11	3	0	0	4	14	.304	3	0	11	0	.286	0	6	1-2	21	0	0	1.000
2014	.305	54-52	203	44	62	7	1	0	19	71	.350	30	15	36	1	.428	2	5	16-18	138	0	1	.993
2015	.328	51-51	195	43	64	7	2	1	21	78	.400	30	11	27	2	.441	2	4	20-26	119	1	0	1.000
TOTAL	.309	132-112	444	90	137	17	3	1	44	163	.367	63	26	74	3	.421	4	15	37-46	278	1	1	.996

Season Highs Hits: 5, vs UCLA (5/9) Runs: 2, many RBI: 3, at UW (4/17) TB: 6, vs UCLA (5/9)

Career Highs Hits: 5, vs UCLA (5/9) RBI: 3, at UW (4/17) Runs: 3, twice, last vs Utah (5/18/14)

Five -Time NCAA Champions (1965, 1967, 1969, 1977, 1981)



21 Conference Championships

Join the conversation all season #PHXMuni

Twitter: @ASU Baseball | Facebook: Sun Devil Baseball | Instagram: ASU_Baseball | www.thesundevils.com

2015 Sun Devil Baseball • May 22-24 • at USC

PLAYER NOTES



#16 Andrew Shaps

2015: set career highs in innings pitched (1.1) and strikeouts (4) in a relief appearance vs NMSU (3/31)...flied out in his first career at-bat in the eighth inning vs UNLV (3/11)...struck out the side in his ASU debut against Purdue (2/27)...threw a scoreless third inning with one strikeout vs the Arizona Diamondbacks (3/3).

Year	avg	gp-gs	ab	r	h	2b	3b	hr	rbi	tb	slg%	bb	hbp	so	gdp	ob%	sf	sh	sb-att	t	ро	a	е	fld%
2015	.000	24-0	6	1	0	0	0	0	1	0	.000	0	0	3	0	.000	1	0	0-0		3	0	1	.750
TOTAL	.000	24-0	6	1	0	0	0	0	1	0	.000	0	0	3	0	.000	1	0	0-0		3	0	1	.750
Year	era	w-l	арр	gs	cg	sho	sv	ip	h		r ei	- bt	so.	2b	3b	hr		bf	bavg	wp	hbp	bk	sfa	sha
<u>Year</u> 2015	era 3.86		арр 7	gs 0	cg 0	sho 0/0	sv	ip 4.2			r er	bt	so 11	<u>2b</u>	3b	hr 0		bf	bavg .063	wp 3	hbp 2	bk	sfa 1	sha 0

Season Highs IP: 1.1, vs NMSU (3/31) K: 4, vs NMSU (3/31)

#4 Andrew Snow

2015: tied his career-high with three hits, including the game-winning single in the 11th inning, to win a series over Washington State (5/16)...tallied a career-high three hits and scored a run at Cal (5/2)...went 2-for-4 with a RBI and tied his career-high with two runs scored vs. Tennessee Tech (4/26)...recorded a .400 batting average, a .700 slugging percentage and a .455 on-base percentage in the series at Washington (4/17-19), as he tallied four hits, including a double and his first career triple, and added three RBI and two runs scored. He drove in the go-ahead run with a two-out single in the 7th inning (4/18)...put together a 13-game hitting streak (March 21-April 13)...tallied a pair of two-hit games, both career highs, against Arizona (4/11, 4/12), including a 2-for-4 game with a run scored on 4/12...hit his first collegiate home run to break a tie in the 12th inning and added a career-best three RBI and two runs scored vs Utah (4/2)...picked up two RBI against Stanford (3/29), including his first career double...his first career run scored was the game-winning run in the eighth inning at Oregon (3/21)...delivered a bases-loaded, two-run single in the eighth inning to give ASU a three run lead heading into the final frame against Oregon State (3/15) in his second career start..knocked in a pair of RBI, the first of his career, and made his first career start at second base vs Purdue (2/27)...took over at second base in the eighth inning, and turned a double play and hit his first career single vs TCU (2/22)...made his first

Year	avg	gp-gs	ab	r	h	2b	3b	hr	rbi	tb	slg%	bb	hbp	so	gdp	ob%	sf	sh	sb-att	ро	а	е	fld%
2015	.321	38-30	109	17	35	5	1	1	19	45	.413	7	5	17	3	.382	2	6	1-4	53	87	8	.946
TOTAL	.321	38-30	109	17	35	5	- 1	1	19	45	.413	7	5	17	3	.382	2	6	1-4	53	87	8	.946

Season Highs Hits: 3, twice Runs: 2, twice RBI: 3, at Utah (4/2) TB: 4, twice

#37 Colby Woodmansee

2015: drove in the first two runs of the game in the first and third innings in the team's 17th-inning loss to No. 2 UCLA, the longest game (based on time played) in school history, and had 11 assists at shortstop (5/9)...notched six hits vs Tennessee Tech (4/24-26), including three hits and three RBI (4/24), and two hits, a RBI and scored a team-high three runs scored (4/26)...finished the series at Washington (4/17-19) with five hits, including three doubles and a home run, and set a career high with three walks in the series finale (4/19)...tied his career-highs in hits, runs and RBI vs Arizona (4/12) as he tallied four RBI, three hits and three runs scored...hit his third home run of the year, a two-run homer in the first inning, vs NMSU (3/31)...registered his fifth multi-RBI game with a sac fly and a RBI double vs Stanford (3/28)...went 2-for-4 and drove in the go-ahead run in the eighth inning to give ASU the series win at Oregon (3/21)...his two-out, two-run single in the seventh inning tied the game against Oregon State (3/15) and led to an eventual series-clinching win...reached base in the Devils' first 14 games of the season and secured a hit in 13 of the first 14...had two hits in four straight games (2/27-3/7)...went 2-for-4 with two runs scored, a RBI, and a double and a triple vs Long Beach (3/6)...scored a career-high three runs vs Purdue (2/27)...his two-out, two-ou run double, scored the go-ahead run and secured a career-high three hits vs Oklahoma (2/18)...hit a solo home run and scored two runs vs OK St (2/15)...hit a walk-off home run to LF in the bottom of the 10th inning vs OK St (2/13) and finished with two hits, two RBI and two runs scored.

Year	21/0	gp-gs	ah		h	2h	3h	hr	rhi	th	elo%	hh k	hn		ndn	oh%	of	eh	eh-att	no				fl.dc	Season riigns	Career riigiis
2014																								_	Hits: 3, three times	Hits: 3, many
2014	.200	28-24	85	10	17	4	U	2	11	2/	.318	ь	2	22	2	.255	5	1	1-2	39	59	9	١.	.91	D 2 d d	
2015	.315	48-48	197	30	62	15	1	4	38	91	.462	15	0	33	1	.355	5	0	1-3	65	143	8	١.	.96	Runs: 3, three times	Runs: 3, many
TOTAL	.280	76-72	282	40	79	19	1	6	49	118	.418	21	2	55	3	.324	10	1	2-5	104	202	17	٠.	.94	RBI: 4, vs Arizona (4/12)	RBI: 4, vs Arizona (4/12)
																									TB: 6. twice	

#14 RJ Ybarra

TOTAL

2015: registered four hits in seven at-bats vs Tennesee Tech (4/25-26), including a pinch-hit two-run homer (4/25) and two doubles (4/26)...recorded a two-run homer, his fourth home run, of the year, vs Stanford (3/29)...went 2-for-2 with a season-high two doubles, and drew three walks vs Stanford (3/27)...secured two hits in four straight games (2/27-3/7)...went a career best 4-for-4 at the plate with a pair of RBI and four runs scored vs Purdue (2/27)...fell a triple short of the cycle in back-to-back games vs TCU (2/21-22), including a three-home run in a win on 2/21...hit a solo home run, his first of the season, vs OK St (2/15)...hit go-ahead sacrifice fly vs OK St (2/14).

Year	avg	gp-gs	ab	r	h	2b	3b	hr	rbi	tb	slg%	bb	hbp	so	gdp	ob%	sf	sh	sb-att	ро	а	е	fld%	Season H
2013	.313	37-26	112	20	35	7	0	5	22	57	.509	5	5	28	2	.369	0	0	0-0	30	4	3	.919	Hits: 4, vs
2014	.273	55-50	198	20	54	10	1	4	47	78	.394	19	5	45	8	.342	6	0	1-1	57	8	3	.956	Runs: 4, v
2015	.291	45-37	127	23	37	12	0	5	22	64	.504	22	- 1	27	6	.392	3	0	1-3	28	3	2	.939	Kuiis: 4, V

288 137-113 437 63 126 29 1 14 91 199 455

rdue (2/27) urdue (2/27)

RBI: 3, vs TCU (2/21)

TB: 7, twice

Hits: 4, vs Purdue (2/27) Runs: 4, twice, last vs Purdue (2/27) RBI: 5, twice, last vs USC (4/5/14)

Five -Time NCAA Champions (1965, 1967, 1969, 1977, 1981) W 22 College World Series Appearances W